PACIFIC FINANCIAL TECHNICAL ASSISTANCE CENTRE QUARTERLY REPORT



November 2017

PFTAC, Reserve Bank of Fiji T7, Pratt St., Suva, Fiji
Web site: www.pftac.org E-mail: apdpftac1@imf.org Phone: (679) 3304866 Fax: (679) 3304045

I. Introduction¹

This report covers PFTAC activities and developments for the second quarter of the 2018 Fiscal Year (FY18/Q2) for the period August 1 to October 31, 2017. Analysis and review of program delivery and budget execution covers the first half of FY18 with projections through the remainder of the year. Workplans have additionally been reviewed and adjusted at the mid-point, with a TA delivery outtum measured in days approximately 47 percent of the adjusted workplan. The updated workplans are provided as an Annex

	In this Issue	
ī	Introduction	1
II	PFTAC developments	2
Ш	Report on Program Activities and Achievements	9
IV	Planned Activities in FY18/Q3; Outturn Of FY18/Q2 Activities and Meetings/ Seminars; and Transmitted TA Reports	19
	Annexes: FY18 Workplans: Mid-Year Update	28

to this report and show clearly the original plans along with any additions, deletions, and changes as well as execution at mid-year. They are presented program-by-program and additionally country-by-country. Execution of the budget for categories closely managed from Fiji is slightly lower overall, with reasonable expectations of a high year-end outturn for the seminar/workshop and resident advisor travel budgets, but mixed results for the short-term expert (STX) budget where the PFM and Macro programs anticipate an underspend.

The second quarter was particularly busy, with seven of the 15 planned FY18 workshops delivered, as well as 40 percent more mission days than Q1. Like the last quarter, the period was categorized by workforce stability with all seven advisors busy delivering their programs. Four PFTAC staff visited IMF Headquarters during October partly overlapping with the IMF Annual meetings. The coordinator and two senior administrative staff joined a retreat of directors, coordinators, and staff from the 15 IMF Regional Technical Assistance and Training Centers located across the globe. This annual event held for four years is an excellent peer-learning opportunity. An overlapping visit by the PFTAC Macroeconomic Programming advisor enabled her to meet and consult with mission chiefs and country teams from the Asia Pacific Department as well as key staff in TA Departments and the Institute of Capacity Development to discuss plans for her program. Unlike the other advisors who regularly join retreats of fellow resident advisors organized by their backstopping departments, this visit was organized given that there are only a handful of IMF Macro advisors that do not benefit from similar events.

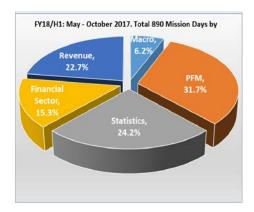
The 2018 PFTAC Steering Committee (SC) meeting will be held in Tonga on Tuesday/Wednesday March 27/28. Details about the venue and logistics will be circulated early in the New Year followed later in January by an agenda and thematic topics for the second day. The PFTAC meeting will likely be preceded on Monday March 26 by an event in Tonga for Pacific financial sector regulators on developments arising from separate round-table meetings in early February in Australia and New Zealand with commercial financial sector players (banks and money transfer organizations) impacted by Correspondent Bank Relationship (CBR) challenges faced by the region. These events are being organized by the IMF's Asia Pacific Department in collaboration and financing from Australia, New Zealand, and the Asian Development Bank. Finally, 2018 marks a major milestone for

¹ PFTAC is generously funded by Australia, Korea, New Zealand, and the Asian Development Bank (ADB) with expectations of support from the European Union. From the start of Phase V in November 2016, member countries have also agreed to financially contribute to PFTAC costs. The IMF covers the salaries for the coordinator and local staff, as well as various administrative costs.

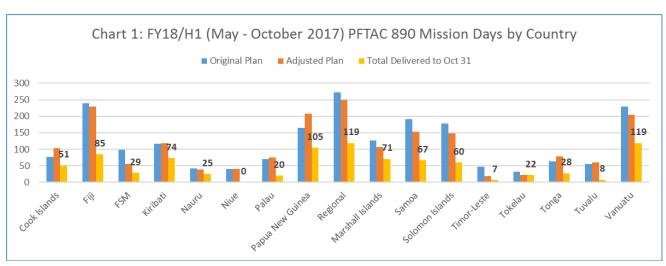
PFTAC where the IMF's Regional Technical Assistance Center (RTAC) concept began in 1993. More details will be announced for a major 25th anniversary event that is planned for late in 2018 to celebrate this achievement.

II. PFTAC Developments

Activity - by program



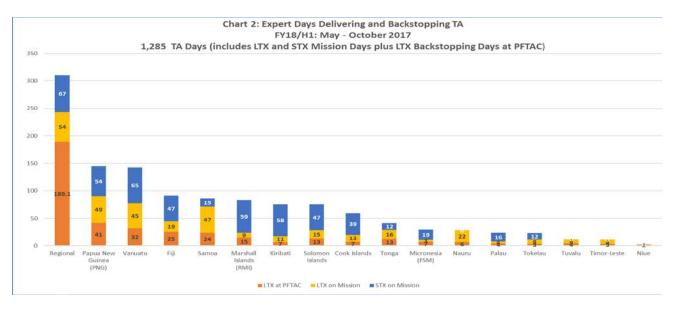
There were 890 days of Technical Assistance (TA) delivered over 66² distinct missions during the first half of FY18 (May – October 2017), up from 370 mission days over 30 missions at the end of the first quarter with missions now delivered to 15 of the 16 PFTAC member countries up from 10 at the end of Q1. The PFM program was the most active, and with the Revenue program, fiscal TA accounted for more than half of PFTAC's efforts, followed by the Statistics program comprising the Real Sector Statistics (RSS) and Government Finance Statistics (GFS) sub-programs; then Financial Sector Supervision (FSS); and Macroeconomic Programming. Chart 1 below provides a breakout of the program delivery by country.



Each of the seven resident advisors spends about half of their time directly delivering TA while on mission to member countries as well as through regional and sub-regional workshops. The balance of the advisors' time spent at the PFTAC office in Fiji is devoted to preparing for their next mission or workshop, or finalizing reports or products from their most recent mission, as well as importantly backstopping the short-term experts hired to leverage and extend their delivery capacity. A system has recently been instituted to appropriately apportion the resident advisors' time spent at PFTAC to the country benefiting from that work. In the first half of FY18 this accounted for 395 days, bringing the total PFTAC effort for the period to 1,285 days that is shown in Chart 2, disaggregated by country and delivery modality; namely resident advisor (LTX) time on mission and at PFTAC plus short-term expert (STX) time spent on mission. This is an important enhancement as TA delivered remotely from PFTAC to member countries was not previously being properly reflected, particularly if a mission to the country was not provided.

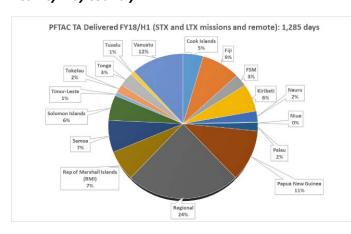
Page | 2

² Counting as a single mission any with more than one expert all working on the same issues and Terms of Reference



Workshop delivery was intense during the second quarter, comprising three revenue events (VAT Fraud in Fiji, and the annual PITAA Meeting and Senior Revenue Leaders workshop both in Samoa); the annual meeting in the Cook Islands of the Association of Financial Supervisors of Pacific Countries (AFSPC) under the FSS program; a GFS workshop in Fiji; a PFM budget execution event in Fiji; and finally, a joint event in Fiji of the RSS and Macro programs for producers and users of GDP data. With two events in Q1 (a sub-regional FSS workshop in Guam and a Tax Audit workshop in Fiji), a total of nine workshops have been delivered by mid-FY18 with 218 participants (of which 45 percent were female), accounting for 968 days of training with events ranging from 3 to 5 days' duration. With only six additional events planned through the remainder of FY18, this amounts to 60 percent of the 15 events for the year, with around 57 percent of the combined workshop budgets from the various programs now spent (see Chart 3)

Activity - by country



Around 24 percent of resources were devoted to regional activities or tasks, particularly workshops. All 16 member countries have benefited from PFTAC TA during the period, either a mission and/or support and preparations provided remotely. More than half (52 percent) of TA days delivered went to just six countries: (1) Vanuatu – 11.7 percent; (2) Papua New Guinea – 11.4 percent; (3) Fiji – 8.6 percent; (4) Samoa – 7.1 percent; (5) Marshall Islands – 6.7 percent; and (6) Kiribati – 6.3 percent. The other ten PFTAC member countries accounted for the balance of around 24 percent of resources.

Mid-Year Workplan Update

The original workplan envisaged delivery of 2,046 days of TA – this excludes the time spent by the advisors at PFTAC that is now being captured. Each program workplan has been carefully reviewed to reflect actual delivery

against expectations and to recalibrate plans for the remaining six months of FY18. Updated workplans for each program are provided as Annexes to this report and at www.pftac.org, which are then additionally presented by country for ease of reference. Details of the original plan are preserved within the new plans, so changes, additions, and deletions are clear, as well as details of delivery up until October 31, 2017.

The revised workplan will result in the same number of missions and activities originally planned but using 1,911 TA days of LTX and STX time, a decline of 7 percent over the original plan. The number of STX days will drop by 13 percent (from 1,332 to 1,164 days), while 5 percent more LTX days will be delivered than the original plan (up from 714 to 747 days). Overall, the number of missions or activities like workshops delivered will be stable at 149 versus 150 originally expected, but using fewer TA days to achieve. The size of the PFM program remains unchanged, while all other programs will use fewer expert days with slightly fewer missions other than for the revenue and RSS programs:

- **PFM**: 42 instead of 38 missions/events, but using 561 instead of 562 days;
- FSS: 19 instead of 21 missions/events, using 308 instead of 349 days;
- *Macro*: 18 instead of 20 missions/events, using 144 instead of 173 days;
- Revenue: 36 instead of 34 missions/events, but using 441 instead of 473 days;
- **RSS:** unchanged at 22 missions/events, using 290 instead of 306 days;
- GFS: 12 instead of 15 missions/events, using 167 instead of 183 days.

Adjustments to the plan have arisen for a variety of reasons. First, a few unforeseen activities could be accommodated, some activities have been calibrated in terms of duration or resource needs, some activities have been deferred, and a few canceled when original expectations have not materialized, in terms of readiness of the authorities to proceed, or priorities have shifted. In a few cases, changes have been necessitated because of budget constraints, or challenges in securing the right expert resources at the right time. The program changes can be seen in the detailed revised workplans and are summarized as follows:

- Financial Sector Supervision (FSS): a mission to PNG added given program traction and missions to Timor-Leste and Micronesia postponed to FY19 given operational constraints;
- Macroeconomic Programming: a mission to Samoa dropped and a mission to Palau added given possible tax reforms. Increases to mission resources to PNG and Vanuatu, and slight reduction for Fiji. Almost all the program delivery has been by the LTX with significant underutilization of the STX budget;
- Public Financial Management (PFM): a mission to the Solomon Islands is postponed to FY19 while another is expanded, the topic of a mission for Fiji has changed from budget processes to a Medium-Term Expenditure Framework (MTEF), plus provision added for a Public Investment Management Assessment (PIMA) mission to Kiribati and a short mission to the Marshall Islands. While the final PFM outturn is expected to be close to the original plan in workload, the STX budget will be significantly (at least 30 percent) underspent, suggesting plans were based on excessively high cost estimates.
- Real Sector Statistics (RSS): a mission to Timor-Leste has been cancelled and a mission to the Cook Islands added to assist with formulation of GNI data;

- Government Finance Statistics (GFS): the coverage and workplan remains unchanged, but due to budget constraints, missions to Palau, Micronesia, and the Marshall Islands have been substituted with remote support by the advisor from Fiji;
- Revenue Administration: the focus of a mission to PNG was changed and participation in the Medium-Term Revenue Strategy (MTRS) was added, and through rationalizing but not dropping planned activities, missions to Tonga and Fiji were added.

Financial Report

The PFTAC budget for FY18 is approximately US\$6.6 million excluding the 7 percent trust fund fee and the IMF in-kind contribution. A range of budget items are managed by IMF headquarters including most significantly the salaries and overheads of the resident advisors that in FY18 are budgeted for US\$ 2.8 million, as well as more moderate charges for project management and backstopping, as well as limited TA delivered by headquarters. Four categories of expenditure are closely managed and monitored locally and account for US\$ 3.64 million These include: (1) all short-term expert (STX) costs, including salary (which are set by IMF Headquarters), travel and per diems – US\$ 1.98 million; (2) regional or sub-regional workshops/seminars – US\$ 1.1 million; (3) travel by the resident advisors – US\$387,000; and (4) local administrative costs, particularly relating to the annual Steering Committee – US\$ 167,000.

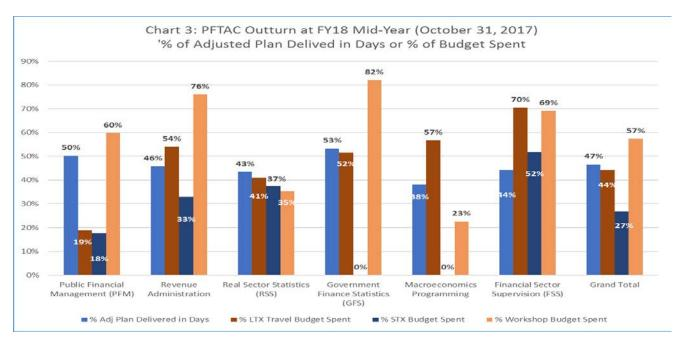
Mid-Year Outturn against the Work Plan and Budget

PFTAC's mid-year outturn against the adjusted workplan is 47 percent measured in TA days. This amounts to 890 LTX and STX mission days delivered against the adjusted plan of 1,911 days, but excludes the LTX days at PFTAC that are now being captured. The GFS program had a mid-year outturn of 53 percent against the revised plan, and the PFM program 50 percent, whereas all other programs are under 50 percent but are expected to be slightly busier in the second half of FY18 to fully deliver the balance of their revised workplans; Macroeconomic Programming at 38 percent, Financial Sector Supervision at 44 percent, Revenue Administration at 46 percent, and Real Sector Statistics at 43 percent.

The mid-year budget outturn is around 39 percent for categories under close local control.³ The final workshop outturn is expected to be high with six of 15 events yet to be delivered with 43 percent of the budget remaining. Advisor (LTX) travel is similarly expected to have a high outturn, particularly given a slight increase in LTX days planned for the remainder of the year to partly offset the reduction in STX days. STX budget utilization will be mixed, with the Financial Sector program heading for full if not over utilization and possibly needing a reallocation; the two Statistics programs expect high outturns despite low mid-year utilization given their relatively small budgets that will be drawn down through missions in the second half. The Revenue program STX utilization will also increase but may result in an underspend, and the Macro and PFM programs are expected to have significantly underspent STX budgets, but with little or marginal impact on program delivery. Given a remaining funding gap for Phase V, underspent FY18 budgets will carry forward and provide some contingency while fund raising continues.

Page | 5

³ Overall \$1.335m of \$3.475m (39 percent), comprising STX \$0.533m of \$1.986m (27 percent); Workshop \$0.631m of \$1.101m (57 percent); and LTX Travel \$0.171m of \$0.387 (44 percent).



No additional member contributions were received during the quarter (although several were promised), but signed Letters of Understanding were received from the governments of Niue and the Federated States of Micronesia that paves the way for their first contributions to be made. Letters of Understanding remain pending for just six of the 16 PFTAC member countries (Tuvalu, Solomon Islands, Papua New Guinea, Marshall Islands, Palau, and Timor-Leste), of which several are believed to be close to submission, and promises of contributions are awaited from several other countries that previously signed. All countries are urged to finalize their Letters of Understanding and fulfill their financial commitments with timely payment of contributions.

Donor fundraising similarly remains unchanged. As noted last quarter, a € 6 million contribution from the European Union (EU) under a regional PFM initiative is expected to be in place in early 2018. Upon receipt of the EU contribution there will be five contributing and active donors. However, and contingent on receipt of all member contributions there is still a serious funding gap remaining of almost US\$ 5 million from a baseline budget or US\$ 9 million from an aspirational budget. With one year of the 66-month phase now over, efforts to close this gap must accelerate, with options explored from the existing donors as well as possible new donors. Moderately mitigating the budget gap is a modest underspend from FY17 for the first six months of Phase V, an emerging underspend for FY18 noted about, as well as the finalization of the unspent Phase IV funds that were US\$ 535,718, of which approval is awaited to roll-over of the pro-rated share from Australia, the European Union, and New Zealand. Nevertheless, a substantial gap remains to be filled to avoid a scaling-down of PFTAC resources and activities in the foreseeable future.

Fund raising for a proposed scaling-up of the revenue program is being launched. Notwithstanding the Phase V funding gaps for the overall PFTAC program, a separate need and interest has been expressed by both member countries and current donors to do more to assist member countries with Domestic Revenue Mobilization (DRM) given commitments made under the 2015 Addis Tax Initiative as well as in preparation and response to possible trade tax revenue losses with the introduction of the PACER Plus trade agreement. Given PFTAC has a

Page | 6

⁴ The baseline budget of US\$ 35.4 million if reached would entail a scaling back of the PFM and possibly Statistics programs by one or two resident advisors in years 4 and 5. Conversely, if the aspirational budget of US\$ 39.7 million is reached it would allow for full PFTAC operations to remain in place throughout PhaseV.

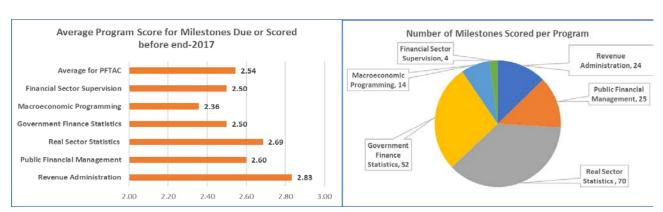
reputation as being particularly effective and engaged in revenue administration, policy, and legislative reforms in the Pacific, a proposal to scale-up the PFTAC revenue program from May 2018 is being discussed with donors.

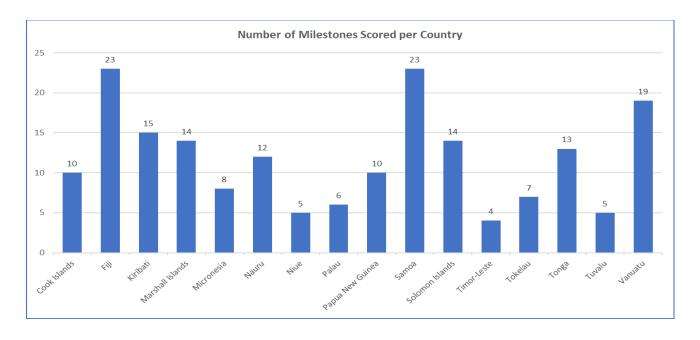
Managing for Results

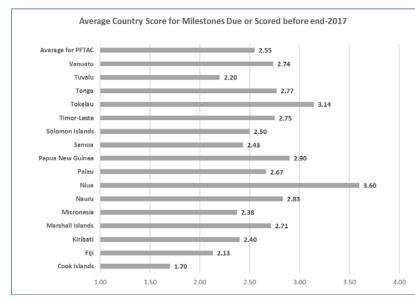
Following the IMF's general lead, PFTAC is stepping-up its Results Based Management (RBM) efforts. This is not a new concept, but one that is being standardized for all IMF Capacity Development (CD) regardless of funding source and nature, and is being facilitated by CD Portal (CD-PORT), a new Information Technology system. As noted in the last quarterly report, the advisors have developed an initial 82 Logical Frameworks (LogFrames) for their respective programs.

Separate LogFrames are created for each country where a PFTAC program is actively working towards a specific objective, for example a Revenue Administration LogFrame was created for Fiji with the objective of Strengthening Core Tax Administration Functions, under which PFTAC assistance is working towards two Outcomes, namely: (1) More Taxpayers Meet their Filing Obligations; and (2) Taxpayer Service initiatives have strengthened Voluntary Compliance. The IMF has developed a standardized catalogue of Objectives and Outcomes for each area of TA delivery like Revenue Administration that the LogFrames are constructed from. Achievement of the outcomes over the longer term are the accomplishment of the authorities that the TA from PFTAC has contributed towards and perhaps other TA or inputs from other sources. In the short to medium-term (up to three years ahead), the advisors identify milestones towards the achievement of each Outcome, with at least one per year, but usually not more than a few. In the Fiji revenue example, two medium-term milestones have been identified for the first outcome and three for the second.

RBM Logframe Milestones have been assessed and scored for the PFTAC programs for the first time. Of the 82 LogFrames created earlier in 2017 identifying 157 Outcomes, a total of 356 Milestones were defined. Of these, the status of 188 milestones with expected completion dates before the end of 2017 have been assessed through projections to the end of 2017 and scored on a simple scale where 1=No Progress/Not Started; 2=Partially Achieved; 3=Largely Achieved; and 4=Fully Achieved. Given the Statistics program LogFrames were developed first, they account for the vast majority of the assessed milestones, with fewer defined and assessed milestones for the other programs as noted in the chart below. The number of assessed milestones per country also varies considerably, with significantly more in Fiji, Samoa, and Vanuatu that is roughly correlated with the proportion of PFTAC assistance provided.







Important caveats apply to the average milestone scores calculated for each program, country, and PFTAC overall. While the RBM methodology the IMF has introduced is robust and well proven, its application and the tools for its management are very new to the IMF, and particularly PFTAC, with an uneven adoption so far across programs while familiarity grows. Milestones have been developed on a best estimate basis and will be refined over time, particularly greater consultation and through engagement with the authorities to ensure understanding and ownership of

the agreed outcomes being pursued that are ultimately in the authorities' control to achieve. Other challenges can be anticipated, particularly as work programs expand and new LogFrames are created or existing ones evolve. A weighting methodology is included in CD-PORT given that not all TA engagements are equal in terms of resources deployed or criticality of the reforms pursued. However, outcome and milestone weights have been ignored in this first, and tentative analysis of progress. The new approach introduces considerable rigor and robustness to better managing for results with enormous potential, so all stakeholders are requested to be actively engaged and contribute to getting the most out of these investments and efforts. More detailed explanations and discussions will be included in the 2018 Steering Committee meeting agenda.

III. **Report on Program Activities and Achievements**

Public Financial Management

PFTAC's TA on PFM issues continues to cover a broad spectrum of issues.

Fiji: Several previous TA missions to the Ministry of Economy have contributed to the government's consolidated financial statements coming into full compliance with international public sector accounting standards (IPSAS) - Cash basis. PFTAC assistance during the quarter focused on developing the capacity of accountants in line ministries to improve financial reporting.

A seminar on financial reporting in aid of management decision-making was conducted in August followed by a training workshop in October for the roll-out of IPSAS at ministry level. Further support is planned for the next quarter to draft new guidelines on line ministry financial reporting, as well as follow-up TA to develop the internal audit risk-assessment framework.

Kiribati: Working with climate change financing readiness experts from the Pacific Island Forum Secretariat (PIFS), PFTAC assisted the Department of Finance and Economic Management to undertake a PEFA selfassessment (July). Kiribati officials presented a summary of their findings to their peers within government outlining action steps to improve PFM processes over the next twelve months. PFTAC will work with the authorities on a PFM roadmap to guide the direction over the medium term.

Papua New Guinea (PNG): PFTAC provided training to Department of Finance internal auditors on riskbased and systems auditing in October, and provided advice on improving current processes and reports in line with international standards. Further PFTAC help has been requested to improve financial accounting and reporting with a TA mission planned in FY2018/Q3.

Samoa: Has made good progress in improving consolidated government financial statements that are consistent with IPSAS-cash standards following a 2016 PFTAC mission. Follow-up training for the Ministry of Finance and Treasury officials on financial reporting was provided in September to prepare for the accounting and reporting of assets and liabilities. A follow-up mission to improve cash forecasting is scheduled for FY2018/Q3. Recent PFTAC assistance to the Ministry of Public Enterprises focused on risk assessment of Public Bodies.

Solomon Islands: Building on previous work to strengthen cash management (December 2016), recent off-site assistance and advice was provided to the Treasury on cash forecasting, as well as financial reporting, and further TA will be delivered in FY2018/Q3. The PFTAC PFM advisor accompanied the Article IV mission (Sept 2017) to get an updated understanding of the authorities' PFM needs and priorities that has led to minor changes to the workplan for remainder of FY18.

Timor Leste: In October 2017, the PFTAC PFM advisor accompanied the Article IV mission to acquire an updated understanding of PFM priorities and needs of the Timor Leste authorities.

Tokelau: PFTAC assisted Tokelauan Department of Finance officials (September) to complete their first PEFA self-assessment. To encourage peer (south-south) learning across the region, an official from the Samoan Ministry of Finance joined the PFTAC mission. This will provide Samoa with a practical understanding of the new PEFA framework and assist its plans for an assessment in FY2019.

Tokelauan officials finalized the self-assessment and presented their findings to fellow government officials, outlining a series of steps that could be undertaken in the next twelve months to improve overall PFM. PFTAC will work with the Tokelauan authorities on a PFM roadmap to guide improvements and direction over the medium term.

Tonga: Has improved financial reporting consistent with IPSAS-cash standards following a PFTAC mission in January 2016. TA in August was followed by training of Ministry of Finance and National Planning accountants on how to improve the 2016-17 financial statements. A follow-up TA mission is also planned to assist in improving the Chart of Accounts.

Vanuatu: Accounting and reporting TA started with a July PFTAC mission providing recommendations on how to improve the timeliness and quality of the consolidated financial reports being prepared by the Department of Finance and Treasury. This TA will continue into the next quarter focusing on the development of improved accounting policies and a procedures manual. Additional TA is planned to improve risk-based internal audit in the next quarter.

Regional Activities

A Workshop on Strengthening Budget Execution Internal Controls (28 Aug – 1 September) held in Nadi, Fiji, trained 15 financial controllers from Treasury offices of seven PICs (Fiji, Kiribati, Marshall Islands, Papua New Guinea, Samoa, Tonga, and Vanuatu). This culminated in country team presentations of proposals to improve their respective Treasury internal controls.

Upcoming events: A joint workshop with UNESCAP on planning and budgeting will be held in Samoa in November 2017. PFTAC will also participate in the annual Friends of Budget Support (FOBS) meeting in late November 2017 convened in Sydney by the World Bank. Two workshops are planned in February 2018: on fiscal oversight of SOEs; and on managing fishing revenues.

Macroeconomic Analysis and Forecasting

Hands-on revenue forecasting was the focus of an August mission to Vanuatu. Methodology was developed to quantify the impacts of revenue reforms on real and nominal GDP and consumer prices and incorporate the effects into forecasts. Revenue forecasting was also enhanced to assist with Budget preparations with revenue forecasts produced three ways: (1) on a GFS basis for broad revenue types: value added tax (VAT), excise, import duties, grants and other revenue; (2) at the revenue charts of account level for 33 fees, charges and taxes; and (3) VAT collection is forecast by industries using individual taxpayer data provided by the Department of Customs and Inland Revenue (DCIR) and the Department of Finance and Treasury's GDP forecasts by industries. Industry level revenue forecasting is possible because of the consistent use of industry classification by DCIR and the Vanuatu National Statistics Office (VNSO). Vanuatu is the first country to implement revenue forecasting by industries which was discussed at two PFTAC workshops in 2015 and 2016.

Producing GDP forecasts is the objective at the Tuvalu Ministry of Finance and Economic Development. A September mission assisted in improving GDP forecasting methodologies. Economic forecasts are currently taken from the IMF Article IV Staff Reports to produce fiscal forecasts for the Budget. IMF forecasts are infrequently updated and do not incorporate current information available at the time of Budget preparations. Also, no forecasts are provided by industries. Tuvalu has high quality (timely and accurate) fiscal data and monthly imports data are available that can be used to estimate and forecast GDP. A methodology was set up to derive annual estimates of variables when partial data for the year are available based on data to date and past payment patterns. Government revenue collections are used to estimate past and current GDP, and government expenditures (actual and Budget estimates) are used to estimate and forecast GDP.

Measuring Economic Activity: Past, Present and Future

A third sub-regional workshop on Compiling and Forecasting Gross Domestic Product (GDP), following successful events in October 2016 and April 2017, GDP is a key macroeconomic variable that is now produced in all PFTAC members. attracted 29 national statistics office GDP compilers and analysts from the ministry of finance, tax office and central banks of Cook Islands, Fiji, Kiribati, Nauru, Niue, Samoa, Timor-Leste, Tokelau, and Tuvalu. The workshop provided a mix of theoretical training, country presentations, technical exercises, and group discussions and was run in an open style to encourage participant feedback and interaction. The theory and $technical\ exercises\ covered\ both\ compilation\ and\ forecasting\ and\ were\ particularly\ aimed\ at\ increasing\ the\ fundamental\ knowledge$



of attendees based on practical applications of the theory presented.

The event began with country presentations giving an overview of respective compilation and forecasting work. Technical training sessions covered the compilation of GDP by production, expenditure and income; macroeconomic and fiscal forecasting; rebasing GDP; GDP's role in economic policy formulation; and measuring the informal sector. GDP compilation exercises comprised estimating imputed rental via user input cost models; rebasing a two-sector economy including deflation options; identification of the links between production and expenditure GDP and solutions to estimate missing GDP coverage. Forecasting exercises, which involved the use of

country data, included splicing of series; changing the underlying assumptions in countries' long-run GDP forecasts, assessing the impact of exchange rate changes and including the possible construction of a new road.

Upcoming events

Following the success of two joint training events with the United Nations Economic and Social Commission for Asia and the Pacific (UNESCAP) a third joint workshop on Medium-term Expenditure Planning for National Sustainable Development is taking place on November 6-10 for analysts from the budget and planning offices and the central banks of PFTAC's 16 members. It is co-hosted by the Samoa Ministry of Finance in Apia and focuses on health and education spending and countries' demographics.

Revenue Policy and Administration

PFTAC continues to support PICs in adapting their business models towards a function based approach with greater emphasis on risk management. This entails moving from an organization structure based on tax type to one arranged around core functions such as taxpayer audit, taxpayer services, and enforcement rather than replicating those functions for each type of tax that is duplicative and fails to provide a 'whole-of-taxpayer' perspective. Despite these being relatively new concepts for the region, progress has been impressive with several countries moving to a functional model while simultaneously rolling out Compliance Improvement Strategies.

Fiji: A September mission assisted the Fiji Revenue and Customs Service (FRCS) in a final review of functional specifications for a new Information Technology (IT) system and provided guidance in the establishment of a project management and governance framework.

Kiribati: At the request of the authorities, PFTACassisted the Kiribati Taxation Department in August to develop an overarching plan to guide modernization activities. An evaluation of the new function based structure was also conducted and further implementation advice provided. A pilot Compliance Improvement Plan is currently under development.

Tonga: An August mission assisted the Ministry of Revenue and Customs in a review of the taxpayer audit program resulting in several recommendations provided to the authorities that are currently under consideration.

Vanuatu: A mission in August assisted the Department of Customs and Inland Revenue to update their modernization project plan and provided additional design and implementation support to facilitate the introduction of the newly adopted functional approach. Assistance was also provided in the development of a strategy to improve on-time filing and payment and management of tax arrears and outstanding returns.

Federated States of Micronesia (FSM): The on-time filing and payment pilot project introduced in 2016 was reviewed by an October mission to the Customs and Tax Administration that also assisted in the **development** of a taxpayer services strategy. A three-day taxpayer services workshop provided staff with a modem perspective of taxpayer services and included stafffrom within the sub-region, namely FSM, the Republic of the Marshall Islands (RMI), and Palau.

Republic of the Marshall Islands (RMI): The mission to the Division of Customs, Treasury, Revenue, and Taxation in September focused on strengthening on-time filing and payment, and assisted in the development of a taxpayer services strategy and development of performance measures.

Papua New Guinea: In August, the PFTAC revenue advisor joined a mission and team from the Fiscal Affairs Department (FAD) at the request of the Department of Treasury to work with the authorities in developing a comprehensive Medium-Term Revenue Strategy (MTRS) covering tax policy, legislation, and revenue administration reforms, the first of its type in the Pacific.

Samoa: The September visit by the resident advisor to the Ministry for Revenue assisted in the evaluation of the Industry Partnership project designed to address high non-compliance levels in cash economy industry sectors. This concept, based on the Taxpayer Compliance Model, facilitates the development of relationships

with industry bodies, that with the Ministry for Revenue, together work towards improving overall tax compliance.

PFTAC/PITAA Regional Workshop - Combating VAT Fraud August 7 -11, 2017 - Fiji

PFTAC in partnership with the Oceania Customs Organization (OCO) and the Pacific Island Tax Administrators Association (PITAA) conducted a weeklong Regional Workshop on VAT/Customs fraud. In addition to highlighting the benefits of enhancing cooperation between Customs and Revenue Administration, the workshop emphasized how customs and tax collections can be improved through deeper risk analysis including the exchange of information



(L-R) Tevita Tupou (OCO), Collin Brown (NZ Customs) Rod Ettridge (IMF expert), Peter Mitchell (ATO), Stan Shrosbree (PFTAC) and Koni Ravono (PITAA).

PFTAC Regional CEO/Senior Manager Workshop September 18 - 20, 2017 - Samoa

This workshop provided an opportunity for CEOs and Senior Managers to break away and participate in discussions around managing modern tax administration and creating a climate for change. The agenda included the leadership role of the CEO, developing strategic priorities and objectives, a perspective of revenue administration reforms, business planning and program execution, overcoming internal resistance to change, and addressing corrupt practices.

A key focus on the workshop included discussions on the PFTAC, Pacific Island Countries: Review of Tax Reforms in Selected Countries - Lessons for Future Revenue **Mobilization** from which the following five key priority areas were identified: (1) increase investment in modern tax administration; (2) improve management through the better use of information gained through the collection and collation of data; (3) the need for effective strategic leadership; and (4) improving compliance through effective risk management; and (5) introduce self-assessment.

PFTAC Awards Dinner 14 September, 2017 - Samoa



To show recognition for revenue reform progress in Pacific Island Countries, PFTAC hosted a dinner in Samoa during the PITAA Heads Meeting to recognize major regional achi evements. Three awards were presented – the first award "Revenue Administration Policy and Administration Reforms" went to Nauru, the second, "Strengthening Revenue Administration and Governance Arrangements" went to Vanuatu, and the third, "Strengthening Revenue Administration, Governance and Core Tax Functions" was awarded to Fiji.

PFTAC Awards Dinner (I-R) Mr. Melton Aru (Vanuatu), Mr. Collins Gesa(Vanuatu), Ms. Adi Fane Vakaloloma Vave (Fiji), Mr. Muni Ratna (Fiji), Mr. Terry Greenwood (Nauru), Mr. David Kloeden (PFTAC Coordinator), Ms. Margaret Cotton (FAD), Mr. Charlie Jenkins (FAD), Mr. Stan Shrosbree (PFTAC), Ms. Avalisa Viali Fautua'alii (Samoa), and Koni Ravono (PITAA).

Pacific Island Tax Administrators Association (PITAA) Annual Meeting: September 13 - 15, 2017 - Samoa

The Samoan Ministry for Revenue hosted the 14th Annual PITAA Heads Meeting - Institutional Strengthening of Tax Administration - in Apia, Samoa from the September 13 – 15, 2017. The meeting was attended by delegates from 13 of the 16 PITAA members and included observers from local, regional, and international organizations. The meeting was officially opened by the Chief Guest, the Honorable Prime Minister Amiga Tuilaepa Dr Sailele Malielegaoi who in his opening address stressed the importance of the Pacific region working together to tackle taxation issues.

Alsoin attendance were observers from local, regional and international organizations which included the Pacific Island Technical Assistance Centre (PFTAC), the International Monetary Fund (IMF), the Asian Development Bank (ADB), the Australian Department of Foreign Affairs and Trade (DFAT), the International Bureau for Fiscal Documentation (IBFD), the New Zealand Inland Revenue (NZIR), the Organization for Economic Cooperation and Development (OECD), the Global Forum on Transparency and Exchange of Information, the Australian High Commission in Samoa, the Central Bank of Samoa, the Ministry of Finance, the Samoa International Finance Authority, and the Ministry of Public Enterprises.

The meeting covered several interesting topics that included presentations by Pacific Island Countries on current reforms taking place in their respective countries. Presentations by PFTAC and the IMF included an overview of PFTAC work during the last year, a presentation on fragile states and fragility in the Pacific Region, discussions on PFTAC's Technical Assistance Report "Pacific Island Countries: Review of Tax Reforms in Selected Countries - Lessons for Future Revenue Mobilization" which provided delegates with a comprehensive overview of tax reforms undertaken over the last eight years, lessons learned and future focus areas. A presentation on PACER Plus highlighted options to replace expected revenue loss from Trade Taxes in Pacific Forum Island Countries and a presentation on Compliance Risk Managements howed how PICs were moving towards a more risk based operational approach.

PFTAC has played a valuable role in supporting PITAA by fully or party funding training programs and conferences and facilitating regional knowledges haring. More recent joint activities include attachments to PFTAC missions designed to provide Pacific Island tax administrators with a deeper understanding of the challenges facing PICs and how the larger tax administrations under the PITAA umbrella can assist the smaller a dministrations in their reform efforts. PFTAC will continue to build upon this relationship with PITAA by supporting regional training and capacity building activities.



Government Finance Statistics (GFS)

The GFS program activity increased in the second quarter with a regional workshop in Fiji, Nadi combined with TA support for Kiribati and three in-country TA missions to Nauru, Papua New Guinea (PNG) and Samoa. The program also delivered remote assistance to Micronesia, the Marshall Islands, Palau, and Tonga in the compilation of GFS for the IMF's annual Government Finance Statistics Yearbook (GFSY).

Regional training: During August, a one-week GFS workshop was conducted for 13 PICs. Thirty government officials from several government agencies involved in the compilation of GFS and public sector debt statistics attended. The workshop covered GFS consolidation concepts and fiscal analysis of data for internal use and surveillance purposes

Kiribati: Prior to the regional workshop in Fiji, assistance was provided to officials of the Kiribati National Statistics Office in the compilation and improvement of GFS. The Kiribati public sector coverage was reviewed and a consistent updated time series for general government up to the end of fiscal year 2016 was produced. Expanding coverage to the rest of the public sector was also investigated.

Nauru: Received its first GFS TA mission in September since joining the Fund in April 2016. The mission conducted a GFS workshop for 20 officials of the Ministry of Finance. A draft delineation of the public sector and mapping of the national government chart of accounts to the Government Finance Statistics Manual (GFSM 2014) was completed. A historical GFS time series of economic and functional data was produced for the fiscal years 2014-2017. A proposed GFS budget summary statement was left with the authorities for introduction into the 2018 budget.

Papua New Guinea: The primary focus of the mission in October 2017 was to improve the GFS budget summary tables for the 2018 national budget volume 1 and produce the detailed agency GFS budget tables for volume 2. Meetings with the specialized GFS Financing Taskforce elaborated and discussed the importance and the coverage of data for assets and liabilities in the balance sheet of the government. A time series of budgetary central government for the fiscal years 2014-2016 was completed by the end of the mission.

Samoa: The September mission reviewed and revised data for the budgetary central government in preparation for GFS general government consolidation. The classification of intergovernmental grants between the various levels of government was updated to align receipts and payments for consolidation purposes. Data compilation and GFS mapping for 15 extra budgetary units and the social security fund was completed and general government consolidation was completed for the fiscal years 2012-2016.

Real Sector Statistics (RSS)

The RSS program had a busy second quarter. TA on national accounts statistics was delivered by missions to Kiribati, Nauru, Palau (attended also by the Marshall Islands), Samoa, and Vanuatu; while a multi-sector subregional workshop was held in Fiji for nine member countries

Multi-sector, sub-regional workshop: A one-week workshop was held in Suva, Fiji for national statistics office GDP compilers and analysts from the ministry of finance, tax office, and central bank (where applicable) of Cook Islands, Fiji, Kiribati, Nauru, Niue, Samoa, Timor-Leste, Tokelau, and Tuvalu. The workshop covered essential skills in GDP compilation and macroeconomic forecasting and was delivered by the PFTAC RSS and Macroeconomic Programming advisors. This was the third multi-sector event held by PFTAC in recent times, and once again proved to be a successful, cost-effective way of **linking data suppliers' and users' knowledge and needs** while encouraging further networking. Further details are provided in the 'Macroeconomic programming' section of this report.

Kiribati: A two-week national accounts mission in August, staffed by a short-term expert, assisted the Kiribati National Statistics Office (KNSO) to improve their existing measure of annual gross domestic product by production (GDP(P)) and develop further a future measure of GDP by expenditure (GDP(E)). Latest estimates for 2016 GDP(P) were drafted for finalization by the KNSO, while a first set of estimates for GDP(E) were compiled, though purely for internal review at this stage; further work is needed to reduce the discrepancy between GDP(E) and GDP(P).

Nauru: PFTAC spent two weeks in September with the Nauru Bureau of Statistics (NBS) to assist in compiling latest annual GDP(P) estimates for 2015-16 and 2016-17, as well as improving data and methods where possible. The NBS relies almost solely on administrative data to estimate formal production activity so the bulk of time was spent extracting and transforming data from government and public corporations' annual financial reports into GDP components. The mission continued work to secure access to new tax data, which will support higher-quality GDP estimates in due course, as well as building local staff's compilation capacity. Plans for a rebase in 2018 were also developed further.

Palau/Marshall Islands: A short-term national accounts expert provided two-weeks of TA to staff from the statistics offices of Palau and the Marshall Islands in Koror, Palau in October. Both countries share very similar GDP compilation systems designed and run largely autonomously under observational work funded by the United States under their respective compact arrangements. Staff were guided through dummy runs of the GDP compilation processes to foster independent local production capacities. Some simplifications to existing procedures were also derived.

Samoa: A two-week mission in October provided a third tranche of assistance to the Samoa Bureau of Statistics (SBS) to advance the **rebase of quarterly/annual GDP(P) from 2009 to 2013**. Past missions worked to review partial industry updates and derive improved solutions. With the SBS's provision of more detailed data from the 2013/14 Household Income and Expenditure Survey, this mission derived **new production benchmarks for the informal sector** and refined methods to ensure a **better use of value-added goods and services tax (VAGST) data** to estimate much of the formal sector. SBS anticipates releasing rebased GDP estimates in early April 2018.

Vanuatu: PFTAC spent just under two weeks with the Vanuatu National Statistics Office (VNSO) in Port Vila in August. The VNSO is recovering from a **loss of experienced compilation staff**, which delayed GDP(P) and GDP(E) estimates for 2015 by almost a year. Estimation was complicated by the impact of **Tropical Cyclone Pam in 2015** which was not reflected well in modeled areas of economic activity. The mission generated **revised estimates of agriculture, construction, and housing** activity for several recent years, based on post-disaster analytical reports and the VNSO's 2016 Mini-Census. Tentative **plans for a rebase** were also redeveloped, though these may require adjustment if new benchmark surveys take place in 2018/19.

Financial Sector Supervision

Annual Meeting of the Association of Financial Supervisors of Pacific Countries (AFSPC): The period commenced with the August AFSPC Annual Meeting held in Rarotonga, Cook Islands. The meeting was attended by representatives from the Cook Islands, the Federated States of Micronesia, Fiji, Marshall Islands, Palau, Papua New Guinea, Samoa, Solomon Islands, Timor-Leste, Tonga, Vanuatu, the World Bank, the Australian Prudential Regulatory Authority, and the Reserve Bank of New Zealand.

AFSPC members and observers exchanged views on financial sector issues across the region and discussed key emerging risks. In addition to facilitating the annual meeting, PFTAC conducted a two-day workshop on Financial Institution Resolution (with resources from the Monetary and Capital Markets Department) and a one-day workshop on Fintech and Financial Sector Supervision.

As an outcome of the meeting, PFTAC, acting as the AFSPC Secretariat, undertook to initiate and co-ordinate technical assistance in three key areas of financial sector supervision:

- 1. Information Technology (IT) Risk Assessment and Examination TA Program. Several AFSPC member authorities highlighted concerns about increased IT risk and insufficient skills and experience of supervisors to assess those risks. It was accordingly agreed that AFSPC members would benefit from a structured approach of assistance to develop the necessary assessment and examination skills to effectively supervise IT risk.
- 2. On-line prudential reporting development program. The accurate and timely submission of a comprehensive suite of financial data is vital to the effective off-site supervision of financial institutions. Currently most AFSPC members rely on Excel based submissions from supervised institutions with the timeliness and accuracy of such submissions being an ongoing supervisory issue and concern. As such, it was agreed that AFSPC members' supervision effectiveness would benefit from the development of on-line prudential reporting systems for the submission of prudential information. An effective and efficient on-line prudential reporting system would also provide regulatory compliance efficiency benefits for supervised institutions. Therefore, it was agreed to form a Working Group of AFSPC Members to investigate possible Fintech/Regtech solutions.
- AML/CFT training and capacity building program. AFSPC members are concerned about risks associated with Anti Money-Laundering (AML) and Combating the Financing of Terrorism (CFT). While not all AFSPC member institutions have direct AML/CFT supervision responsibility, the risk is relevant to all AFSPC members from a prudential supervision perspective. Several members have undergone recent Mutual Evaluations by the Asia Pacific Group on Money Laundering (APG). The APG and development partners provide some training and assistance to members in building capacity on supervision of AML/CFT risk. However, members agreed, given the significant risk posed by AML/CFT to member countries' financial sectors, additional assistance and a coordinated program of TA would be beneficial.

FINTECH AND FINANCIAL SECTOR SUPERVISION

What is Fintech?

What is its potential impact on the financial sector? What do prudential supervisors need to do about it?

The seare some of the questions discussed during the Fintech workshop at the AFSPC Meeting. The answer to the first question is easy enough – very simply, the development and use of technology in the provision of financial services. But also discussed, which is important to consider, is what it is not; and that is, it is not new - the Financial Services industry has used technology to improve product and service development and delivery and cost effectiveness for decades......remember the world without ATMs and phone-banking? What is new however, is the power, size, and scope of technological advancement, which has made the potential impact of technology on traditional financial services far greater than it has possibly ever be en.

The potential impact is of course very large. How it will all unfold is still being debated. One thing is certain though - consumers of financial services will have more products and services and more ways of receiving products and services than ever before. What is still uncertain is how it will impact the traditional providers of financial services. And that, as the workshop discussed, may just get down to a battle between enabling fintech and disrupting fintech. Enabling being the use of technology by traditional financial services. And disrupting being new entrants shaking the traditional market up.

So, what should prudential supervisors do? Well, just like they also have for decades, the best place to start with financial technologies is to understand them, assess their impact, and implement prudential policies and supervision to mitigate any risk that is deemed to be excessive. This is going to be a difficult and dynamic task, but a vital one that will require sufficient focus, resources and expertise.

Risk-based supervision framework development

The risk-based supervision framework enhancement program continued in the second quarter with the initial diagnostic mission undertaken with the Central Bank of the Solomon Islands (CBSI) in September. As with similar missions to the Cooks Islands, Vanuatu and Papua New Guinea, this mission developed a Supervision Framework Enhancement Strategy and a Technical Assistance Plan with the CBSI. The strategy and plan will be implemented by the CBSI, with support from PFTAC, commencing in early 2018, and is designed to enhance the efficiency and effectiveness of the CBSI's supervision frameworks.

IV. Planned TA Activities FY18/Q3: November 2017 – January 2018

November 2017 Planned Activities

Country	Program	Description	Advisor/s	Dates
Fiji	Macro	Fiscal Forecasting	LTX – Claus	Nov 20 – 24
Kiribati	FSS	On-site Examination	STX – Henderson	Nov 13 – 21
Niue	Revenue	Strengthen Core Functions	LTX – Shrosbree	Nov 20 – Dec 1
Papua New Guinea	Revenue	Update Corporate Strategy Design Large Taxpayer Office Establish Design and Monitoring Unit Establish Taxpayer Services Unit	STX – McNeill	Nov 20 – 23 Nov 24 – 28 Nov 29 – Dec 3 Dec 4 – 9
Regional	Macro/ PFM	Workshop on Medium-Term Expenditure Planning (held in Samoa)	LTX – Claus LTX – Neves	Nov 6 – 10
	Revenue	Taxpayer Services Workshop (FSM, Palau, and RMI)	STX – Lawrence	Nov 6 – 8
Samoa	Revenue	Strengthen the Audit Function	STX – Teed	Nov 13 – 24
	Macro	Interagency workshop on Samoa Economic & Rev Forecast Model	LTX – Claus	Nov 13 – 17
Tonga	PFM	PFM Symposium and Review of Accounting/Reporting Reform	LTX – Marzan	Nov 20 – 24
Tuvalu	FSS	Bank Supervision Program	LTX – Stefanou	Nov 7 – 9
Vanuatu	PFM	Risk based internal audit of payroll	STX - Prcevich	Nov 15 – Dec 5
	GFS	Government Finance Statistics	STX – van Rensburg	Nov 6 – 17
	PFM	Development of Accounting Manual Finalization	LTX – Marzan STX – Uluinaceva	Nov 25 – Dec 5

December 2017 Planned Activities

Country	Program	Description	Advisor/s	Dates
Fiji	Revenue	Strengthen the audit function and review HNWI Strategy	STX – Teed	Nov 27 – Dec 8
Palau	Macro	GDP and Revenue Forecasting	LTX – Claus	Nov 27 – Dec 8
Papua New Guinea	Revenue	Develop IT Strategy	STX – Dark	Dec 6 – 19
	FSS	Supervision Framework Enhancement Program	LTX — Stefanou STX - Jackson	Nov 27 – Dec 8
	RSS	National Accounts	LTX – Wild	Nov 27 – Dec 7
Samoa	Revenue	Strengthen On-Time Filing and Payment	STX – Scott	Nov 27 – Dec 8
Tuvalu	GFS	Government Finance Statistics	LTX – de la Beer	Dec 5 – 14
Vanuatu	PFM	Draft Accounting/Reporting Regulations	STX - Uluinaceva	Dec 6 – 12

January 2018 Planned Activities

Country	Program	Description	Advisor/s	Dates
Cook Islands	FSS	Supervision Framework Enhancement Program – on-site examination	LTX – Stefanou STX – Henderson	Jan 29 – Feb 9
Fiji	GFS	Government Finance Statistics	LTX – de la Beer HQ - Kinoshita	Jan 8 – 19
	Revenue	Compliance Risk Management	STX – As lett	Jan 8 – 19
		Strengthen Taxpayer Services	STX – Scott	Jan 15 – 26
	PFM	Internal Audit	STX – Morrison	Jan 15 - 26
Kiribati	Revenue	Strengthen Taxpayer Audit	STX – Leano	Jan 15 – 26
Solomon Islands	RSS	National Accounts	LTX – Wild	Jan 22 – Feb 2
	Macro	Develop the Solomon Islands Financial Programming Frameworks	LTX – Claus	Jan 22 – 26
Samoa	PFM	Strengthen Cash Management	STX - Silins	Jan 29 – Feb 2
Tuvalu	RSS	National Accounts	STX – Andrews	Jan 15 – 26

Outturn of TA Activities FY18/Q2: August – October 2017

August 2017 Delivered Activities

Country	Program	Description	Advisor/s	Dates
Kiribati	RSS	National Accounts	STX – McAllister	Aug 3-17
	Revenue	Facilitate implementation of a new function based structure	STX – Scott	Aug 22 – 27
		Develop Compliance Improvement Strategy		Aug 28 – Sept 1
		Develop High-Level Reform Implementation Plan		Sept 2 – 6
Papua New Guinea	Revenue	HQ Diagnostic Revenue Admin Mission	LTX – Shrosbree	Aug 15 – 25
	Macro	Interagency workshop on PNG Macroeconomic & Fiscal Framework	LTX – Claus	Aug 2 – 4
Regional	Revenue	VAT Fraud Workshop (held in Nadi)	STX/LTX – Ettridge/ Shrosbree	Aug 7 - 11
	Revenue	Auditing Financial Statements Workshop (held in Nadi)	STX - Teed	July 31 – Aug 4
	FSS	AFSPC Annual Meeting and Workshop (in Cook Islands)	LTX – Stefanou	Aug 14 – 18
			STX – Hambric	Aug 16 – 18
			HQ – Parker	Aug 16 – 18
	GFS	Government Finance Statistics workshop (in Nadi)	LTX – de la Beer	Aug 21 – 25
			STX – Tillman-Zorn	Aug 18 – 25
Papua New Guinea Regional Tonga	PFM	Workshop on Strengthening Budget Execution (in Nadi)	LTX – Marzan	Aug 28 – Sept 1
			STX - Silins	
Tonga	Revenue	Strengthen Audit Capability	STX – Teed	Aug 7 - 18
Tokelau	PFM	PEFA Self-Assessment (delivered in Samoa)	LTX – Neves &	Aug 21 – 31
			STX – Uluinaceva	
Vanuatu	Revenue	Update modernization project plan	STX – McNeill	Aug 14 – 18
		Strengthen organizational design		Aug 21 – 25
		Improve core tax functions		Aug 28 – Sept 1
	RSS	National Accounts	LTX – Wild	Aug 7 – 17
	Macro	Practical applications of the Model of the Vanuatu Economy	LTX – Claus	Aug 20 – Sep 2

September 2017 Delivered Activities

Country	Program	Description	Advisor/s	Dates
Cook Islands	RSS	Balance of Payments and GNI Formulation	STX – Robertson	Sept 18 - 29
Fiji	PFM	Development of Internal Audit Risk Assessment Framework	STX – Morrison	Sept 25 – Oct 6
	Revenue	Review functional specifications of new IT System and provide guidance on project management and governance arrangements	STX – Dark	Aug 30 – Sept 5
Nauru	RSS	National Accounts	LTX – Wild	Sep 7 – 15
	GFS	Government Finance Statistics	LTX – de la Beer	Sep 25 – Oct 6
Regional	Revenue	PITAA Annual Heads Meeting (in Samoa) Senior Management Training (in Samoa)	LTX – Shrosbree LTX – Shrosbree STX - McNeill	Sept 12 – 15 Sept 18 – 20 Sept 18 – 20
RMI	Revenue	Review Taxpayer Registration Improve Taxpayer Services Improve On-time Filing Improve On-Time Payment	STX – La wrence	Aug 28 – 30 Aug 31 – Sept 2 Sept 3 – 5 Sept 6 – 9
Samoa	GFS	Government Finance Statistics	LTX – de la Beer	Sept 4 – 15
	Revenue	Strengthen Compliance Risk Management	LTX – Shrosbree	Sept 21 - 29
	PFM	Accounting Frameworks	LTX – Marzan	Sept 25 – 29
Solomon Islands	FSS	Strengthen RBS Framework	LTX – Stefanou STX – Henderson	Sept 4 – 13
	PFM	TA Follow-Up in conjunction with Article IV Mission	LTX – Neves	Sept 16 – 26
Timor-Leste	PFM	TA Follow-Up in conjunction with Article IV Mission	LTX – Neves	Sept 28 – Oct 5
Tuvalu	Macro	Develop GDP Forecasting Methodology	LTX – Claus	Sept 19 – 28

October 2017 Delivered Activities

Country	Program	Description	Advisor/s	Dates
FSM	Revenue	Strengthen on-time Filing	STX – Lawrence	Oct 23 – 27
		Strengthen on-time Payment		Oct 28 – Nov 1
		Strengthen Taxpayer Services		Nov 2 – 10
Papua New Guinea	GFS	Government Finance Statistics	LTX – de la Beer	Oct 16 – 27
	PFM	Internal Audit	STX - Morrison	Oct 2 – 13
RMI	RSS	National Accounts (delivered in Palau)	STX – Freeman	Oct 16 - 27
Regional	Macro/	Compiling and forecasting GDP Workshop (held in Suva)	LTX – Claus	Oct 2-6
	RSS		LTX – Wild	
Samoa	RSS	Assist with GDP rebasing	LTX – Wild	Oct 16 – 26
Vanuatu	PFM	Development of Accounting Manual	STX – Uluinaceva	Oct 23 – Nov 3

Meetings, Seminars, and Training

August-October 2017

TA Sector	Description	Location	Advisor	Mission	Parti	cipants	Month
TA Sector	Description	Location	Advisor Days M LTX - Chita Marzan STX - Mark Silins LTX - Stanley Shrosbree STX - Rodney Ettridge LTX - Stanley Shrosbree 3 24 LTX- Stanley Shrosbree STX - Carson McNeill	M	F		
Public Financial Management	Strengthening Budget Execution Controls	Nadi, Fiji		5	10	5	Aug-17
Revenue	VAT Fraud	Nadi, Fiji	· ·	5	21	7	Aug-17
	PITAA Heads Meeting	Samoa	LTX – Stanley Shrosbree	3	24	11	Sept-17
	Senior Managers Workshop	Samoa	·	3	13	8	Sept-17
Financial Sector Supervision	Annual Meeting of the Association of Financial Supervisors of Pacific Countries (AFSPC)	Cook Islands	•	5	13	12	Aug-17
Statistics	Government Finance Statistics	Nadi, Fiji		5	13	17	Aug-17
Statistics & Macroeconomics	Compiling and Forecasting Gross Domestic Product Workshop	Suva, Fiji	LTX- Richard Wild LTX – Iris Claus	5	8	21	Oct-17

TA Reports Transmitted to Country Authorities

August – October 2017

TA Sector	Country	Title of Report	Author	Mission Month	Transmittal Letter Date
Public Financial	Fiji	Improving Chart of Accounts	Silins	Jul-17	8-Aug-17
Management (PFM)	Samoa	Improving fiscal oversight of the financial and the non-commercial SOEs	Narube	Jul-17	10-Aug-17
	Samoa	Improving Accounting and Reporting Frameworks	Marzan	Sep-17	16-Oct-17
	Tonga	Strengthening Accounting and Financial Reporting - Follow Up Mission	Marzan	Jul-17	24-Aug-17
	Vanuatu	Capacity-development on accounting and reporting scoping mission	Marzan & Uluinaceva	Jul-17	Not finalized
Revenue	Fiji	Review of proposed systems functionality & required governance arrangements	Dark	Aug-17	2-Oct-17
	Kiribati	Reform priorities moving forward	Scott	Aug-17	2-Oct-17
	Marshall Islands	Strengthening taxpayer service, return filing and payment activities	Dean	Aug-17	2-Oct-17
	PNG	Renewal of the Internal Revenue Commission's corporate and business plan	McNeill	Jul-17	18-Aug-17
	PNG	Developing a medium-term revenue strategy	Shrosbree	Aug-17	27-Oct-17
	Samoa	Introducing an industry partnership approach to improve tax compliance in cash economy sectors	Shrosbree	Sep-17	Not finalized
	Tonga	Strengthen tax audit and risk management	Teed	Aug-17	26-Sep-17
	Vanuatu	Evaluating the compliance improvement strategy pilot project and conducting a high-level review of reforms	Shrosbree	Jul-17	4-Oct-17
	Vanuatu	Review of reforms and development of core functions	McNeill	Aug-17	4-Oct-17

TA Sector	Country	Title of Report	Author	Mission Month	Transmittal Letter Date
Financial Sector Supervision (FSS)	Cook Islands	Supervision Framework Enhancement - Update of Prudential Standards	Stefanou & Algier	Jul-17	26-Sep-17
о прогимент (гос)	Marshall Islands	Capacity Building in On-Site Supervision	Hefty	Jul-17	Not finalized
	Solomon Islands	Supervision Framework Enhancement – Diagnostic	Stefanou & Henderson	Sep-17	Not finalized
Statistics	Cook Islands	Balance of Payments Statistics	Robertson	Sep-17	Not finalized
	Cook Islands	Government Finance Statistics	De La Beer	Jul-17	29-Aug-17
	Kiribati	Government Finance Statistics	Tillman- Zorn	Aug-17	31-Oct-17
	Nauru	Government Finance Statistics	De La Beer	Sep-17	Not finalized
	Samoa	Government Finance Statistics	De La Beer	Sep-17	31-Oct-17
	PNG	Government Finance Statistics	De La Beer	Oct-17	Not finalized
	PNG	External Sector Statistics	Rayyan	Feb-17	1-Nov-17
	Kiribati	National Accounts	McAllister	Aug-17	1-Nov-17
	Nauru	National Accounts	Wild	Sep-17	Not finalized
	Samoa	National Accounts	Wild	Oct-17	Not finalized
	Vanuatu	National Accounts	Wild	Aug-17	26-Sep-17

Annex: FY18 PFTAC Workplans (Mid-Year Update) by Program

					PL	anned Ing	outs		Upd	ated Inputs at	Nov1						
					(in	person-c	iays)			-days - change	sin red)						j
									PFTAC resident				% of updated plan delivered	Delivery			
TA Area	Objective	Country	Outcome Targeted	Activity	LTX	STX	Total		advisors	ST experts	Total	#	at end-Oct	Status	Milestones	Comments	Experts
Financial Sector Supervision	Develop and strengthen banking regulations in line with international standards	Cook Islands	1.1 Supervisors and regulations require banks to apply sound policies and processes to identify, measure, monitor and control their financial risks on a timely basis and assess their capital adequacy in relation to their risk profile 1.2 Supervisors and regulations require banks to have robust governance policies and processes	RBS framework enhancement program. First follow-up mission. Develop a comprehensive suite of prudential statements.	7	16	23	1	7	16	5 23	1	100%	June 2017	il Applicable guidelines and regulations are drafted by April 2018 il Applicable guidelines and regulations are finalized and formally issued. April 2019 il Applicable guidelines and regulations are finalized and formally issued. April il Applicable guidelines and regulations are drafted by April 2018 iii Applicable guidelines and regulations are finalized and formally issued. April iii Applicable guidelines and regulations are finalized and formally issued. April	RBS enhancement program was initiated in PC017. The program will provide technical assistance in key components of RBS framework – regulations; risk identification and assessment; risk rating, and supervisory action planning.	Stefanou/Expert
			covering among others effective board and senior management oversight and sound control environment.												2019		
		Fiji	1.1 Supervisors and regulations require banks to apply sound policies and processes to identify, measure, monitor and control their financial risks on a timely basis and assess their capital adequacy in relation to their risk profile	Assistance with finalizing draft Credit Union legislation and by-laws	1	12	12	1	-	7	7	1	0%	April 2018	i) Credit Ursion legislation and by-laws finalized and issued. April 2019	Continuation of work on developing credit union supervision undertaken by PFTAC with the RBF.	Expert
		FSM	Supervisors and regulations require banks to apply sound policies and processes to identify, measure, moint and control their financial risks on a timely basis and assess their capital adequacy in relation to their risk profile Supervisors and regulations require banks to	Follow-up mission from the Regional Workshop on Banking Legislation and Prudential Standards - Postponed until FY19	5	12	17	1			-	-	0%	Postponed until FY19 May 2018	Applicable guidelines and regulations are drafted. April 2018	Workshop to review and establish revision plan for banking legislation and prudential standards, held in July 2017. Follow up with bilateral missions to each country to follow- up on and progress reform. First follow-up.	Stefanou/Expert
			have robust governance policies and processes covering among others effective board and senior management oversight and sound control environment.														
		Kiribati	1.1 Supervisors and regulations require banks to apply sound policies and processes to identify, measure, monitor and control their financial risks on a timely basis and assess their capital adequacy in relation to their risk profile	Assistance with developing credit union supervision	-	16	16	1	-	1	5 16	1	0%	November 2017	1) Credt union supervision training delivered to supervisors ii) Supervision development and TA plan established	Continuation of work on developing credit union supervision undertaken by PFTAC.	Expert
		Palau	1.1 Supervisors and regulations require banks to apply sound policies and processes to identify, measure, monitor and control their financial risks on a timely basis and assess their capital adequacy in relation to their risk profile 1.2 Supervisors and regulations require banks to	Follow-up mission from the Regional Workshop on Banking Legislation and Prudential Standards	5	12	17	1	•	1.	2 17	1	0%	March 2018	i) Applicable guidelines and regulations are drafted. April 2018 i) Applicable guidelines and regulations are drafted. April 2018	Workshop to review and establish revision plan for banking legislation and prudential standards, held in July 2017. Follow up with bilateral missions to each country to follow-up on and progress reform. First follow-up.	Stefanou/LEG / Expert
			have robust governance policies and processes covering among others effective board and senior management oversight and sound control environment.														
		RMI	1.1 Supervisors and regulations require banks to apply sound policies and processes to identify, measure, monitor and control their financial risks on a timely basis and assess their capital adequacy in relation to their risk profile	Follow-up mission from the Regional Workshop on Banking Legislation and Prudential Standards	5	12	17	1		1.	2 12	1	0%	March 2018	i) Applicable guidelines and regulations are drafted. April 2018	Workshop to review and establish revision plan for banking legislation and prudential standards, held in July 2017. Follow up with bilateral missions to each country to follow- up on and progress reform. First follow-up.	Stefanou/LEG / Expert
		Regional	1.2 Supervisors and regulations require banks to have robust governance policies and processes covering among others effective board and senior management oversight and sound control environment. 1.1 Supervisors and regulations require banks to	Workshop on Banking Legislation and			47						100%	11.2017	i) Applicable guidelines and regulations are drafted. April 2018 April 2018 Ap	Workshop to review and establish revision plan for banking	Stefanou/LEG/
		Regional	apply sound policies and processes to identify, measure, monitor and control their financial risks on a timely basis and assess their capital adequacy in relation to their risk profile	Prudential Standards - sub-regional for Northern Pacific members (FSM, Palau, RMI, Kiribati)	3	12	17	·		1.			100%	July 2017		legislation and prudential standards. Workshop will be followed up with bilateral missions to each country to follow-up on and progress reform.	Expert
			1.2 Supervisors and regulations require banks to have robust governance policies and processes covering among others effective board and senior management oversight and sound control environment.												i) Applicable guidelines and regulations are drafted. April 2018		
		Regional	1.1 Supervisors and regulations require banks to apply sound policies and processes to identify, measure, monitor and control their financial risks on a timely basis and assess their capital adequacy in relation to their risk profile	Workshop on Insurance Legislation and Prudential Standards - sub-regional for Southern Pacific members	5	12	17	_	5	Š	14	1	0%	April 2018	i) Applicable guidelines and regulations are drafted. April 2019	Workshop to review and establish revision plan for insurance legislation and prudential standards. Workshop will be followed up with bilateral missions to each country to follow-up on and progress reform.	Stefanou/MCM/ Expert
			1.2 Supervisors and regulations require banks to have robust governance policies and processes covering among others effective board and senior management oversight and sound control environment.												i)Applicable guidelines and regulations are drafted. April 2019		

					Pi	anned Inp	outs		Updat	ted Inputs at N	lov 1						
					(in	person-d	lays)		(person-	-days - changes	in red)						
								Ī	PFTAC				% of updated				
					ITX	STX	Total		resident advisors		Total		plan delivered	Delivery			
TA Area	Objective 2. To implement a risk-based	Country	Outcome Targeted 2.4 Strengthened institutional structure and	Activity RBS framework enhancement program.	LIX	SIX	10tai 23	#	advisors	ST experts	Iotai	#	at end-Oct 0%	Status Feb 2018	Milestones i) Risk rating model, including impact index, is developed and implemented.	Comments Assisting with documenting on-site examination	Exper Stefanou/Exp
iai Sector vision	supervision (RBS) system and upgrade	Cookisiands	operational and procedures for RBS	Second follow-up mission. Develop		10	23		10	10	26	1	U%	Feb 2018	October 2018	framework, on-the-job training and technical training in	Steranou/Ex
	other supervisory processes		implementation	more in-depth and risk-based on-site											ii) Risk-based supervisory action planning process developed and implemented.	assessment of key bank risk areas.	
				examination assessment.											October 2018	·	
		FSM	2.6 Supervisors have sufficient capacity to effectively implement risk-based supervision	Provide training to supervisors on supervision and assessment of banking	-	12	12	- 1		-	-	-	0%	until FY19	A training program is designed and delivered to supervisors	Training is the assessment of credit risk, operational risk, liquidity risk, market risk and investment risk. Training	Expert
			and other supervisory processes.	key risk areas - Postponed until FY19										May 2018		mission to be followed up in 2019 with on-site examination	
																on-the-job training.	
		RMI	2.4 Strengthened institutional structure and	Provide guidance and training for on-	-	19	19	1	-	19	19	1	100%	July 2017	i) Use of CAMELS assessment framework embedded in organization. April 2018	Follow-up TA mission to the on-site examination mission	Expert
			operational and procedures for RBS	site examination, using an actual on- site examination as a working case.												undertaken in February 2017	
		PNG	2.4 Strengthened institutional structure and	RBS framework enhancement program.	7	16	23	- 1	7	16	23	1	100%	June 2017	i) RBS Framework Enhancement Strategy and TA Plan developed and initiated.	Initial mission to determine current RBS implementation	Stefanou/E
			operational and procedures for RBS	Diagnostic to assess effectiveness and											April 2018	status and identify priority TA	
			implementation	efficiency of RBS framework and develop													
			2.4 Strengthened institutional structure and	TAstrategy and plan RBS framework enhancement program.	7	16	22	1	10	16	26	- 1	0%	November	Risk rating model, including impact index, is developed and implemented.	Continuation of RBS framework enhancement program.	Stefanou/E
			operational and procedures for RBS	First follow-up mission from diagnostic.		10	23		10	16	26	1	0.00	2017	October 2018 ii) Risk-	Risk rating and supervisory action planning.	Selatiod/ E
			implementation	Focus to be on a key RBS component:											based supervisory action planning process developed and implemented.	, , , , , , , , , , , , , , , , , , , ,	
				Risk Rating and Supervisory Action											October 2018 iii)		
			3.40	Planning RBS framework enhancement program.							-		0%	Fabruary.	Supervisory attention framework developed and implemented. April 2019	Article for the LTM and discount of DTM (for the DM)	Stefanou/
			2.4 Strengthened institutional structure and operational and procedures for RBS	Second follow-up mission from	-		-		5	_	5	1	U%	2018	 Risk-based supervisory action planning process developed and implemented. October 2018 	Mission from HQ - LTX managing as part of PFTAC / Bank PNG supervision framework enhancement program	Expert
			implementation	diagnostic. MCMFR led. LTX manage.											ii) Supervisory attention framework developed and implemented. April 2019		
				Focus to be on a key RBS component:													
				Risk Identification and Assessment - on-													
		Solomon	2.4 Strengthened institutional structure and	RBS framework enhancement program.	5	12	17	1	7	12	19	1	100%	September	i) RBS Framework Enhancement Strategy and TA Plan developed and initiated.	Initial mission to determine current RBS implementation	Stefanou/I
		Islands	operational and procedures for RBS	Diagnostic to assess effectiveness and										2017	April 2018	status and identify priority TA	
			implementation	efficiency of RBS framework and develop													
			2.4 Strengthened institutional structure and	TAstrategy and plan RBS framework enhancement program.		12	17	-,	10	12	22	- 1	0%	April 2019	i) Milestones for follow-up missions to be based on RBS Framework Enhancement	Continuation of DDS framework apparatoment program	Stefanou/E
			operational and procedures for RBS	First follow-up mission from diagnostic.	5	12	17		10	12	22	1	U%	April 2018	Strategy and TA Plan	Mission scope determined by diagnostic mission.	Steranou/ E
			implementation	Focus to be on a key RBS component:													
				Regulation; Risk Identification and													
				Assessment; Risk Rating; or Supervisory Action Planning													
		Timor-Leste	2.6 Supervisors have sufficient capacity to	Provide training to supervisors on	5	-	5	- 1		-	-	-	0%	Postponed	Atraining program is designed and delivered to supervisors	Training is the assessment of credit risk, operational risk,	Expert
			effectively implement risk-based supervision	supervision and assessment of banking										until FY19	3, 3, 3	liquidity risk, market risk and investment risk. Training	
			and other supervisory processes.	key risk areas - postponed until FY19												mission to be followed up in 2019 with on-site examination	
	-	Tuvalu	2.3 Bank risk assessment frameworks	Development of basic prudential				-,				- 1	0%	November	i) Revised Reporting templates are developed. April 2019	on-the-job training. This work will be in addition to the Banking Supervision	Stefanou
		luvalu	strengthened: a) Quality and timeliness of	reporting framework	5		5		5	-	3	1	U%	2017	ij kevised keporting tempiates are developed. April 2019	Program, initiated by PFTAC in FY2017.	Steranou
			regulatory data enhanced; and b) Flexibility of														
			reporting system improved.														
		Vanuatu	2.4 Strengthened institutional structure and operational and procedures for RRS	RBS framework enhancement program. Diagnostic to assess effectiveness and	7	16	23	1	7	16	23	1	100%	May 2017	i) RBS Framework Enhancement Strategy and TA Plan developed and initiated. October 2017	Initial mission to determine current RBS implementation status and identify priority TA. Mission on-site undertaken.	Stefanou/E
			implementation	efficiency of RBS framework and develop											October 2017	Finalization of mission work in progress.	
				TA strategy and plan												, , , , , , , , , , , , , , , , , , ,	
			2.4 Strengthened institutional structure and	RBS framework enhancement program.	5	19	24	1	8	13	21	1	0%	April 2018	i) Milestones for follow-up missions to be based on RBS Framework Enhancement		Stefanou/E
			operational and procedures for RBS implementation	First follow-up mission from diagnostic. Focus to be on a key RBS component:											Strategy and TA Plan	Mission scope determined by diagnostic mission.	
			Implementation	Regulation; Risk Identification and													
				Assessment; Risk Rating; or Supervisory													
				Action Planning													
		Regional	2.6 Supervisors have sufficient capacity to	AFSPC Annual Meeting. Introduction to:	5	12	17	1	5	7	12	1	100%	August 2017	i) Workshop on Resolution Framework delivered ii)		Stefanou/I
			effectively implement risk-based supervision and other supervisory processes.	Resolution Frameworks; and Fintech and Supervision											Workshop on Fintech and Supervision delivered		
			2.6 Supervisors have sufficient capacity to	SEACEN: Provide training to supervisors	5		5	1	3	-	3	1	0%	April 2018	i) SEACEN supervision training delivered.	SEACEN is developing a foundation supervision training	Stefanou
			effectively implement risk-based supervision	on supervision and assessment of												course. PFTAC will assist SEACEN in delivery of course for	
			and other supervisory processes.	banking key risk areas												PFTAC members.	
				Original Plan Total Days:	95	254	349	21									
														7			
				Updated Plan Total Days:					97	211	308	19]			
				Delivered by Oct 31:					38	98	136	7					
				Percentage of Revised Plan:					39%	46%	44%	37%					

						nned Ir				ed Inputs at Nov lays - changes in							
TA Area	Objective	Country	Macroeconomic Programming & Analysis LogFrame Outcome Targeted	Activity	LTX	STX	Total		PFTAC resident advisors	STX experts	Total	#	% of updated plan delivered at end-Oct	Delivery Status	Milestones	Comments	Experts
flacroeconomic flanagement	1. Improved macroeconomic policy advice to government and central bank management	Palau	1.1 Improved quality and frequency of macroeconomic surveillance and policy/research available for policymaking		0	-	-	-	12		12	1	0%	December	(1) GDP forecasts are independently produced (Dec. 19). (2) Economic and fiscal forecasts are consistent (Oct. 18). (3) Advice on tax reform is empirically based (Apr. 19).	Comments	Claus
		Samoa		Develop GDP forecasting methodology.		21	21	1		-		-	0%		(1) GDP forecasting methodology is enhanced (Oct. 18). (2) Three-year forecasts of read GDP yindustries and the GDP fedator are produced by the Central Bank of Samoa and the Ministry of Finance (Dec. 18). (3) A forecasting committee is established and forecasts are shared with other institutions, e.g. Ministry for Revenue (Jun. 18). (4) The forecasting committee produces and publishes official forecasts (Jun. 19).	the Ministry of Finance, the Ministry for Revenue and the Samoa Bureau of Statistics are attached for two weeks to the Reserve Bank of Fiji to	
		Tuvalu		Develop GDP forecasting methodology.	5	-	5	1	8	-	8	1	100%	September 19 -27, 2017	(1) GDP forecasts are independently produced (Sept. 17). (2) Three- year forecasts of real GDP and the GDP deflator are published (Jun. 18).		Claus
		Regional		Workshop on compiling and forecasting GDP.	5	9	14	1	5	-	5	1	100%		(1) Participants identify priority areas for improving GDP compilation and forecasting (Oct. 17).	The workshop was organized in collaboration with PFTAC's Real Sector Statistics Advisor.	Claus
		Sub- regional		Workshop on compiling and forecasting GDP.					5	-	5	1	0%		(1) Participants identify priority areas for improving GDP compilation and forecasting (Apr. 18). One out of three countries produces nominal and real GDP forecasts (Apr. 19).	The workshop replaces a planned workshop on macroeconomic policy analysis. It will be organized in collaboration with PFTAC's Real Sector and Government Finance Statistics Advisors.	Claus
		Sub- regional		Workshop on forecasting fishing revenues.	5	14	19	1	5	14	19	1	0%		(1) Participants identify priority areas for improving fishing revenue forecasting and management (Feb. 18). (2) Medium-term fishing revenue projections are produced jointly by ministries of finance and marine authorities in 2 out of 9 countries (Feb. 19).	The workshop will be organized in collaboration with PFTAC's PFM Advisor.	Claus/????
		Regional		Workshop on expenditure planning for sustainable development.	5		5	1	5	-	5	1	0%		(1) Participants identify priority areas for improving medium-term expenditure planning (Nov. 17). (2) Economic and fiscal projections include demographic changes in 2 out of 8 countries (Nov. 18).	The workshop will be organized in collaboration with PFTAC's PFM Advisor and UNESCAP.	Claus
		Regional		Support and advise on econometric estimations, including of a measure of the output gap, and empirical analysis.	5	5	10	1	5	-	5	1	0%		(1) Research papers are peer reviewed (Apr. 18). (2) At least two working papers are published by Pacific central banks and/or ministries of finance (Apr. 18).	Technical assistance will be provided offsite.	Claus

Y18 Work Plan - May 2	017 to April 2018: Macroeco	nomic Mana	gement - MID-YEAR UPDATE														
					Plan	ned Inpi	uts		Update	d Inputs at No	/1						
					(in p	erson-da	ays)			ays - changes i	red)						
			Macroeconomic Programming &						resident				% of updated plan delivered at				
TA Area	Objective	Country	Analysis LogFrame Outcome Targeted	Activity	LTX	STX	Total	#	advisors	STX experts	Total	#	end-Oct	Delivery Status	Milestones	Comments	Experts
Nacroeconomic Nanagement	1. Improved macroeconomic policy	Cook	1.2 Sound medium-term macroeconomic framework	Support the use of the Cook Islands macroeconomic and	5	-	5	1	5	-	5	1	0%	March 2018			Claus
ianagement	advice to government and	ISIAIIUS	macroeconomic namework	fiscal framework.											to be used in budget preparations (idin. 17).		
	central bank management	Fiji		Develop the Fiji financial	10	-	10	1	5	-	5	1	0%	Nov 2017	(1) Consistent economic and fiscal forecasts are produced, i.e.		Claus
				programming framework to undertake debt sustainability													
				and external vulnerability											in budget preparations (Jul. 18). (3) The macroeconomic and fiscal		
				assessments.											framework is used in monetary policy settings (Apr. 18). (4) The fiscal		
															internationally comparable data, i.e. it adopts official government		
								_			<u> </u>				finance statistics (GFS) methodology (Aug. 20).		_
		PNG		Continue developing a macroeconomic and fiscal	15	-	15	2	22	-	22	2	100%				Claus
				framework.										Aug 4	produces internationally comparable data, i.e. it adopts government		
															macroeconomic and fiscal framework is used in monetary policy		
						_		_							settings (Oct. 18).		-
		RMI		Support the use of the Marshall Islands Fiscal Model (MI-FM) in	15	-	15	2	10	-	10	2	50%	May 2017; Feb 2018			Claus
				budget preparations and policy											framework (Apr. 18). (3) Quarterly Government Finance Statistics		
				analysis.											(GFS) and outturns compared to forecasts are reported on (Apr. 18).		
		Samoa		Develop the Samoa Economic	5	-	5	1	5	-	5	1	100%	Aug 3 - 7, 2017			Claus
				and Revenue Forecasting (SERF) Model to undertake debt												s s s s s s s s s s s s s s s s s s s	
				sustainability analysis and		Total Part Section Section											
				monitor cash and foreign reserves.													
		Solomon		Develop the Solomon Islands	10	-	10	2	5	-	5	1	0%	Jan 2018	(1) The Ministry of Finance's financial programming framework		Claus
		Islands		financial programming													
				frameworks to undertake debt sustainability and external													
				vulnerability assessments.													
		Tonga		Support the use of the Tonga	5	-	5	1	5	_	5	1	0%	Mar 2018	(1) The gross domestic product (GDP) forecasting framework		Claus
				macroeconomic programming			_	_				_			contiunes to be used in budget preparations (Jun. 17). (2) The Tonga		
				framework.											projection model continues to be used in budget preparations (Jun.		
		Tuvalu		Enhance the Medium-term fiscal					8	-	8	1	0%	Feb 2018	(1) Economic and fiscal forecasts are consistent (Jun. 18). (2) The		
				framework													
															18).		
		Vanuatu		Support the use of the national	5	-	5	1	10	-	10	1	100%	Aug 21 - Sep 1			Claus
				framework for revenue forecasting in budget													
				preparations and the Model of													
				the Vanuatu Economy (MOVE) to produce economic projections.													
				produce economic projections.													
				Quantify the price and inflation effects of import duty	5	-	5	1	5	-	5	1	0%	Apr 2018			Claus
				reductions.												support the implementation of	
		Desiron		Westshan on m	-	1.1	40	_					001	Married			
		Regional		Workshop on macroeconomic policy analysis.	5	14	19	1	-	-	-	-	0%				
																the IMF Institute for Capacity	
lacroeconomic	1. Improved	Samoa	1.3 Strong institutional structures for	Facilitate a cross institution	5	-	5	1	5	-	5	1	0%	Nov 2017		Development (ICD).	Claus
anagement	macroeconomic policy		macroeconomic policy making	(Ministry of Finance, Ministry for											collaboration (Apr. 18). (2) Official forecasts are produced and		
	advice to government and central bank management			Revenue, Central Bank of Samoa, Samoa Bureau of											published (Jun. 19).		
	our management			Statistics) workshop on													
			Original Plan Total Days:	forecasting and sharing data.	110	63	172	20									
			Ongolal Platt Total Days:	Hadatad Nas Tatal Day	110	05	1/3	20	130	14	144	20					
				Updated Plan Total Days:					130		144	20	J				
					L	_											
				Delivered by Oct 31:					55		55	7					
				Percentage of Revised Plan:									-				

					Diam	nod!	nputs		Undete	d Inputs at	Nov 1						
							ı-days)		" Opuate	red)							
									PFTAC resident		T. 1. 1	Number of Missions/	% of updated plan delivered	Delivery			
TA Area	Objective	Country	Outcome Targeted	Activity	LIX	SIX	Total	#	advisors	STexperts	Total	Activities	at end-Oct	Status	Milestones	Comments	Experts
ublic nancial Ianagement	1. Improved laws and effective PFM institutions	Fiji	1.1 Legal Framework enacted	Revision of Financial Instructions	0	26	26	2	0	26	26	2	0%	April 2018	Revised Fis developed by PFTAC and adopted by authorities by October 2018	Assumes parliamentary approval of PFM Act amendment FY18/H1; Involves mission and work from home	Silins
		Fiji	1.2 MoF capacity can meet enacted PFM responsibilities	MTEF Scoping Mission	0	0	0	0	8	0	8	1	0%	Jan 2018	Conduct of a Joint ADB/PFTAC MTEF scoping mission.	Working with colleagues from the ADB and WB on an ADB activity.	Neves
		Kiribati	1.2 MoF capacity can meet enacted PFM responsibilities	PEFA Self-Assessment	16	20	36	1	16	20	36	1	100%	July 20 - Aug 3	PEFA Self-Assessment completed by August 2017	With significant country ownership, reviewed by PFTAC	Neves/Narube
		Palau	1.2 MoF capacity can meet enacted PFM responsibilities	PEFA Self-Assessment	7	18	25	1	7	18	25	1	0%	Feb 2018	PEFA Self-Assessment completed Feb 2018	Developed by authorities and reviewed by PFTAC	Neves/TBA
	-	Solomon	1.1 Legal Framework enacted	Revision of Financial Instructions	0	36	36	3	0	0	0	0	0%	Move to RAP FY19	Revised Fis developed by PFTAC and adopted by authorities by July 2018	PFTAC to review draft by authorities assumed ready FY18/H1; Involves 2 missions and work from home	Mayes
		Islands	1.2 MoF capacity can meet enacted PFM responsibilities	Review TA progress and priorities with Article IV mission	0	0	0	0	6	0	6	1	100%	Sept 19 - 26	Familiarisation visit with stakeholders in the Solomon Islands.		Neves
		Timor Leste	1.2 MoF capacity can meet enacted PFM responsibilities	Expenditure Review Seminar	7	0	7	1	7	0	7	1	100%	Sep 28 - Oct 5	Familiarisation visit with stakeholders in Timor Leste in lieu of participation in the previous Expenditure Review Seminar	PFTAC participation was requested by the authorities, but later cancelled, accompanying Art IV team fulfilled similar effort.	Neves
		Tonga	1.2 MoF capacity can meet enacted PFM responsibiliti	Participation in PFM Symposium	0	0	0	0	5	0	5	1	0%	Nov 20-24, 2017	Participation in PFM Symposium	PFTAC requested to participate. PASAI and Govt of Tonga are hosting the symposium.	Marzan
		Tokelau	1.2 MoF capacity can meet enacted PFM responsibilities	PEFA Self-Assessment and update of PFM Roadmap	13	19	32	1	10	12	22	1	100%	Aug 21 - 31	PEFA Self-Assessment completed by September 2017 and PFM Roadmap updated by January 2018	Developed by authorities and reviewed by PFTAC	Neves/Uluina
	cc 2. Strengthen budget agement preparation towards more comprehensive, credible, and policy oriented budget.	Regional	1.2 MoF capacity can meet enacted PFM responsibilities	Participation in development partners' forum	28	0	28		28	0	28		0%	between May 2017 to April 2018	Technical inputs provided as required	Includes participation in development partners forum	Neves/Marzar
ublic nancial Ianagement		Fiji	2.2 More comprehensive and unified annual budget is published	Refinement of budget documents and process	11	0	11	1	0	0	0	0	0%	Cancelled	Fijian budget document continues to expand in terms of content by September 2017	Work undertaken in-house	Neves
		RMI	2.2 More comprehensive and unified annual budget is published	Refinement of budget documents and process	0	0	0	0	4	0	4	1	0%	Feb 2018	To complete a template budget document building the 2018/19 RMI Budget on the previous year document	Building on work done earlier in the year from the desk on improving the budget documentation in RMI. Mission will be alonside the fishing revenue workshop	Neves
		Regional	2.3 More credible medium-term budget framework is integrated in annual budget process	Workshop on Managing Fisheries Revenue	0	0	0	0	5	0	5	1	0%	Feb 2018	Workshop Delivered as planned.	Collaboratively with Macro advisor, ADB and PNA	Neves
		Regional	2.3 More credible medium-term budget framework is integrated in annual budget process	Workshop on Expenditure Planning & Budget Documentation	5	0	5	1	5	0	5	1	0%	Nov 6 - 10	Workshop Delivered as planned.	Collaboratively with Macro advisor, ADB, PIFS, UNESCAP	Neves

VV JIK FIdli	- 141ay 2017 to	Ahiii 5010	: Public Financial Manage	e.it (FFIVI) - IVIID-T													
							nputs ı-days)			d Inputs at red)	Nov 1						
TA Area	Objective	Country	Outcome Targeted	Activity	LTX	STX	Total	#	PFTAC resident advisors	ST experts	Total	Number of Missions/ Activities	% of updated plan delivered at end-Oct	Delivery Status	Milestones	Comments	Experts
ublic nancial lanagement	3. Improve budget execution and		3.1 Budget execution and	Development of an Internal Audit Charter	10	19	29	1	10	19	29	1	100%	May 31 - June 9	Internal Audit Charter developed by PFTAC and adopted by authorities by December 2017	One-week on-site and one-week off-site	Morrison/ Marza
	control.	Fiji	controls are strengthened	Development of internal control risk framework and audit strategy	0	20	20	1	0	20	20	1	0%	Jan-18	Risk framework and strategic audit plan developed by PFTAC and adopted by authorities by May 2018	Change in schedule requested by the authorities.	Morrison
		PNG	3.1 Budget execution and controls are strengthened	Training Needs Assessment and Internal Auditor Training	0	21	21	1	0	21	21	1	100%	Oct 2 - 13, 2017	Training completed on PFM Systems Audit of at least large departments	Low PEFA Internal Audit scores due to lack of systems-based audits.	Morrison
		Vanuatu	3.1 Budget execution and controls are strengthened	Strengthening Internal Audit	0	20	20	2	2	20	22	2	0%	November 2017	Payroll and procurement manual developed by PFTAC by mid November, 2017 2. Auditors trained by PFTAC and using manual by end of November 2017.	Builds on 2016 TA, involves on and off- site work, LTX will participate in the discussion of next year's work plans of auditors, back to back with another mission.	Prcevich/ Marza
		Regional	3.1 Budget execution and controls are strengthened	Workshop on strengthening budget execution controls	7	12	19	1	7	12	19	1	100%	Aug 28 - Sept 1	Workshop Delivered as planned.	Targets Heads of Treasury and Internal Audit	Marzan/Silins
ublic nancial Ianagement	4. Improve coverage and quality of fiscal reporting		4.1 Chart of Accounts is aligned with International Standards	Phase 2 of improving the Chart of Accounts	0	19	19	2	0	19	19	2	100%	June 26 -30 + 10 days remote	With PFTAC support, all classifications are developed and integrated into CoA and adopted by authorities by October 2017.	Phase 1 completed Feb 2017. On and off site work by STX.	Silins
		Fiji	4.2 Comprehensiveness, frequency, and quality of fiscal reports is enhanced	Implement new government accounting and reporting policies	12	0	12	2	12	0	12	2	50%	Oct 23-26, further training in Dec	Ministry staff trained by April 2018 to implement IPSAS-Cash. 2. MOE Circular for Ministries to adopt IPSAS-Cash	This will be first phase of support. After having complied at whole of government level, the MOE decided to roll out IPSAS-Cash at ministry-level reporting.	Marzan
		Nauru	4.2 Comprehensiveness, frequency, and quality of fiscal reports is enhanced	Implement IPSAS Cash Accounting	0	14	14	1	0	14	14	1	0%	April 2018	Gap analysis, action plan developed by PFTAC and adopted by authorities by March 2018 2. Stafftrained on IPSAS- Cash by April 2018	Part of PFM Roadmap	Mayes
		PNG	4.2 Comprehensiveness, frequency, and quality of fiscal reports is enhanced	Implement IPSAS Cash Accounting	0	19	19	1	0	19	19	1	0%	Late Feb 2018	Gap analysis, action plan developed by PFTAC and adopted by authorities by March 2017 2. Staff trained on IPSAS Cash by November 2017	Part of PFM Roadmap	Mayes
		Samoa	4.2 Comprehensiveness, frequency, and quality of fiscal reports is enhanced	Improve accounting frameworks on financial assets and liabilities	7	0	7	1	5	0	5	1	100%	Sep 25 - 29	PFTAC advice adopted and full IPSAS- cash compliance by authorities by November 2018; 2. Regs on Fin assets/liabilities implemented by July 2018.	Builds on FY17 TA that improved accounting framework; on and off-site work	Marzan
	T	Solomon Islands	4.2 Comprehensiveness, frequency, and quality of fiscal reports is enhanced	Implement IPSAS Cash Accounting	0	15	15	2	0	15	15	2	100%	June 5 - 16	1. MoFT staff trained on IPSAS-Cash implementation by May 2017; 2. 2016 financial report partially meets IPSAS-Cash requirements	Part of PFM Roadmap; on and off-site work	Silins
			4.1 Chart of Accounts is aligned with International Standards	Phase 2 of improving the Chart of Accounts	0	12	12	1	0	12	12	1	0%	March 2018	All required classifications are developed and integrated into new CoA and adopted by authorities by March 2018.	Phase 1 completed March 2017. Follow- up mission postponed due to reorganization in the MOF.	Silins
		Tonga	4.2 Comprehensiveness, frequency, and quality of fiscal reports is enhanced	Improve accounting and reporting frameworks	7	0	7	1	5	0	5	1	100%	Aug 1 - 4	Staff trained on IPSAS-Cash implementation by July 2017; 2. 16/17 fin statements reviewed by PFTAC and advice partially adopted by authorities by November 2017.	Continuation of 2016 TA for accounting reform	Marzan
		Vanuatu	4.2 Comprehensiveness, frequency, and quality of fiscal reports is enhanced	Scoping mission for capacity development on accounting and reporting	12	19	31	1	12	19	31	1	100%	July 3 - 12	Gap analysis, action plan developed by PFTAC and adopted by authorities by October 2017; 2. Staff trained on IPSAS application on July 2017.	Part of PFM Roadmap.	Marzan/Uluina
			4.2 Comprehensiveness, frequency, and quality of fiscal reports is enhanced	Development of Accounting Manual	0	21	21	2	5	21	26	2	50%	From October to November 2017	Accounting Manual drafted and adopted by authorities by January 2018. 2. Staff trained on the manual by October 2017.	Involves on and off-site work. LTX will join the onsite mission.	Uluinaceva/ <mark>Ma</mark>

Work Plan	ı - May 2017 to	April 2018	: Public Financial Manage	ement (PFM) - MID-Y	EAF	1											
		·				_	Inputs		Update	d Inputs at	Nov 1						
					(in p	erso	n-days)		red)		ļ					
TA Area	Objective	Country	Outcome Targeted	Activity	LTX	STX	Total		PFTAC resident advisors	STexperts	Total	Number of Missions/ Activities	% of updated plan delivered at end-Oct	Delivery Status	Milestones	Comments	Experts
Public Financial Management	5. Improve integration of	Samoa	5.2 Cashflow forecasts for all central government are more accurate and timely	Strengthening Cash Management			17	1	0	17	17	1	0%		New Cash Management Regs finalized & approved by authorities by June 2018. 2. Stafftrained in new Cash Mgmt Regs to prepare cashflow forecast by July 2017.	Builds on initial training provided in 2016. Postponed due to conflict in schedule of STX	Silins
		Solomon Islands	5.2 Cashflow forecasts for all central government are more accurate and timely	Strengthening Cash Management	0	13	13	2	0	33	33	4	60%	Completed May 1 - 12; August 2017	Cash Mgmt Guidelines finalized, approved and implemented by authorities by January 2018. 2. Staff trained by August 2017 and apply cashflow model. 3. Additional training in October-November 2017 (offsite); and 4. Onsite training and treasury reform planning.	Builds on initial training provided in 2016; Involves on and off-site work.	Silins
		Kiribati	5.4 Improved integration of asset and liability management framework	assets is improved	0	0	0	0	8	0	8	1	0%	Late April 2018	Accompanying PIMA Mission from HQ	PIMA Mission is completed	Neves
Public Financial Management	6. Strengthen identification, monitoring, and management of	Fiji	6.2 Central fiscal oversight and analysis of public corporation risks are strengthened	Identification, monitoring, and management of SOE fiscal risks	12	0	12	1	12	0	12	1	100%	May 1-12	Fiscal risk assessment and reporting framework developed by PFTAC and adopted by authorities by August 2017.	Part of PFM Roadmap.	Marzan
	fiscal risks	Niue	6.2 Central fiscal oversight and analysis of public corporation risks are strengthened	Scoping mission to improve fiscal risk analysis	11	0	11	1	11	0	11	1	0%	April 2018	Deliver seminar on fiscal risks to MoF staff. Key issues and TA needs identified and prioritized.		Marzan
		Samoa	6.2 Central fiscal oversight and analysis of public corporation risks are strengthened	Improve fiscal oversight of the financial sector and non-commercial SOEs	0	18	18	1	0	15	15	1	100%	July 10 - 17	Performance and fiscal risk indicators to monitor SOEs developed by PFTAC and adopted by authorities by October 2017.	Builds on TA on general fiscal oversight of SOEs. To be coordinated with MCM and FSS advisor	Savenaca
		Regional	6.2 Central fiscal oversight and analysis of public corporation risks are strengthened	Identification, monitoring, and management of SOE fiscal risks	0	0	0	0	0	0	0	1	0%	April 2018	Fiscal risk assessment and reporting framework developed by PFTAC by April 2018.	Work by Headquarters from PFTAC budget; changed to PIMA in Kiribati, subject to confirmation from authorities	
		Regional	6.2 Central fiscal oversight and analysis of public corporation risks are strengthened	Workshop of Fiscal Oversight of SOEs	7	12	19	1	7	12	19	1	0%	February 2018	Workshop delivered. 2. Participant countries identify gaps, next steps and TA needs	Priority for countries with a C or D PEFA score in PEFA category 9 and 10	Marzan/Colvin
				Original Plan Total Days:	172	390	562	38									
				Updated Plan Tot	al [ays	s:		197	364	561	43]				
				Delivered by C = 24		L		-	00	103	204	10					
				Delivered by Oct 31 Percentage of Revis		Diar		+	99 50%	182 50%	281 50%	19 45%					

					PI	anned In	puts		Update	d Inputs a	t Nov 1						
					(in	person-	davs)			ys - chang			% of				
					LTX	STX	Total		PFTAC resident advisors	ST			updated plan delivered	Delivery			
Area	Objective 1. Strengthen	Cook	Statistics Dept Outcome Targeted	Activity	LIX	SIX	Iotai	#	advisors	experts	Total	# 1	at end-Oct	Status	Milestones	Comments	Exp
ctor	Strengthen compilation and dissemination of data on macroeconomic and financial statistics for	Islands	1.4 Data are compiled and disseminated using the concepts and definitions of the latest manual/guide.	Review measures of primary and secondary income flows in ESS	-	-	-	-	-	23	23	1	100%	September 2017	Relative to the baseline for BOP data, current, capital, and financial accounts of the balance of payments statement are defined according to the guidelines of the BPM6 by January 2018	 Primary and secondary income flows further improved to support valid measure of GNI (January 2018) 	Robert
			Staff capacity increased through training, especially on developing source data, compilation methods, and dissemination	Build local capacity through training on ESS concepts, sources and methods											Relative to the baseline, the number of staff trained to compile and/or disseminate these statistics is adequate by January 2018	Staff further trained in ESS concepts sources and methods rebased GDP estimates (January 2018)	
			1.3 Staff capacity increased through training, especially on developing source data, compilation methods, and dissemination	Improve capacity on rebasing principles and industry-specific methods	-	21	21	1	-	21	21	1	0%	March 2018	Relative to the baseline, the number of staff trained to compile and/or disseminate these statistics is adequate [RBM NA 3.1] by March 2018	Staff trained in compiling and disseminating rebased GDP estimates (March 2018)	Andre
			1.4 Data are compiled and disseminated using the concepts and definitions of the latest manual/guide.	Assist with rebasing GDP by production using latest benchmark information											Relative to the baseline, deviations from 2008 SNA are reduced and/or eliminated [RBM NA 4.1] by March 2018	• GDP system calculations updated to reflect new base year of 2012 (March 2018) • Rebased AGDP estimates (base year 2012) compiled (March 2018)	
			1.12 Higher frequency data has been compiled and disseminated internally and/or to the public	Assist in refining the compilation process for QGDP; improve dissemination practices											Frequency of national accounts compilation and/or dissemination improves from annual to quarterly, or from quarterly to monthly [RBM NA 12.1] by June 2017	New QNA estimates are compiled within 6 months of the reference period (March 2018)	
	Fij	Fiji	1.12 Higher frequency data has been compiled and disseminated internally and/or to the public	Assist in refining new quarterly GDP estimates	5	-	5	1	5	-	5	1	100%	October- November 2017	Relative to the baseline, deviations from 2008 SNA are reduced and/or eliminated [RBM NA 4.1] by June 2018	- Quarterly estimates of GDP by production are published [June 2018] - Quality assurance of the final estimates completed [June 2018] - Commentary/analysis of QGDP release written [June 2018]	Wild
			1.20 Metadata released internally and to the public have been strengthened consistent with the dataset to enhance interpretation and analysis	Assist in production of external supporting documentation for users of quarterly GDP											Relative to the baseline, more metadata have been compiled and/or made available to users to support data analysis [RBM NA 20.1] by June 2018	Concepts, sources and methods used for the compilation of the QNA should be published (December 2018)	
			1.12 Higher frequency data has been compiled and disseminated internally and/or to the public	Assist in refining new quarterly GDP estimates	5	-	5	1	5	-	5	1	100%	May 2017	Frequency of national accounts compilation and/or dissemination improves from annual to quarterly, or from quarterly to monthly [RBM NA 12.1] by June 2018	Quarterly estimates of GDP by production are published [June 2018] Quality assurance of the final estimates completed (June 2018) Commentary/analysis of QGDP release written (June 2018)	Wild
			1.20 Metadata released internally and to the public have been strengthened consistent with the dataset to enhance interpretation and analysis	Assist in production of external supporting documentation for users of quarterly GDP											Relative to the baseline, more metadata have been compiled and/or made available to users to support data analysis [RBM NA 20.1] by December 2018	Concepts, sources and methods used for the compilation of the QNA should be published (December 2018)	
		FSM	Staff capacity increased through training, especially on developing source data, compilation methods, and dissemination	Train local staff to produce independent estimates of GDP	7	-	7	1	5	-	5	1	0%	April 2018	Relative to the baseline, the number of staff trained to compile and/or disseminate these statistics is adequate [RBM NA 3.1] by April 2019	(Back-to-back with Northern Pacific Workshop) - Staff Krained in running/processing an annual business survey (April 2018) - Staff further trained/rehearsed in existing system operations (April 2018)	Wild
			1.21 Business processes documentation for compilation and/or dissemination of macroeconomic and financial statistics is stored, accessed and regularly updated	Review and update previous BPD in line with latest system's operation											Relative to the baseline, business processes documentation has been improved by becoming adequate, stored, accessible, and/or regularly updated by April 2018	Existing documentation is reviewed by PFTAC, explained further to staff (April 2018)	
			1.15 Improved Timeliness of data made available internally and/or to the public	Improve BOP coverage and methodology	-	21	21	1	-	21	21	1	0%	December 2017	The BOP and/or IIP are consistent or reconcilable with the national accounts [RBM BP 15.1] by December 2017		STX (t
		Kiribati	1.4 Data are compiled and disseminated using the concepts and definitions of the latest manual/guide	Develop GDP by expenditure estimates	-	21	21	1	-	23	23	1	100%	July 2017	Relative to the baseline, deviations from 2008 SNA are reduced and/or eliminated [RBM NA 4.1] by August 2017	comprehensive annual GDP by production (August 2017) • Business register developed (August 2017)	McAl
	Na		1.5 Data are compiled and disseminated using the coverage and scope of the latest manual/guide	Further improve annual estimates of GDP by production alongside expenditure developments											Relative to the baseline, additional accounts/aggregates (specify) are developed to meet national data requirements and ISWGNA minimum requirements and/or recommended tables and accounts (RBM NA5.1) by August 2017	Develop unit record trade database (August 2017) Improve construction model (August 2017)	
		Nauru	1.3 Staff capacity increased through training, especially on developing source data, compilation methods, and dissemination	Build independent compilation capacity	16	-	16	1	9	-	9	1	100%	September 2017	Relative to the baseline, the number of staff trained to compile and/or disseminate these statistics is adequate [RBM NA3.1] by September 2017	collection, compiling rebased GDP estimates and dissemination of rebased GDP estimates (September 2017)	Wild
			concepts and definitions of the latest manual/guide.	Refine sources/methods; plan for a rebase											Relative to the baseline, deviations from 2008 SNA are reduced and/or eliminated [RBM NA 4.1] by September 2017	2017) Rebasing plan set out in detail (September 2017)	
			1.18 A new data set has been compiled and disseminated internally and/or to the public	Provide supplementation to produce latest GDP estimates											New national accounts statistics, as set out in the latest System of National Accounts (2008) manual, are available by October 2017	Collection of latest administrative, trade and prices data (September 2017) Compilation of 2015-16 draft estimates (September	

					PI	anned In	puts		Update	d Inputs a	t Nov 1						
					(ir	person-	days)		(person-da	ys - chang	ges in red)		% of updated				
\rea	Objective	Country	Statistics Dept Outcome Targeted	Activity	LTX	STX	Total	#	PFTAC resident advisors	ST experts	Total	#	plan delivered at end-Oct	Delivery Status	Milestones	Comments	Exp
tor	1. Strengthen compilation and dissemination of data		1.3 StaffsctsDept outcome Targeted especially on developing source data, compilation methods, and dissemination	Build independent compilation capacity	-	20	20	1	-	20	20	1	0%	February 2018		New secondary compiler (existing staff member) given basic GDP training to support the primary compiler (February 2018)	Freem
	on macroeconomic and financial statistics for decision making according to the relevant		1.18 Anew data set has been compiled and disseminated internally and/or to the public	Provide supplementation to produce latest GDP estimates											New national accounts statistics, as set out in the latest System of National Accounts (2008) manual, are available by February 2018	New estimates for 2016, plus potential revisions, completed with significant PFTAC supplementation (February 2018) Compilation of 2017 estimates significantly completed with PFTAC supplementation (February 2018)	
		PNG	Staff capacity increased through training, especially on developing source data, compilation methods, and dissemination	Train local staff to produce independent estimates of GDP	13	-	13	1	. 11	-	11	1	0%	November 2017	Relative to the baseline, the number of staff trained to compile and/or disseminate these statistics is adequate [RBM NA3.1] by February 2018	(Joint work with ABS) • Existing 5 staff trained on methodology, data collection, compilation and dissemination (by February 2018)	Wild
			1.4 Data are compiled and disseminated using the concepts and definitions of the latest manual/guide	Further review of the GDP by production system; update road map	9	-	9	1	. 9	-	9	1	0%	February 2018	Relative to the baseline, deviations from 2008 SNA are reduced and/or eliminated [RBM NA 4.1] by February 2018	(Joint work with ABS) • Review of methods and identification/implementation of improvements towards closer consistency with the 2008 SNA (February 2017)	Wild
		Regional	1.3 Staff capacity increased through training, especially on developing source data, compilation methods, and dissemination	Delivery of training to compilers from FSM, Palau and RMI	7	-	7	1	. 5	-	5	1	0%	April 2018	Relative to the baseline, the number of staff trained to compile and/or disseminate these statistics is adequate [RBM NA 3.1] by April 2019	Sub-regional multi-sector workshop for Northern Pacific building on April 2017 event	Wild
			Staff capacity increased through training, especially on developing source data, compilation methods, and dissemination	Delivery of training to compilers from Cook Islands, Kiribati, Nauru, Niue, Tokelau and Tuvalu	5	-	5	1	. 5	-	5	1	100%	October 2017	Relative to the baseline, the number of staff trained to compile and/or disseminate these statistics is adequate [RBM NA3.1] by April 2019	members not trained in FY17; likely held in Fiji	Wild
		Regional	1.20 Metadata released internally and to the public have been strengthened consistent with the dataset to enhance interpretation and analysis.	Participation in the Heads of Planning and Statistics Meeting (subsuming the Pacific Statistics Steering Committee every other year) which coordinates TA in the	3		3	1	3	-	3	1	0%	November 2017	More metadata have been compiled and/or made available to users to support data analysis [RBM NA 20.1] by January 2019	To be held in Noumea, New Caledonia, Nov 14-16 PFTAC round table update from de la Beer (GFS) / Wild	Wild
		RMI	1.21 Business processes documentation for compilation and/or dissemination of macroeconomic and financial statistics is stored, accessed and regularly updated	Review and update previous BPD in line with latest system's operation	-	21	21	1	-	21	21	1	100%	October 2017	Relative to the baseline, business processes documentation has been improved by becoming adequate, stored, accessible, and/or regularly updated by October 2017	Existing documentation is reviewed by PFTAC, explained further to staff (October 2017)	
		Samoa	1.4 Data are compiled and disseminated using the concepts and definitions of the latest manual/guide.	Further assist staff in rebasing GDP by production	14	-	14	1	. 12	-	12	1	100%	June 2017	reduced and/or eliminated [RBM NA 4.1] by December 2017	Remaining methods and/or source updates by industry are completed (December 2017) Draft results are quality assured and refined ready for discussion with key stakeholders (April 2018)	Wild
	· ·		1.20 Metadata released internally and to the public have been strengthened consistent with the dataset to enhance interpretation and analysis.	supporting documentation for users of GDP by production	14		14		- 11		- 11	-	100%	October	Relative to the baseline, more metadata have been compiled and/or made available to users to support data analysis (RBMNA 20.1] by July 2018 Relative to the baseline, deviations from 2008 SNA are	Concepts, sources and methods used for the compilation of the QNA should be published (July 2018)	Wild
			1.5 Data are compiled using the coverage and scope of the latest manual/guide	Develop GDP by expenditure estimates	14	-	14	1	- 11	-	11	1	100%	2017	reduced and/or eliminated [RBM NA 4.1] by December 2017	are completed (December 2017) • Draft results are quality assured and refined ready for discussion with key stakeholders (April 2018)	Wild
			1.20 Metadata released internally and to the public have been strengthened consistent with the dataset to enhance interpretation and analysis	Assist in production of external supporting documentation for users of GDP by production											Relative to the baseline, more metadata have been compiled and/or made available to users to support data analysis [RBMNA 20.1] by July 2018	Concepts, sources and methods used for the compilation of the QNA should be published (July 2018)	
			Staff capacity increased through training, especially on developing source data, compilation methods, and dissemination 1.9 Data are compiled and disseminated using	Staff trained further in analyzing and adjusting results Business survey processing and	15	-	15	1	15	-	15	1	0%	January 2018	compile and/or disseminate these statistics is adequate [RBM NA 3.1] by February 2018	Two staff trained further on analysis and dissemination (February 2018) Review and documentation of annual business survey	Wild
			appropriate statistical techniques, including dealing with data sources, and/or assessment and validation of intermediate data and statistical	imputation reviewed/updated											the way in which adjustments to source data are made [RBM NA 9.2] by February 2018	imputation methods (February 2018)	
			1.15 Improved Timeliness of data made available internally and/or to the public	Improvements to BOP current account	-	21	21	1	-	21	21	1	0%	December 2017	The BOP and/or IIP are consistent or reconcilable with the national accounts [RBM BP 15.1] by December 2017		STX (t
	Le	Timor- Leste	1.4 Data are compiled and disseminated using the concepts and definitions of the latest manual/guide.	Review sources and methods for GDP by production and expenditure and identify updates	-	21	21	1		1	-	-	0%	Canceled	Relative to the baseline, deviations from 2008 SNA are reduced and/or eliminated [RBM NA 4.1] by October 2017	compilation annual GDP reviewed (October 2017) - Updates to sources and methods identified and agreed with local consultant (October 2017) - Dissemination practices reviewed, improvements identified (October 2017)	
		Tonga	1.3 Staff capacity increased through training, especially on developing source data, compilation methods, and dissemination	Further training on tax data	12	-	12	1	12	-	12	1	0%	March 2018	compile and/or disseminate these statistics is adequate [RBM NA3.1] by March 2018	(To precede/follow the annual PFTAC Steering Committee meeting in Tongatapu) • Staff trained on revised tax-based GDP(P) methodology, data collection and dissemination (March 2018)	Wild
			1.4 Data are compiled and disseminated using the concepts and definitions of the latest manual/guide	Begin work to set new annual benchmarks for rebasing in 2018											reduced and/or eliminated [RBM NA 4.1] by March 2018	Analyze and appropriately utilize latest HIES and census data to form new benchmarks for 2016 (March 2018)	
			1.10 Source data are adequate for the compilation of the national accounts	Assist in obtaining new tax data and reviewing business survey											Relative to the baseline, improvements to source data used for annual estimates are made [RBM NA 10.2] by March 2018	Refine tax-based industry estimates (August 2017) Review business survey questionnaire and results and make formal recommendation regarding its future (March	

FY18 Work F	Plan - May 2017 to A	pril 2018:	: Real Sector Statistics - MID-YEAR UPDAT	TE .													
						lanned Ir				ed Inputs	at Nov 1		% of				
TA Area	Objective	Country	Statistics Dept Outcome Targeted	Activity	LTX	STX	Total	#	PFTAC resident advisors	t ST	s Total	#	updated plan delivered at end-Oct	Delivery Status	Milestones	Comments	Experts
Real Sector Statistics	1. Strengthen compilation and dissemination of data on macroeconomic and financial statistics for decision making according to the relevant internationally accepted statistical standard including	Tuvalu	1.3 Staff capacity increased through training, especially no developing source data, compilation methods, and dissemination 1.4 Data are compiled and disseminated using the concepts and definitions of the latest manual/guide	Build independent compilation capacity Refine sources/methods; plan for a rebase		21	2:	1 1		- 2	1 21	1	0%	January 2018	Relative to the baseline, the number of staff trained to compile and/or disseminate these statistics is adequate (RBM NA3.1] by January 2018 Relative to the baseline, deviations from 2008 SNA are reduced and/or eliminated (RBM NA4.1] by January 2018	New compiler given further training to foster independent GDP compilation within the NSO (January 2018) - Oraft annual benchmarks set for new base year (January 2018) - GDP system updated to reflect new benchmark year (January 2018)	Andrews
	standard including		1.18 Anew data set has been compiled and disseminated internally and/or to the public	Provide supplementation to produce latest GDP estimates											New national accounts statistics, as set out in the latest System of National Accounts (2008) manual, are available by January 2018	Assist with the compilation of GDP(P) estimates for 2015- 16 and historical revisions (January 2018)	
		Vanuatu	 Staff capacity increased through training, especially on developing source data, compilation methods, and dissemination 	Build independent compilation capacity	14	-	14	4 1	1:	2 -	12	1	100%	August 2017	Relative to the baseline, the number of staff trained to compile and/or disseminate these statistics is adequate [RBM NA 3.1] by August 2017	Two new compilers trained on revised methodology, data collection, compiling rebased GDP estimates and dissemination of rebased GDP estimates (August 2017) Returning compiler given more in-depth training on rebasing principles and procedures (August 2017)	Wild
			1.4 Data are compiled and disseminated using the concepts and definitions of the latest manual/guide	Refine sources/methods; revive CPI/GDP rebasing plans											Relative to the baseline, deviations from 2008 SNA are reduced and/or eliminated [RBM NA 4.1] by February 2018	Review use of VAT data to estimate output and IC for various industries (August 2017) - Update estimates of GFCE from GFS data (August 2017) - Review and update the own-account construction model (August 2017) - Rebase of GDP(P) and GDP(E) to 2010 (February 2018) - Balancing to reduce discrepancy values (February 2018)	
			Original Plan Total Days:		139	167	306	22						-			
				Updated Plan Total Days:					119	171	290	22]			
						Deliver	ed by	Oct 31	: 59	67	126	10					

						ned Inp				ed Inputs at				% of updated			
							Total		PFTAC resident advisors	ST experts	Total	Number of Missions/	Delivery	plan delivered			
A Area nment e ics	Objective 1. Strengthened macroeconomic and financial statistics compilation and dissemination for decision making: compilation methodologies in line with international standards for GFS	Country Cook Islands	Statistics Dept Outcome Targeted 1: Data are compiled and disseminated using appropriate statistical techniques, including to deal with data sources, and/or assessment and validation of intermediate data and statistical outputs.	Activity Refine compilation techniques for using various administrative data sources to reduce statistical discrepancies.	5	-	5	1	5		5	Activities 1	100%	at end-Oct July 3 - 7	Cook Islands National Statistics Office (CINSO) and Grown Accounts Divisions (CAD) to work with departments to reconcile discrepancies for the flows recorded in the accounting system and the asset registers. The CINSO and CAD to reconcile discrepancies that may exist in the financial balance sheet, the changes in cash balances. [RBM –GO –9.8] by December 2017.	Comments mproved data for GFS compilation and dissemination.	Exp DeLai
			1.12 Higher frequency data has been compiled and disseminated internally and/or to the public.	Compile, review and disseminate data to the IMF Statistics Department.											sector annual data, at least three-year time series. • The CINSO to produce and disseminate quarterly data for the	SFS for general government / public sector operations are compiled and disseminated on a annual/quarterly asis.	
		Fiji	1.10 Source data are adequate for the compilation of Government Finance Statistics.		12	-	12	1	12		12	1	0%	Jan 2018	July 2017. a	iource data provide sufficient detail to illow consolidation of GFS for the various evels of the general government.	DeLa
			1.12 Higher frequency data has been compiled and disseminated internally and/or to the public.	Compile, review and disseminate data to the IMF Statistics Department.												SFS for general government operations are compiled and disseminated on a innual basis.	
		FSM	1.12 Higher frequency data has been compiled and disseminated internally and/or to the public.	Compile, review and disseminate data to the IMF Statistics Department.	5	-	5	1	5		5	,	100%	Remote	Compile and disseminate annual data for budgetary central government and state governments for F16 by November 2017. a livestigate general government lelimination entries in preparation for consolidation by April 2018. [RBM—G0—12.3]	GFS for general government operations are compiled and disseminated on a annual basis.	DeL
		Nauru	using the coverage and scope of the latest manual/guide.	Compile the institutional unit table for the public sector and investigate source data for GFS compilation purposes. Mapping the national chart of	12	-	12	1	16	-	16	1	100%	Sep 22 - Oct 8	covered for GFS by December 2017. • Investigate all possible data sources for the compilation of GFS by December 2017. [RBM-GO-5.7, 5.8 and 10.2]	the institutional scope includes all significant central government nstitutional units and its associated ransactions. Bridge tables from national source data	DeLi
			using appropriate statistical techniques, including to deal with data sources, and/or assessment and validation of intermediate data and statistical outputs.	accounts (COA) to GFS.											the Finance Ministry and start the mapping to the GFSM 2014 by	o GFS classifications have been constructed and are used to compile GFS.	
		Palau	1.12 Higher frequency data has been compiled and disseminated internally and/or to the public.	Compile, review and disseminate data to the IMF Statistics Department.	5	-	5	1	5		5	-	60%	Remote		GFS for general government operations are compiled and disseminated on a annual basis.	DeL
		PNG	1.18 A new data set has been compiled and disseminated internally and/or to the public.	Assist in the verification and revisions of data compiled for GFS.	12	-	12	1	12	-	12	1	100%	Oct 16 - 27	government by April 2018. • GFS are compiled and disseminated for the general government by April 2019. [RBM – GO – 18.1]	Anew set of GFS are compiled and disseminated for the general government as recommended by the GFSM 2014 juidelines. The institutional table need o be updated to cover all statutory podies by December 2017.	DeLi
			1.12 Higher frequency data has been compiled and disseminated internally and/or to the public.	Assist in the verification and revisions of the COA mapping and associated compilation procedures for quarterly reporting.											IFMS) completed by May 2017. Verification and revisions of completed by end of December 2017. -Compilation process for completing quarterly GF5 reports and by provisions for regular revisions completed by April 2018. - GF5 for budgetary central government operations are compiled and disseminated on a quarterly basis by January 2019. [RBM – GO – 12.1]	5F5 for budgetary central government perations are compiled and disseminated on a monthly (or quarterly) asis.	
			1.15 Macroeconomic data sets used by policy-maker, have been made more intersectorally consistent (reduced discrepancies).	Prepare a reconciliation and include data for the financial balance sheet and public sector data to the monetary statistics and balance of payments.											government by April 2019.	FFS and debt are consistent or econcilable with monetary and financial statistics and external sector debt statistics.	
		RMI	1.12 Higher frequency data has been compiled and disseminated internally and/or to the public.	Compile, review and disseminate data to the IMF Statistics Department.	5	-	5	1	5		5	-	100%	Remote		GFS for general government operations are compiled and disseminated on a unnual basis.	DeL

TA Area	Objective	Country	Statistics Dept Outcome Targeted	Activity	(in pe	ed Inpurson-day	otal			d Inputs at I ys - change ST experts		Number of Missions/ Activities	Delivery Status	% of updated plan delivered at end-Oct	Milestones	Comments	Expe
ernment nce stics	1. Strengthened macroeconomic and financial statistics compilation and dissemination for decision making: compilation methodologies in line with	Samoa	1.12 Higher frequency data has been compiled and disseminated internally and/or to the public.	Compile, review and disseminate data to the IMF Statistics Department.	12		12	1	12		12	1	100%	Sept 4 - 15	Compile and disseminate annual data for budgetary central government for FY16 by November 2017. Investigate general government elimination entries and statistical discrepancies in preparation for consolidation by November 2017. [RBM—GO—12.3]	GFS for general government operations are compiled and disseminated on a annual basis.	DeLaBe
	international standards for GFS	Solomon Islands	1.12 Higher frequency data has been compiled and disseminated internally and/or to the public.	Compile, review and disseminate data to the IMF Statistics Department.	12	-	12	1	12	-	12	1	0%	Feb 2018	Compile and disseminate annual data for budgetary central government for F16 by November 2017. investigate general government elimination entries and statistical discrepancies in preparation for consolidation by April 2018. [RBM –60 –12.3]	GFS for general government operations are compiled and disseminated on a annual basis.	DeLaE
		Timor- Leste	1.9 Data are compiled and disseminated using appropriate statistical techniques, including to deal with data sources, and/or assessment and validation of intermediate data and statistical outputs.	Imbalances using various data sources to compile GFS are investigated and resolved.	-	14	14	1	-	12	12	1	0%	April 2018	Review and complete updates between various source systems to resolve discrepancies, e.g. balance sheet transactions by December 2017. - Updates to the COAI in ProClarity transparency portal to facilitate GFS compilation completed by December 2017. - Reconciliation of currency and deposits in ProClarity with the monetary statistics released by Central Bank of Timor-Leste be included in GFS quarterly report July 2017. [RBM—GO—9.8]	Statistical discrepancies and other potential indicators of problems in statistical outputs are investigated. With support of the information Technology Free balance international team.	Expert
		Tonga	1.5 Data are compiled and disseminated using the coverage and scope of the latest manual/guide. 1.9 Data are compiled and disseminated using appropriate statistical techniques, including to deal with data sources, and/or assessment and validation of intermediate data and statistical outputs.	Complete the institutional unit table for the public sector and investigate source data for GFS compilation purposes. Mapping the national chart of accounts (COA) to GFS.	12		12	1	11		11	1	100%	June 6-16	 Investigate and complete a list of all institutional units covered for GFS by September 2017. Investigate all possible data sources for the compilation of GFS by September 2017. (RBM—60 – 5.13, 5.14 and 10.3) Obtain the National COA for budgetary central government from the Finance Ministry and start the mapping to the GFSM2014 by January 2018. [RBM—60 – 5.6] 	The institutional scope includes all significant general government institutional units and its associated transactions. Bridge tables from national source data to GFS classifications have been constructed and are used to compile GFS.	DeLai
		Tuvalu	1.9 Data are compiled and disseminated using appropriate statistical techniques, including to deal with data sources, and/or assessment and validation of intermediate data and statistical outputs.	Mapping the national chart of accounts (COA) to GFS.	12	-	12	1	10	-	10	1	0%	Dec 5 -14	Review and update the COA for budgetary central government from the Finance Ministry with mapping it to GFSM 2014 by January 2018. Investigate the options of automating the annual and quarterly reporting through the COA. [RBM—GO—9.6]	Bridge tables from national source data to GFS classifications have been constructed and are used to compile GFS.	DeLa
			1.12 Higher frequency data has been compiled and disseminated internally and/or to the public.	Compile, review and disseminate data to the IMF Statistics Department.											Compile and disseminate annual data for BCG and a time series of at least three years (FY14-FY16) by January 2018. Compile and disseminate consolidated general government annual data by December 2018. (RBM-G0-12.3)	GFS for general government operations are compiled and disseminated on a annual basis.	
			1.9 Data are compiled and disseminated using appropriate statistical techniques, including to deal with data sources, and/or assessment and validation of intermediate data and statistical outputs.	Imbalances using various data sources to compile GFS are investigated and resolved.		21	21	1	•	21	21	1	0%	Nov 6 - 17	A process be initiated to reconcile currency and deposits and other financial balance sheet transactions causing data imbalances by December 2017. A reconciliation of transactions in the net investment of nonfinancial assets between various source data causing statistical discrepancies be initiated by December 2017. [RBM—60 –9.8]	Statistical discrepancies and other potential indicators of problems in statistical outputs are investigated.	Expe
			1.12 Higher frequency data has been compiled and disseminated internally and/or to the public.	Compile, review and disseminate data to the IMF Statistics Department.											 Refine and update the annual and quarterly GFS compilation process in line with GFSM 2014 guidelines and disseminate the data for the IFS by December 2017. Compile and disseminate annual data for BCG with completing the time series of the last five years (YP12-P16) by December 2017. Compile and disseminate consolidated general government annual data by December 2018. [RBM-GO-12.1 and 12.3] 	GFS for general government operations are compiled and disseminated on a annual / quarterly basis.	
		Regional	Capacity Development in GFS.	GFS methodological training, practical workgroup exercises and country data compilation.	7	17	24	1	7	13	20	1	100%	Aug 21 - 25	Workshop delivered and staff trained.	Workshop for selected PFTAC member countries to be held in Fiji. This activity will include a segment of country specific technical assistance to Kiribati.	DeLa Expe
		Regional	Capacity Development in GFS.	GFS methodological training, practical workgroup exercises and country data compilation.	9	11	20	1	9	-	9	1	0%	April 2018	Workshop delivered and staff trained.	Sub-regional Workshop for Micronesian members. Venue TBC.	DeLa Expe
			Original Plan Total Days:		120	63 1	83	15									_
				Updated Plan Total Days:		+	+	_ -	121	46	167	12					\vdash
					Deliv	ered/	by Oc	t 31:	76	13	89	6					\vdash
				Percer					63%	20%	53%	50%					

						anned In				d Inputs at Nov 1 ys - changes in red	1)						
									PFTAC resident				% of updated plan delivered at end-				
TA Area	Objective	Country	Outcome Targeted	Activity	LTX	STX	Total	#	advisors	STexperts	Total	#	Oct	Delivery Status	Milestones	Comments	Exper
e stration	1. Strengthened	Fiji	1.5 Corporate priorities and compliance better managed	Strengthen compliance risk	-	18	18	1	-	18	18	1	0%	Jan 2018	Risk based compliance improvement strategy (customs and tax integrated) institutionalized	Fiji has introduced a risk based compliance strategy which needs to be further embedded and integrated with	Aslett
tration	management and		through risk management	management											and supported by a governance framework by	which needs to be further embedded and integrated with customs.	
	governance		throughtiskinanagement												12/31/2017	customs.	
	arrangements	FSM	1.1 Reform strategy and	Strategy and governance	5	-	5	1	5	-	5	1	100%	May 2017	Reform strategy and governance framework	Review overall reform progress and support the	Shrosbree
			implementation governance	arrangements in place to											designed by and agreed to by 12/31/2018.	development of a more structured approach to reforms.	
			framework adopted and	support reform initiatives.													
			institutionalized														
		Kiribati	1.2 Organizational	Strengthen organizational	-	10	10	1	-	5	5	1	100%	Aug 22 - Sept 6	An organizational structure in place and	Kiribati has introduced a new structure with more TA	Scott
			arrangements enable more effective delivery of strategy and	design.											suitably staffed by 12/31/2017.	needed to facilitate implementation.	
			reforms														
			1.5 Corporate priorities and	Develop a risk based	_					5	5	1			Risk based compliance improvement strategy	Kiribati has introduced a new structure with the next	
			compliance better managed	compliance improvement		Ü				3					adopted by 12/31/2017.	phase of modernization linked to introducing a	
			through risk management	strategy												compliance improvement strategy.	
			1.1 Develop a high level reform	Develop a modernization		-	-			5	5	1			High level modernization plan developed and	PFTAC has provided comprehensive assistance to Kiribati	
			plan	reform plan											introduced.	and a reform plan now tracks progress	
		Niue	1.2 Organizational	Strengthen organization	5	-	5	1	5	-	5	1	0%	Nov 2017	An organizational structure in place and	Niue has accepted PFTAC recommendations to introduce	Shrosbree
			arrangements enable more	design. BTB with mission											suitably staffed by 6/30/2018.	a new structure and will require additional TA moving	
			effective delivery of strategy and reforms	Taxpayer Service Mission 2.2												forward.	
		Delevi		Charles and an arrange				Η.			—	Η.	100%	1412	Defense standard and an arrange for	Device were live from a consequence of the	Charakas
		Palau	1.1 Reform strategy and implementation governance	Strategy and governance arrangements in place to	- 1		1	1	1	-	1	1	100%	May 12	Reform strategy and governance framework designed and agreed to by 06/30/2018.	Review overall reform progress and support the development of a more structured approach to reforms.	Shrosbree
			framework adopted and	support reform initiatives.											de signed and agreed to by 00/30/2016.	Overlaps STX mission for Organization Reform below	
			institutionalized	Review overall reforms and													
				governance framework.													
			1.2 Organizational	Strengthen organizational		8	8		-	6	6			May 8 - 19	Organizational structure in place and suitably	Palau has accepted PFTAC recommendations and	McNeill
			arrangements enable more	design. BTB with Taxpayer											staffed by 12/31/2018.	implemented a function based structure	
			effective delivery of strategy and reforms	Services Mission under 2.2													
		PNG	1.1 Reform strategy and	Strategy and governance		15	15	- 1		17	17	1	100%	July 12 - 25	Strategic and modernization plan in place and	PNG has requested PFTAC assistance in renewing the	McNeill
		FNG	implementation governance	arrangements in place to	-	13	13	1		17	17	1	100%	July 12 - 23	supported by a governance structure by	strategic plan.	iviciveiii
			framework adopted and	support reform initiatives											12/31/2017		
			institutionalized														
			1.1 Reform strategy and	Strategy and governance	-		-	-	10	-	10	1	100%	Aug 15 - 25	Member of FAD Medium Term Revenue Strategy	PNG is considering undertaking a tax refrom with IMF	Shrosbree
			implementation governance	arrangements in place to											(MTRS) Mission	assistance. The MTRS was developed as a starting point.	
			framework adopted and	support reform initiatives													
			1.1&1.2 Clear reform strategy	Finalize corporate strategy				-		10	10	- 1	00/	Nov 20 - Dec 8	Corporate Strategy finalized by 6/30/2018 and	These activities will take place in line with the	McNeill
			adopted and organizational	and develop structure to								1	0,0	NOVEO DECO	the new structure incorporates a LTO, design	implemenation of an MTRS	Wichelli .
			arrangements enable the more	support delivery of reforms											unit and taxpayer services unit		
			effective delivery of reforms														
			1.3 Support functions enable	Develop an IT strategy		-	-	-		14	14	1	0%	Dec 6-19	IT strategy developed by 12/31/2018	PNG will introduce a new IT system to support	Dark
			more effective delivery of													implementation of the MTRS	
		Regional	1.5 OCO Annual Conference	Developing an alliance with	-			-				- 1	100%	May 1 - 5	Attend OCO Conference in Guam and deliver a	To support DRM, PFTAC and the OCO have entered into	Shrosbree
		Regional	1.3 OCO Allidai Colletence	the OCO to improve revenue	,		_		,	-	,	1	100%	iviay 1-5	presentation on integrated risk management.	strategic partnership to improve risk management	Sillospiee
				administration risk											8	between tax and customs departments.	
				management.													
			1.1 - 1.7 Senior Management	Management of tax	3	3	6	1	3	7	10	1	100%	Sept 18 - 20	Workshop will reemphasize the important of a	To support management development PFTAC will	Shrosbree
			Team Workshop on modern	administration strategies											reform strategy, governance, support functions	reemphasize the importance of reform, governance and	
			revenue administration (to follow PITAA Heads Meeting)	and operations improve over											and risk management in modern tax	risk management in modern tax administration.	
		RMI	1.1 Reform strategy and	Strategy and governance	2			-	2		-	1	100%	May 9 - 10	administration. Acommitment by Government to kick start	Review overall reform progress and support the	Shrosbree
		- SIVII	implementation governance	arrangements in place to	- 3		,	1	2			1	100%	110, 5-10	reforms by 30 June, 2017.	development of a more structured approach to reforms	-/iiossiee
			framework adopted and	support reform initiatives.													
			institutionalized														
		Samoa	1.5 Corporate priorities and	Further strengthen		18	18	1	-	18	18	1	0%	Nov 2018	Compliance risks identified and addressed		Aslett
			compliance better managed	compliance risk											through an evidenced based implemented	but implementation support is required	
			through risk management	management.											compliance improvement strategy by 12/31/2017.		
			1.5 Corporate priorities and	Further strengthen	12		12	- 1	7		7	1	100%	Sept 21 - 29	Compliance risks identified and addressed	Samoa introduced an Industry Partnership initiative -	Shrosbree
			compliance better managed	compliance risk	12		12	1	′		1	1	100%	3ept 21 - 25	through an evidenced based implemented	additional implementation assistance required.	Jillosbiee
			through risk management	management.											compliance improvement strategy by		
															12/31/2017.		
		Tuvalu	1.2 Organizational	Strengthen organizational	12	-	12	1	10	-	10	1	0%	Dec 2017	Organizational structure in place and suitably		Shrosbree
			arrangements enable more effective delivery of strategy and	design.											staffed by 6/30/2018.	its current structure and adopt a more functional	
			reforms													арргоасп	
		Vanuatu	1.1 Reform strategy and	Review overall reforms and	5		5	1	5		5	1	0%	Apr 2018	Successful implementation of a reform strategy	Review overall reform progress and reform governance	Shrosbree
			implementation governance	governance framework.											and governance framework to manage reforms.	framework.	
			framework adopted and														
			institutionalized					_				—					
			1.2 Multi year reform	Modernization project plan in		-				6	6	1	100%	Aug 14-19	Modernization plan leading reforms with good	Modernization project established and governance	McNeill
			implementation plan in place 1.2 Organizational	Strengthen organizational		18		-			-	1	100%	Aug 20-25	Organizational structure in place and suitably	framework in place Vanuatu recently introduced a new function based	McNeill
			arrangements enable more	design (functional structure)		18	18	1		Ь			100%	Aug 20-25	staffed by 12/31/2017.	structure under PFTAC guidance – additional TA is to	···icive/II
			effective delivery of strategy and	ocsign (iunctionarstructure)											June 0, 12/31/2017.	refine the model	
			reforms														
			1.1, 1.5 Reform implementation	Further strengthen	12	-	12	- 1	10	-	10	1	100%	July 10-19	Refrom Strategy in place/Risk based	A reform plan has been implemented and reviewed with	Shrosbree
			plan adopted/mitigation of risks	compliance risk											compliance improvement strategy	progress/a compliance improvement strategy and has	
			through a CIS	management.											institutionalized and supported by a	made some progress – TA will help institutionalize the	
															governance framework in line with TADAT	approach.	
															dimensions by 12/31/2017.		

						anned In				Inputs at Nov 1 ys - changes in re	1)						
TA Area	Objective	Country	Outcome Targeted	Activity	LTX	STX	Total	#	PFTAC resident advisors	STexperts	Total	#	% of updated plan delivered at end- Oct	Delivery Status	Milestones	Comments	Expert
nue Inistration	Strengthened core functions evidenced by an accurate taxpayer	Fiji	 2.2 Taxpayer Services initiatives to support voluntary compliance strengthened 		-	12	12	1	-	12	12	1	0%	Feb 2018	Taxpayer services strategy in place and operating at improved efficiency rates in line with TADAT dimensions by 6/30/2018.	Fiji's taxpayer services initiatives are to be consolidated under a new structure. TA will be provided to assist in the process.	Scott
	base, taxpayer services supporting voluntary compliance,		2.3 Larger proportion of taxpayers meet their filing obligations as required by law	Improve on-time filing ratios over time.	-	18	18	1		18	18	1	0%	Feb 2018	On-time filing operating at improved efficiency levels in line with TADAT dimensions by 12/31/2018	On-time filing has improved but opportunity exists to further enhance performance. Additional TA will assist to further improve business processes.	Lawrence
	improvements in filing, payment and audit activities		Review functional specifications of new IT system	Improved IT capability supports tax administration	-	•	-	-	-	S	9	1	100%	Aug 30 - Sept 5	Implementation of a new IT systm by 6/30/2010	Review FRCS IT System	Dark
	activities		2.5 Audit and other verification programs more effectively ensure completeness and accuracy of reporting	Strengthen audit capability and programs to ensure completeness and accuracy of reporting.		18	18	1	-	12	12	1	0%	Nov 27 - Dec 8	The audit function operating at improved efficiency levels in line with TADAT dimensions by 12/31/2019.	Fiji has commenced the restructuring of audit and require additional TA moving forward.	Teed
		FSM	2.3 Larger proportion of taxpayers meet their filing obligations as required by law	Improve on-time filing ratios over time.	1	9	9	1	-	É	6	1	100%	Oct 23 - Nov 3	On-time filing operating at improved efficiency levels in line with TADAT dimensions by 12/31/2019.	time filing.	Lawrence
			2.4 Larger proportion of taxpayers meet their payment obligations as required by the law	On-time payment compliance and management of arrears improves over time.	•	9	9		-	E	6		100%		On-time payment operating at improved efficiency levels in line with TADAT dimensions by 12/31/2019.		
			2.2 Taxpayer Services initiatives to support voluntary compliance strengthened	services function		14	14		-	7	7		100%		Taxpayer services strategy in place and operating at improved efficiency rates in line with TADAT dimensions by 30/06/2018.	A new taxpayer services function has been established but needs to be developed.	
		Kiribati	2.1 Integrity of the registered taxpayer base strengthened 2.2 Taxpayer Services initiatives	Strengthen the integrity of the registered taxpayer base	-	9	9	1	-	9	9	1	0%	Feb 2018	An improved and more reliable and accurate taxpayer base aligned to TADAT dimensions by 12/31/2018. Taxpayer services strategy in place and	Evidence suggests that TA is required in this area. A new taxpaver services function has been created under	Scott
			to support voluntary compliance strengthened 2.5 Audit and other verification			10	10			,	,		0%	March 2018	operating at improved efficiency levels and based on TADAT dimensions by 12/31/2018. The audit function operating at improved	A new taxpayer services function has been created under a new structure. Additional TA will be provided to guide implementation Kiribati has requested additional TA to build audit	Leano
			programs more effectively ensure completeness and accuracy of reporting	effectively detect inaccurate reporting.		10	10	Ċ			J				efficiency levels based on TADAT foundations by 12/31/2018.	capability.	
		Niue	2.2 Taxpayer Services initiatives to support voluntary compliance strengthened		5	*	5	1	5	,	5	-	0%	Nov 2017	Taxpayer services strategy in place by 6/30/2018 and aligned to TADAT dimensions.	A new structure to be implemented which will include setting up a taxpayer services component	Shrosbree
		Palau	2.2 Taxpayer Services initiatives to support voluntary compliance strengthened	services function. BTB with Organization Mission 1.2	-	15			-	10	10	-	100%	May 8 - 19	Taxpayer services strategy designed by 07/31/2017 and implemented by 12/31/2017 and aligned to TADAT dimensions.	Palau has accepted PFTAC recommendations to introduce a new function based structure and will need additional TAto build an effective taxpayer services program.	McNeill
		PNG	2.1 Integrity of the registered taxpayer base strengthened	Integrity of the registered taxpayer base strengthened.	-	15	15	1	-	-	-	-	0%	Cancelled	A reliable and accurate taxpayer base aligned to TADAT dimensions by 07/31/2018.	The current data base is corrupt - the authorities have requested PFTAC advise to rectify.	Lawrence
			2.3 Larger proportion of taxpayers meet their filing obligations as required by law	Improve on-time filing rates over time.											On-time filing operations based on TADAT dimensions with improvements by 6/30/2018.	The authorities have requested PFTAC TA to assist in improving on-time filing ratios.	
			2.4 Larger proportion of taxpayers meet their payment obligations as required by the law	On-time payment compliance and management of arrears improves over time											On-time payment operations based on TADAT dimensions with improvements by 6/30/2018.	The authorities have requested PFTAC assistance to improve poor on-time payment levels.	
		Regional	1&2 PITAA Heads Meeting - Management and core tax functions	Reviewing regional progress during 2016/17 and planning ahead.	5		5	1	5	-	5	1	100%	Sept 13 - 15	Annual PITAA Heads Meeting (Samoa)	PFTAC supporting the development of PITAA	Shrosbree
			2.5 Audit and other verification programs more effectively ensure completeness and accuracy of reporting	VAT Fraud Workshop with PITAA		8	8	1	5	7	12	1	100%	Aug 7 - 11	PICs have little awareness of VAT fraud schemes and need to understand and build capability to address tax leakage in this area.	To support VAT risk management PFTAC will facilitate a VAT fraud workshop to highlight area of risk.	Ettridge
			2.5 Audit and other verification programs more effectively ensure completeness and accuracy of reporting	Management training for senior auditors and managers.	5	-	5	1	5		5	1	0%	March 2018	PICs need to develop management skills to improve the management of the audit functions.	Upon the request of PICs PFTAC will facilitate a workshop geared towards improving audit management capability.	Shrosbree
			2.5 Audit and other verification programs more effectively ensure completeness and accuracy of reporting	Senior auditor training in the interpretation and analysis of financial statements -	-	12	12	1	-	Ş	9	1	100%	July 27 - Aug 4	PICs need to develop audit skills to interpret and analyze corporate financial statements to detect compliance anomalies.	The larger PICs have requested PFTAC training to develop skills that provide a better understanding of corporate financial statements and tax implications.	Teed

20 11 01 11 1011	- Iviay 2017 to April 20	J.D. NEVERIGE AG	ministration - MID-YEAR UI	DATE		_					_						
						lanned In n person-				Inputs at Nov 1 s - changes in red	1)						
TA Area	Objective	Country	Outcome Targeted	Activity	LTX	STX	Total	#	PFTAC resident advisors	STexperts	Total	#	% of updated plan delivered at end- Oct	Delivery Status	Milestones	Comments	Experts
nue nistration	Strengthened core functions evidenced by an accurate taxpayer	RMI	2.1 Integrity of the registered taxpayer base strengthened	Strengthen the integrity of the registered taxpayer base.	-	9	9	1	-	5	5	1	100%	Aug 28 - Sept 8	A reliable and accurate taxpayer base aligned to TADAT dimensions by 12/31/2017.	The current data base is corrupt - the authorities have requested PFTAC advise to rectify.	Lawrence
	base, taxpayer services supporting voluntary compliance,		2.2 Taxpayer Services initiatives to support voluntary compliance strengthened	Strengthen the taxpayer services function.	-	7	7		*	5	5				Taxpayer services strategy in place by 12/31/2017 and aligned to TADAT dimensions.	Additional TA required in setting up a sustainable taxpayer services program.	
	improvements in filing, payment and audit activities		2.3 Larger proportion of taxpayers meet their filing obligations as required by law	Improve on-time filing ratios over time.	-	9	9	1	-	5	5				On-time filing improvements based on TADAT dimensions in place and reflected in improvements achieved by 12/31/2017.	An environmental scan shows potential to improve on- time filing.	
			2.4 Larger proportion of taxpayers meet their payment obligations as required by the law	On-time payment compliance and management of arrears improves over time.	-	7	7		-	4	4				On-time payment improvements demonstrated and in line with TADAT dimensions by 12/31/2017.	An environmental scan shows potential to improve on- time payment of taxes	
			2.5 Audit and other verification programs more effectively ensure completeness and accuracy of reporting	Strengthen audit capability and programs to ensure completeness and accuracy of reporting.	-	15	15	1	-	15	15	1	0%	Feb 2018	The audit function operating at improved efficiency levels in line with TADAT dimensions by 12/31/2018.	RMI has a low audit skills base and requested TA to build capability.	Leano
		Samoa	2.3 Larger proportion of taxpayers meet their filing obligations as required by law	Improve on-time filing ratios over time		15	15	1	-	15	15	1	0%	Nov 27 - Dec 8	On-time filing operating at improved efficiency levels in line with TADAT dimensions and showing improvements by 6/30/2018.	The authorities have requested TA to improve on-time filling rates.	Scott
			2.4 Larger proportion of taxpayers meet their payment obligations as required by the law	On-time payment compliance and management of arrears improves over time.		15	15		-	15	15	1	0%	Feb 2018	On-time payment improvements demonstrated and in line with TADAT dimensions by 12/31/2017.	Opportunity exists to further strengthen on-time payment of taxes.	
			2.5 Audit and other verification programs more effectively ensure completeness and accuracy of reporting	Building audit capability and programs to ensure completeness and accuracy of reporting		18	18	1	-	16	16	1	0%	Nov 13-24	The audit function operating at improved efficiency levels in line with TADAT dimensions by 12/31/2018.	Building audit capability is a long term effort which will require TA moving forward.	Teed
		Tonga	2.3 Larger proportion of taxpayers meet their filing obligations as required by law	Improve on-time filing rates over time.	-	7	7	1	-	7	7	1	0%	March 2018	On-time filing operating at improved efficiency levels in line with TADAT dimensions and showing improvements by 6/30/2018.	The authorities have requested TA to improve on-time filling rates.	Lawrence
			2.4 Larger proportion of taxpayers meet their payment obligations as required by the law	On-time payment compliance and management of arrears improves over time.		9	9	1	-	9	9				The audit function operating at improved efficiency levels in line with TADAT dimensions by 12/31/2018.	Opportunity exists to further strengthen on-time payment of taxes.	
		Tonga	2.5 Audit and other verification programs more effectively ensure completeness and accuracy of reporting	Strengthen audit capability and programs to ensure completeness and accuracy of reporting.		-	-	-	-	12	12	1	100%	Aug 8 - 18	The audit function operating at improved efficiency levels in line with TADAT dimensions by 12/31/2018.	Building audit capability is a long term effort which will require TA moving forward.	Teed
		Vanuatu	2.3 Larger proportion of taxpayers meet their filing obligations as required by law	Improve on-time filing rates over time.		15	15	1	-	4	4	-	100%	Aug 26 - Sept 1	On-time filing operating at improved efficiency levels in line with TADAT dimensions and showing improvements by 12/31/2017.	Progress has been made to improve on-time filing with more work required to improve internal business processes.	McNeill
			2.4 Larger proportion of taxpayers meet their payment obligations as required by the law	On-time payment compliance and management of arrears improves over time.		15	15		-	3	3				On-time payment improvements demonstrated and in line with TADAT dimensions by 12/31/2017.	Vanuatu requested additional TA after an environmental scan showed opportunity to improve on-time payment ratios.	
				Original Plan Total Days:	78	395	473	34			•	•					
				Updated Plan Total D	ays:				83	358	441	35					
				Delivered by Oct 31:					53	149	-						
				Percentage of Revised I	Plan:				64%	42%	46%	51%					

FY18 PFTAC Workplans (Mid-Year Update) by Country

FY18 Work Pla	n - May 2017 to April 201	L8: Cook I	slands - MID-YEAR UPDATE														
					Р	Planned In	puts		Updat	ted Inputs at No	w1						
TA Area	Objective	Country	Outcome Targeted	Activity		in person-				days - changes i			% of updated plan delivered at	Delivery Status	Milestones	Comments	5
in Area Financial Sector Supervision	Develop and strengthen banking regulations in line with international standards	Country Cook Islands	1.1 Supervisors and regulations require banks to apply sound policites and processes to identify, measure, monitor and control their financial risks on a timely basis and assess their capital adequacy in relation to their risk profile. It is a supervisor and regulations require banks to have robust governance policities and processes covering among others effective board and sealor management oversight and	RBS framework enhancement program. First follow-up mission. Develop a comprehensive suite of	3	7 16		23 1				1	100%	June 2017	i) Applicable guidelines and regulations are drafted by April 2018 iii) Applicable guidelines and regulations are drafted by April 2018 iii) Applicable guidelines and regulations are finalized and formally issued. April 2019 ii) Applicable guidelines and regulations are drafted by April 2018 iii) Applicable guidelines and regulations are drafted by April 2018 iii) Applicable guidelines and regulations are finalized and formally issued. April	RBS enhancement program was initiated in PY2017. The program will provide technical assistance in key components of RBS framework- regulations; risk identification and assessment; risk rating; and supervisory action planning.	Experts Stefanou/Exp
Financial Sector Supervision	To implement a risk-based supervision (RBS) system and upgrade other supervisory processes	Cook Islands	sound control environment. 2.4 Strengthened institutional structure and operational and procedures for RBS implementation	RBS framework enhancement program. Second follow-up mission. Develop more in-depth and risk-based on-site examination assessment.	, , ,	7 16	2	23 1	10	16	26	1	0%	Feb 2018	January 19 il Risk rating model, including impact index, is developed and implemented. October 2018 ii) Risk-based supervisory action planning process developed and implemented. October 2018	Assisting with documenting on-site examination framework, on-the-job training and technical training in assessment of key bank risk areas.	Stefanou/Expe
Macroeconomic Management	Improved macroeconomic policy advice to government and central bank management	Cook Islands	1.2 Sound medium-term macroeconomic framework	Support the use of the Cook Islands macroeconomic and fiscal framework.	5	5 -		5 1	5	-	5	1	0%	March 2018	(1) The Cook Islands macroeconomic and fiscal framework continues to be used in budget preparations (Jun. 17).		Claus
Real Sector Statistics	Strengthen compilation and dissemination of data on macroeconomic and financial statistics for decision making according to the relevant internationally accepted statistical standard, including developing/improving statistical	Cookislands	1.4 Data are compiled and disseminated using the concepts and definitions of the latest manual/guide. 1.3 Staff capacity increased through training, especially on developing source data, compilation methods, and dissemination	Review measures of primary and secondary income flows in ESS Build local capacity through training on ESS concepts, sources and methods					-	23	23	1	100%	September 2017	Relative to the baseline for BDP data, current, capital, and financial accounts of the balance of payments statement are defined according to the guidelines of the BPM6 by January 2018. Relative to the baseline, the number of staff trained to compile and/or disseminate these statistics is adequate has been as a compile of the statement of the statement of the statement of statement of the statement of statement of sta	Primary and secondary income flows further improved to support valid measure of GNI (January 2018) Staff further trained in ESS concepts sources and methods rebased GDP estimates (January	Robertson
	infrastructure, source data, serviceability and/or metadata.		1.3 Staff capacity increased through training, especially on developing source data, compilation methods, and dissemination 1.4 Data are compiled and disseminated using the concepts and definitions of the latest manual/guide	Improve capacity on rebasing principles and industry-specific methods Assist with rebasing GDP by production using latest benchmark information		- 21	2	21 1	_	21	21	1	0%	March 2018	Relative to the baseline, the number of stafftrained to compile and/or disseminate these statistics is adequate [RBM NA 3.1] by March 2018 Relative to the baseline, deviations from 2008 SNA are reduced and/or eliminated [RBM NA 19] warch 2018	- Stafftrained in compiling and disseminating rebased GDP estimates (March 2018) - GDP system calculations updated to reflect new base year of 2012 (March 2018)	Andrews
			1.12 Higher frequency data has been compiled and disseminated internally and/or to the public	Assist in refining the compilation process for QGDP; improve dissemination practices	_										Frequency of national accounts compilation and/or dissemination improves from annual to quarterly, or from quarterly to monthly [RBM NA 12.1] by time 2017	Rebased AGDP estimates (base year 2012) compiled (March 2018) New QNA estimates are compiled within 6 months of the reference period (March 2018)	
Government Finance Statistics	Strengthened macroeconomic and financial statistics compilation and dissemination for decision making; compilation methodologis in line with international standards for GFS	Cook Islands	1.9 Data are compiled and disseminated using appropriate statistical techniques, including to deal with data sources, and/or assessment and validation of intermediate data and statistical outputs.	for using various administrative data sources to reduce		5 -		5 1	5		5	1	100%	July 3 - 7	"Cook Islands National Statistics Office (CNSO) and Crown Account Divisions (CND) to work with departments to reconcile discrepancies for the flow reconcile discrepancies for the flow resulting system and sea sea for ingice and the properties of the CNDO and CAD to reconcile discrepancies that may east in the financial balance sheet, the changes in cash balances. [RMM—GO—9.8] by December 2017.	Improved data for GFS compilation and dissemination.	DeLaBeer
			1.12 Higher frequency data has been compiled and disseminated internally and/or to the public.	Compile, review and disseminate data to the IMF Statistics Department.											The CINSO to compile and disseminate consolidated public sector annual data, at least three-year time series. The CINSO to produce and disseminate quarterly data for the International Financial Statistics (IFS) by December 2017. [RBM—GO—12.3]	GFS for general government / public sector operations are compiled and disseminated on a annual/quarterly basis.	
				Original Plan Total Days:	24	1 53	77	5									
					_	ted Pla		_	27	76	103	6	1				
					Spua	uiia	104	Days	27	,,,	103	- 0	1				
					D	Delivere	d by C	Oct 31:	22	39	61	3	Ì				
				Pe		ge of R				51%	59%	50%					

						anned Inpu person-da				ed Inputs at No lays - changes i							
TA Area	Objective	Country	Outcome Targeted	Activity	LTX	STX	Total	,,	PFTAC resident advisors	STexperts	Total		% of updated plan delivered at end-Oct	Delivery Status	Milestones	Comments	Expert
nancial Sector pervision	Dewelop and strengthen banking regulations in line with international standards	Fiji	1.1 Supervisors and regulations require banks to apply sound policies and processes to identify, measure, monitor and control their financial risks on a timely basis and assess their capital adequacy in relation to their risk profile	Assistance with finalizing draft Credit Union legislation and by- laws	-	12	12	1	-	7	7	1	0%	April 2018	i) Credit Union legislation and by-laws finalized and Issued. April 2019	Continuation of work on developing credit union supervision undertaken by PFTAC with the RBF.	Expert
acroeconomic anagement	Improved macroeconomic policy advice to government and central bank management	Fiji	1.2 Sound medium-term macroeconomic framework	Develop the Fiji financial programming framework to undertake debt sustainability and external vulnerability assessments.	10	,	10	1	5	-	5	1	0%	Nov 2017	ILI Consistent economic and fiscal forecasts are produced, i.e. methodologys is developed to map data between calendar and fiscal years (Jan. 1.8). [2] The macroeconomic and fiscal frameworks used in budget preparations (Jul. 1.8). [3]) The macroeconomic and fiscal framework is used in monetary policy settings (Jul. 1.8). [4] The fiscal sector in the macroeconomic and fiscal framework from the monetary policy settings (Jul. 1.8). [4] The fiscal sector in the macroeconomic and fiscal framework produces internationally comparable data. Le. It adopts official government finance statistics (GFS) methodology (Jug. 20).		Claus
olic Financial nagement	1.1 Legal Framework enacted	Fiji	1.1 Legal Framework enacted	Revision of Financial Instructions	0	26	26	2	0	26	26	2	0%	April 2018	Revised Fis developed by PFTAC and adopted by authorities by October 2018	Assumes parliamentary approval of PFM Act amendment FY18/H1; Involves mission and work from home	Silins
	1.2 MoF capacity can meet enacted PFM responsibilities	Fiji	1.2 MoF capacity can meet enacted PFM responsibilities	MTEF Scoping Mission	0	0	0	0	8	0	8	1	0%	Jan 2018	Conduct of a Joint ADB/PFTAC MTEF scoping mission.	Working with colleagues from the ADB and WB on an ADB activity.	Neves
olic Financial nagement	2.2 More comprehensive and unified annual budget is published	Fiji	2.2 More comprehensive and unified annual budget is published	Refinement of budget documents and process	11	0	11	1	0	0	0	0	0%	Cancelled	Fijian budget document continues to expand in terms of content by September 2017	Work undertaken in-house	Neves
blic Financial	Improve budget execution and control.	Fiji	3.1 Budget execution and controls are strengthened	Development of an Internal Audit Charter	10	19	29	1	10	19	29	1	100%	May 31 - June 9	Internal Audit Charter developed by PFTAC and adopted by authorities by December 2017	One-week on-site and one-week off-site	Morriso Marzan
magement	condu.			Development of internal control risk framework and audit strategy	0	20	20	1	0	20	20	1	0%	Jan-18	Risk framework and strategic audit plan developed by PFTAC and adopted by authorities by May 2018	Change in schedule requested by the authorities.	Morriso
blic Financial anagement	4. Improve coverage and quality of fiscal reporting	Fiji	4.1 Chart of Accounts is aligned with International Standards	Phase 2 of improving the Chart of Accounts	0	19	19	2	0	19	19	2	100%	June 26 -30 + 10 days remote	With PFTAC support, all classifications are developed and integrated into CoA and adopted by authorities by October 2017.	Phase 1 completed Feb 2017. On and off-site work by STX.	Silins
			4.2 Comprehensiveness, frequency, and quality of fiscal reports is enhanced	Implement new government accounting and reporting policies	12	0	12	2	12	0	12	2	50%	Oct 23-26, further training in Dec	Ministry staff trained by April 2018 to implement IPSAS- Cash. 2. MOE Circular for Ministries to adopt IPSAS-Cash	This will be first phase of support. After having complied at whole of government level, the MOE decided to roll out IPSAS-Cash at ministry-level reporting.	Marzan
iblic Financial anagement	Strengthen identification, monitoring, and management of fiscal risks	Fiji	6.2 Central fiscal oversight and analysis of public corporation risks are strengthened	Identification, monitoring, and management of SOE fiscal risks	12	0	12	1	12	. 0	12	1	100%	May 1-12	Fiscal risk assessment and reporting framework developed by PFTAC and adopted by authorities by August 2017.	Part of PFM Roadmap.	Marzan
al Sector atistics	Strengthen compilation and dissemination of data on macroeconomic and financial statistics for decision making according to the relevant internationally accepted statistical		1.12 Higher frequency data has been compiled and disseminated internally and/or to the public	Assist in refining new quarterly GDP estimates	5	-	5	1	5	-	5	1	100%	October- November	Relative to the baseline, deviations from 2008 SNA are reduced and for eliminated [RBM NA 4.1] by June 2018	Quarterly estimates of GDP by production are published (June 2018) Quality assurance of the final estimates completed (June 2018) Commentary/analysis of QGDP release written (June 2018)	Wild
	standard, including developing/improving statistical infrastructure, source data,	-	1.20 Metadata released internally and to the public have been strengthened consistent with the dataset to enhance interpretation and analysis	Assist in production of external supporting documentation for users of quarterly GDP											Relative to the baseline, more metadata have been compiled and/or made available to users to support data analysis [RBM NA 20.1] by June 2018	Concepts, sources and methods used for the compilation of the QNA should be published (December 2018)	
	serviceability and/or metadata.	Fiji	1.12 Higher frequency data has been compiled and disseminated internally and for to the public	Assist in refining new quarterly GDP estimates	5	-	5	1	5	-	5	1	100%	May 2017	Frequency of national accounts compilation and/or dissemination improves from annual to quarterly, or from quarterly to monthly [RBM NA 12.1] by June 2018	Quarterly estimates of GDP by production are published (June 2018) Quality assurance of the final estimates completed (June 2018) Commentary/analysis of QGDP release written (June 2018)	Wild
			1.20 Metadata released internally and to the public have been strengthened consistent with the dataset to enhance interpretation and analysis	Assist in production of external supporting documentation for users of quarterly GDP											Relative to the baseline, more metadata have been compiled and/or made available to users to support data analysis [RBM NA 20.1] by December 2018	Concepts, sources and methods used for the compilation of the QNA should be published (December 2018)	

iovernment	1. Strengthened macroeconomic		1.10 Source data are adequate for the												Reconcile grants / transfers between levels of	Source data provide sufficient detail to allow	DeLaBeer
nance Statistics	and financial statistics compilation and dissemination for decision making: compilation methodologies in line with international standards for GFS	Fiji	compilation of Government Finance Statistics.		12		12	1	12 12	-	12		1 0%	Jan 2018	government by July 2017. Reconcile and validate the loan transactions between general government units and its associated interest expenser / revenue cost for elimination by October 10.7. Finalize estimates for local government data breaks in preparation for consolidation by December 2017. [RBM – GO – 10.7]	consolidation of GFS for the various levels of the general government.	
			1.12 Higher frequency data has been compiled and disseminated internally and/or to the public.	Compile, review and disseminate data to the IMF Statistics Department.											Produce a monthly GS7 seport in line with the "State of the Nations Report" for RGE by Spetember 2017 and disseminate for inclusion in the IFS. - Compile and disseminate annual data for RGG fpr 14,15 8, 16 by November 2017. - Compile and disseminate annual data for RGG fpr 14,15 good for the RGG flow for the RGG flow for the RGG flow flow flow flow flow flow flow flow	GFS for general government operations are compiled and disseminated on a annual basis.	
evenue Iministration	Strengthened revenue administration management and governance arrangements	Fiji	1.5 Corporate priorities and compliance better managed through risk management	Strengthen compliance risk management		18	18	1	-	18	18	:	1 0%	Jan 2018	Risk based compliance improvement strategy (customs and tax integrated) institutionalized and supported by a governance framework by 12/31/2017.	Fiji has introduced a risk based compliance strategy which needs to be further embedded and integrated with customs.	Aslett
evenue dministration	Strengthened core functions evidenced by an accurate taxpayer base, taxpayer services supporting	Fiji	2.2 Taxpayer Services initiatives to support voluntary compliance strengthened	Strengthen the taxpayer services function.	-	12	12	1	-	12	12	:	1 0%	Feb 2018	Taxpayer services strategy in place and operating at improved efficiency rates in line with TADAT dimensions by 6/30/2018.	Fiji's taxpayer services initiatives are to be consolidated under a new structure. TA will be provided to assist in the process.	Scott
	voluntary compliance, improvements in filing, payment and audit activities		2.3 Larger proportion of taxpayers meet their filing obligations as required by law	Improve on-time filing ratios over time.		18	18	1	-	18	18	:	1 0%	Feb 2018	line with TADAT dimensions by 12/31/2018	On-time filing has improved but opportunity exists to further enhance performance. Additional TA will assist to further improve business processes.	
			Review functional specifications of new IT system	Improved IT capability supports tax administration	-		-	-	-	9	9	:	1 100%	Aug 30 - Sept 5	Implementation of a new IT systm by 6/30/2010	Review FRCS IT System	Dark
			2.5 Audit and other verification programs more effectively ensure completeness and accuracy of reporting	Strengthen audit capability and programs to ensure completeness and accuracy of reporting.		18	18	1	-	12	12		1 0%	Nov 27 - Dec 8	The audit function operating at improved efficiency levels in line with TADAT dimensions by 12/31/2019.	Fiji has commenced the restructuring of audit and require additional TA moving forward.	Teed
				Original Plan Total Days:	77	162	239	19					_				
					Updated	l Plan To	tal Days	:	69	160	229	20)				
						B. P			20		0.5	8					+
							red by (Revised			47 29%	85 37%	_					

upervision re	Objective 1. Develop and strengthen banking																
inancial Sector 1.					((in person-da	iys)		(person	n-days - changes in re	ed)		% of updated				
upervision re		Country	Outcome Targeted	Activity	LTX	STX	Total	#	PFTAC resident advisors	STexperts	Total	#	plan delivered at end-Oct	Delivery Status	Milestones	Comments	Expert
	regulations in line with international standards	FSM	1.1 Supervisors and regulations require banks to apply sound policies and processes to identify, measure, monitor and control their financial risks on a timely basis and assess their capital adequacy in relation to their risk profile 1.2 Supervisors and regulations require banks to have robust governance policies and processes covering among others effective board and senior management oversight and sound	Follow up mission from the Regional Workshop on Banking Legislation and Prudential Standards - Postponed until FY19	5	12	17	1			-	-	0%	Postponed until FY19 May 2018	(i) Applicable guidelines and regulations are drafted. April 2018 (ii) Applicable guidelines and regulations are drafted. April 2018	Workshop to review and establish revision plan for banking legislation and prodential standards, held in July 2017. Follow up with bilateral missions to each country to follow-up on and progress reform. First follow-up.	Stefanou Expert
upervision si	2. To implement a risk-based supervision (RBS) system and upgrade other supervisory processes	FSM	control environment. 2.6 Supervisors have sufficient capacity to effectively implement risk-based supervision and other supervisory processes.	Provide training to supervisors on supervision and assessment of banking key risk areas - Postponed until FY19	-	12	12	! 1	-	-	-	-	0%	Postponed until FY19 May 2018	Atraining program is designed and delivered to supervisors	Training is the assessment of credit risk, operational risk, liquidity risk, market risk and investment risk. Training mission to be followed up in 2019 with on-site examination on-the-job training.	Expert
tatistics di m st ai ir st di	Strengthen compilation and dissemination of data on macroeconomic and financial statistics for decision making according to the relevant internationally accepted statistical standard, including developing/improving statistical infrastructure, source data, serviceability and/or metadata	FSM	1.3 Staff capacity increased through training, especially on developing source data, compilation methods, and dissemination 1.21 Business processes documentation for compilation and/or dissemination of macroeconomic and financial statistics is stored, accessed and regularly updated	Train local staff to produce independent estimates of GDP grade and update previous BPD in line with latest system's operation	7	-	7	, 1	. 5		5	1	0%	April 2018	Relative to the baseline, the number of staff trained to compile and/or disseminate these statistics is adequate [RBM NA 3.1] by April 2019 Relative to the baseline, business processes documentation has been improved by becoming adequate, stored, accessible, and/or regularly updated by April 2018	Back-to-back with Northern Pacific Workshop) **Stafftrained in running/processing an annual business survey (April 2018) **Stafftruther trained/reheared in existing system operations (April 2018) **Existing documentation is reviewed by PFTAC, explained further to staff (April 2018)	Wild
			1.15 Improved Timeliness of data made available internally and/or to the	Improve BOP coverage and methodology	-	21	21	1	-	21	21	1	0%	December 2017	The BOP and/or IIP are consistent or reconcilable with the national accounts [RBM BP 15.1] by December 2017		STX (tbc)
inance co tatistics di	Strengthened macroeconomic and financial statistics compilation and dissemination for decision making: compilation methodologies in line with international standards for GFS	FSM	1.12 Higher frequency data has been compiled and disseminated internally and/or to the public.	Compile, review and disseminate data to the IMF Statistics Department.	5	-	5	. 1	. 5	-	5	-	100%	Remote	*Compile and disseminate annual data for budgetary central government and state governments for F716 by November 2017. *Investigate general government elimination entires in preparation for consolidation by April 2018. [RBM—GO— 12.3]	GFS for general government operations are compiled and disseminated on a annual basis.	DeLaBee
dministration	Strengthened revenue administration management and governance arrangements	FSM	1.1 Reform strategy and implementation governance framework adopted and institutionalized	Strategy and governance arrangements in place to support reform initiatives.	5	-	5	1	. 5	-	5	1	100%	May 2017	Reform strategy and governance framework designed by and agreed to by 12/31/2018.	Review overall reform progress and support the development of a more structured approach to reforms.	Shrosbre
dministration e	2. Strengthened core functions evidenced by an accurate taxpayer base, taxpayer services supporting	FSM	2.3 Larger proportion of taxpayers meet their filing obligations as required by law	Improve on-time filing ratios over time.	-	9	g		-	6	6		100%		On-time filing operating at improved efficiency levels in line with TADAT dimensions by 12/31/2019.	An environmental scan shows potential to improve on-time filing.	Lawrence
in	voluntary compliance, improvements in filing, payment and audit activities		2.4 Larger proportion of taxpayers meet their payment obligations as required by the law 2.2 Taxpayer Services initiatives to support voluntary compliance	On-time payment compliance and management of arrears improves over time. Strengthen the taxpayer services function		9	9	1	-	6	6	1	100%	Oct 23 - Nov 3	On-time payment operating at improved efficiency levels in line with TADAT dimensions by 12/31/2019. Taxpayer services strategy in place and operating at improved efficiency rates in line with TADAT dimensions by 30/06/2018.	An environmental scan shows potential to improve on-time payment of taxes. A new taxpayer services function has been established but needs to be developed.	
			strengthened												line with IADA1 dimensions by 30/06/2018.	de developed.	
				Original Plan Total Days:	22			7					1				-
					updated	d Plan Tot	aı Days:		15	40	55	4					

						lanned Inpi				d Inputs at N ays - changes							
							Total		PFTAC resident				% of updated plan delivered	Delivery			
TA Area Financial Sector Supervision	Objective 1. Develop and strengthen banking regulations in line with international standards	Country Kiribati	Outcome Targeted 1.1 Supervisors and regular tions require banks to apply sound policies and processes to identify, measure, monitor and control their financial risks on a timely basis and assess their capital adequacy in relation to their risk orofile	Activity Assistance with developing credit union supervision	LTX	STX	16	1	advisors -	ST experts	Total	1	at end-Oct	November 2017	Milestones i) Credit union supervision training delivered to supervisors ii) Supervision development and TA plan established	Comments Continuation of work on developing credit union supervision undertaken by PFTAC.	Experts Expert
Public Financial Management	Improved laws and effective PFM institutions	Kiribati	1.2 MoF capacity can meet enacted PFM responsibilities	PEFA Self-Assessment	16	20	36	1	16	20	36	1	100%	July 20 - Aug 3	PEFA Self-Assessment completed by August 2017	With significant country ownership, reviewed by PFTAC	Neves/Naru
ublic Financial Management	5. Improve integration of asset and liability management framework	Kiribati	5.4 Improved integration of asset and liability management framework	Disclosure and management of state assets is improved	0	0	0	0	8	0	8	1	0%	Late April 2018	Accompanying PIMA Mission from HQ	PIMA Mission is completed	Neves
Real Sector Statistics	Strengthen compilation and dissemination of data on macroeconomic and financial statistics for decision making according to the relevant internationally accepted statistical standard, including developing/improving statistical infrastructure, source data, serviceability and/or metadata.	Kiribati	1.4 Data are compiled and disseminated using the concepts and definitions of the latest manual/guide 1.5 Data are compiled and disseminated using the coverage and scope of the latest manual/guide	Develop GDP by expenditure estimates Further improve annual estimates of GDP by production alongside expenditure developments	-	21	21	1		23	23	1	100%	July 2017	Relative to the baseline, deviations from 2008 SMA are reduced and/or eliminated (RBM NA 4.1) by August 2017 Relative to the baseline, additional accounts/aggregates (specify) are developed to meet national data requirements and SWGNA minimum requirements and/or recommended tables and accounts (RBM NA 5.1) by August 2017	-WIT data processed and used to compile more comprehensive annual GDP by production (August 2017) - Business register developed (August 2017) - Develop unit record trade database (August 2017) - Improve construction model (August 2017)	McAllister t
evenue dministration	Strengthened revenue administration management and governance arrangemen	Kiribati	1.2 Organizational arrangements enable more effective delivery of strategy and reforms	Strengthen organizational design.	-	10	10		-	5	5				An organizational structure in place and suitably staffed by 12/31/2017.	Kiribati has introduced a new structure with more TA needed to facilitate implementation.	Scott
	Poternauer anoughmen		1.5 Corporate priorities and compilance better managed through risk management	Develop a risk based compliance improvement strategy	-	8	8	1	-	5	5	1	100%	Aug 22 - Sept 6	Risk based compliance improvement strategy adopted by 12/31/2017.	Kiribati has introduced a new structure with the next phase of modernization linked to introducing a compliance improvement strategy.	
			1.1 Develop a high level reform plan	Develop a modernization reform plan		-	-			5	5				High level modernization plan developed and introduced.	PFTAC has provided comprehensive assistance to Kiribati and a reform plan now tracks progress	
Revenue Administration	Strengthened core functions evidenced by an accurate taxpayer base, taxpayer services supporting	Kiribati		Strengthen the integrity of the registered taxpayer base	1	9	9		-	9	9	1			An improved and more reliable and accurate taxpayer base aligned to TADAT dimensions by 12/31/2018.	Evidence suggests that TA is required in this area.	Scott
	voluntary compliance, improvements in filing, payment and audit activities		2.2 Taxpayer Services initiatives to support voluntary compliance strengthened	Strengthen the taxpayer services function.	-	7	7	1	-	7	7		0%	Feb 2018	Taxpayer services strategy in place and operating at improved efficiency levels and based on TADAT dimensions by 12/31/2018.	A new taxpayer services function has been created under a new structure. Additional TA will be provided to guide implementation	
			2.5 Audit and other verification programs more effectively ensure completeness and accuracy of reporting	Audit and other initiatives effectively detect inaccurate reporting.	-	10	10	1	-	5	5	1	0%		The audit function operating at improved efficiency levels based on TADAT foundations by 12/31/2018.	Kiribati has requested additional TA to build audit capability.	Leano
				Original Plan Total Days:	16	101	117	6									
					Updated	Plan To	tal Days:		24	95	119	7					
						De	livered b	y Oct 31	16	58	74	3					

Improve coverage and quality of fiscal reporting A improve coverage and quality of fiscal reporting A comprehensiveness, requency, and quality of fiscal reporting reports is reshaused quality of fiscal reporting reports in evaluated and submitted and statistics of a decision making according to the relevant internationally according to the relevant international proposed distinct international pro	FY18 Work	Plan - May 2017 to April	2018: Naur	u - MID-YEAR UPDATE														
TALIVE Objective Country Outcome Targeted Activity Outcome Targeted Activity Outcome Targeted Activity of Statistics of Country Outcome Targeted Activity Outcome Targeted Activity Outcome Targeted Outcome Targe											-							
A limptive coverage and quality of blank against the service of the process of proving and the proving of the p	TA Area	Objective	Country	Outcome Targeted	Activity	LTX	STX	Total			ST experts	Total	#	delivered at end-	Delivery Status	Milestones	Comments	Experts
discemination of data on making according to the relevant international yeacepted statistical standards, including the concepts and edistining the complete and discemination of the public standards, including the concepts and edistining the edition of the concepts and edistining the edition of the concepts and edition the edition of the edition of the edition of the edition that the edition of the	Financial		Nauru			0	14	14	1	0	14	14	1	0%	April 2018	PFTAC and adopted by authorities by March 2018 2. Staff trained on IPSAS-Cash	Part of DEM Poadman	Mayes
Internationally accepted statistical standard, inducting developing/improving statistical infrastructure, source data, send ceability and/or metadata. Service ability and/or metadata. Statistics Government international standards for GFS Compilation and disseminated internal induction and disseminated or international standards for GFS Compilation purposes. Statistics International standards for GFS International stan		dissemination of data on macroeconomic and financial statistics for decision making	Nauru	training, especially on developing source data, compilation methods, and												stafftrained to compile and/or disseminate these statistics is adequate	methodology, data collection, compiling rebased GDP estimates and dissemination of rebased GDP estimates	Wild
Service a bility and/or metada ta. 1.18. Anew data set has been compiled and disseminated internally and/or to the bublic Government Incompleted and completed and disseminated internally and for to the bublic Sometiment Incompleted and completed and disseminated internally and for to the bublic Statistics of the completed and dissemination for decision making: compilation and dissemination for decision making: compilation and dissemination for decision making: compilation and disseminated internally and disseminated internally and disseminated internally and disseminated internally and dissemination for decision making: compilation and disseminated using appropriate statistical extensional control of decision making: compilation and disseminated using appropriate statistical extensional control of decision making: compilation of dissemination of intermediate data and statistical outputs: 1.5 Data are compiled and disseminated with data sources for decision making: compilation of dissemination of decision making: compilation defision distribution and disseminated with a disseminated with a distribution of decision making: compilation defision distribution and disseminated with a distribution and disseminated with a distribution of decision making: compilation defision distribution and disseminated with a distribution of decision making: compilation defision distribution and disseminated with a distribution of decision making: compilation decision making: com		internationally accepted statistical standard, including developing/improving statistical		using the concepts and definitions of the		16	-	16	1	9	-	9	1	100%	September 2017	2008 SNA are reduced and/or eliminated	(September 2017) • Rebasing plan set out in detail	
Finance and financial statistics compilation and dissemination for compilation and dissemination for compilation and dissemination for methodologies in line with international standards for GFS 1.9 Data are compiled and disseminated Mapping the national chart of using appropriate statistical techniques, accounts (COA) to GFS. And/or assemination will desire and statistical outputs. Diagnosis of the public score data for GFS of GFS of GFS of GFS outpilation purposes. 1.9 Data are compiled and disseminated Mapping the national chart of using appropriate statistical techniques, accounts (COA) to GFS. And/or assemination will disseminated outputs. Diagnosis of the public score data for GFS of the public score data for GFS or publ				and disseminated internally and/or to												out in the latest System of National Accounts (2008) manual, are available by	and prices data (September 2017) • Compilation of 2015-16 draft estimates	
1.3 Data are compiled and disseminated Mapping the national chart of using appropriate statistical techniques, accounts (COA) to GFS. unduling to deal with data sources, and/or assessment and willdation of intermediate data and statistical outputs. Original Plan Total Days: 28 14 42 3 Updated Plan Total Days: 25 14 39 3 Delivered by Oct 31: 25 - 25 2	Finance	and financial statistics compilation and dissemination for decision making: compilation methodologies in line with	Nauru	using the coverage and scope of the	table for the public sector and investigate source data for							15		100%	S 22 O-10	institutional units covered for GFS by December 2017. • Investigate all possible data sources for the compilation of GFS by December 2017.	significant central government institutional units and its associated transactions.	DeLaBeer
Updated Plan Total Days: 25 14 39 3 Delivered by Oct 31: 25 - 25 2		international standards for GFS		using appropriate statistical techniques, including to deal with data sources, and/or assessment and validation of intermediate data and statistical		12		12	1	16	-	16	1	100%	Sep 22 - Urt 8	central government from the Finance Ministry and start the mapping to the GFSM 2014 by December 2017. [RBM—GO	GFS classifications have been constructed and are used to compile GFS.	
Delivered by Oct 31: 25 - 25 2					Original Plan Total Days:	28	14	42	3									
						Updated	Plan Tot	al Days		25	14	39	3					
							D-II-		0-4-24	25		25	-					
						Dorce				100%	- 0%	64%	67%	-				

	1				(ii	n person-day	ys)		(person	-days - changes in	red)						
TA Area	Objective	Country	Outcome Targeted	Activity	LTX	STX	Total	#	PFTAC resident advisors	ST experts	Total	#	% of updated plan delivered at end-Oct	Delivery Status	Milestones	Comments	Experts
lanagement	Strengthen identification, monitoring, and management of fiscal risks	Niue	6.2 Central fiscal oversight and analysis of public corporation risks are strengthened	Scoping mission to improve fiscal risk analysis	11	0	11	1	11	0	11	1	0%	April 2018	Deliver seminar on fiscal risks to MoF staff. Key issues and TA needs identified and prioritized.		Marzan
	Strengthen compilation and dissemination of data on macroeconomic and financial statistics for decision making	Niue	1.3 Staff capacity increased through training, especially on developing source data, compilation methods, and dissemination	Build independent compilation capacity											Relative to the baseline, the number of staff trained to compile and/or disseminate these statistics is adequate [RBM NA 3.1] by February 2018	New secondary compiler (existing staff member) given basic GDP training to support the primary compiler (February 2018)	Freeman
tatistics	according to the relevant internationally accepted statistical standard, including developing/improving statistical infrastructure, source data, serviceability and/or metadata.		1.18 A new data set has been compiled and disseminated internally and/or to the public	Provide supplementation to produce latest GDP estimates	-	20	20	1		20	20	1	0%	February 2018	New national accounts statistics, as set out in the latest System of National Accounts (2008) manual, are available by February 2018	New estimates for 2016, plus potential revisions, completed with significant PFTAC supplementation (February 2018) Compilation of 2017 estimates significantly completed with PFTAC supplementation (February 2018)	
dministration	Strengthened revenue administration management and governance arrangements	Niue	1.2 Organizational arrangements enable more effective delivery of strategy and reforms	Strengthen organization design. BTB with mission Taxpayer Service Mission 2.2	5	-	5	1	5	-	5	1	0%	Nov 2017	An organizational structure in place and suitably staffed by 6/30/2018.	Niue has accepted PFTAC recommendations to introduce a new structure and will require additional TA moving forward.	Shrosbree
dministration	2. Strengthened core functions evidenced by an accurate taxpayer base, taxpayer services supporting voluntary compliance, improvements in filing, payment and audit activities			Strengthen the taxpayer services function. BTB with Organization Mission 1.2	5	1	5	1	5	-	5	1	0%	Nov 2017		A new structure to be implemented which will include setting up a taxpayer services component	
				Original Plan Total Days:	21	20	41	3					_				
					Updated	Plan Tot	al Days:		21	20	41	3					

					Pla	nned Inp	uts		Updat	ed Inputs at Nov	1		% of				
					(in	person-d	ays)		(person-	days - changes in i	red)		updated				
TA Area	Objective	Country	Outcome Targeted	Activity	LTX	STX	Total		PFTAC resident advisors	ST experts	Total		plan delivered at end-Oct	Delivery Status	Milestones	Comments	Experts
Financial Sector Supervision	Develop and strengthen banking regulations in line with international standards	Palau	1.5 Superstoon and registations require banks to apply sound policies and processes to identify, seasure, monitor and control their financial risks on a timely basis and sesess their capital adequary is relation to their risk profile. 1.2 Superstoon and degistations require banks to have robust governance policies and processes oversig among others effective boards and senior management oversight and sound control variations.	Follow-up mission from the Regional Workshop on Banking Legislation and Prudential Standards	5	12	17	1	5	12	17	1	0%	March 2018	1) Applicable guidelines and regulations are drafted. April 2018 1) Applicable guidelines and regulations are drafted. April 2018	Workshop to review and establish revision plan for banking legislation and prudential standards, held in July 2017. Follow up with bilateral missions to each country to follow-up on and progress reform. First follow-up.	Stefanou/ LEG / Exper
Macroeconomic Management	Improved macroeconomic policy advice to government and central bank management	Palau	1.1 Improved quality and frequency of macroeconomic surveillance and policy/research available for policymaking	Develop GDP and revenue forecasting methodology.	0	-	-	-	12		12	1	0%	December 2017	(1) GDP forecasts are independently produced (Dec. 19). (2) Economic and fiscal forecasts are consistent (Oct. 18). (3) Advice on tax reform is empirically based (Apr. 19).		Claus
Public Financial Management	1. Improved laws and effective PFM institutions	Palau	1.2 MoF capacity can meet enacted PFM responsibilities	PEFA Self-Assessment	7	18	25	1	7	18	25	1	0%	Feb 2018	PEFA Self-Assessment completed Feb 2018	Developed by authorities and reviewed by PFTAC	Neves/TBA
Government Finance Statistics	Strengthened macroeconomic and financial statistics compilation and dissemination for decision making: compilation methodologies in line with international standards for GFS	Palau	1.12 Higher frequency data has been compiled and disseminated internally and/or to the public.	Compile, review and disseminate data to the IMF Statistics Department.	5		5	1	5		5	-	60%	Remote	- Compile and disseminate annual data for budgetary central government for FY16 by November 2017. «Investigate general government elimination entries in preparation for consolidation by April 2018. [RBM – GO – 12.3]	GFS for general government operations are compiled and disseminated on a annual basis.	DeLaBeer
Revenue Administration	Strengthened revenue administration management and governance arrangements	Palau	Reform strategy and implementation governance framework adopted and institutionalized	Strategy and governance arrangements in place to support reform initiatives. Review overall reforms and governance framework.	1		1	1	1	-	1	1	100%	May 12	Reform strategy and governance framework designed and agreed to by 06/30/2018.	Review overall reform progress and support the development of a more structured approach to reforms. Overlaps STX mission for Organization Reform below	Shrosbree
	governance analigements		1.2 Organizational arrangements enable more effective delivery of strategy and reforms	Strengthen organizational design. BTB with Taxpayer Services Mission under 2.2	-	8	8		-	6	6			May 8 - 19	Organizational structure in place and suitably staffed by 12/31/2018.	Palau has accepted PFTAC recommendations and implemented a function based structure	McNeill
Revenue Administration	2. Strengthened core functions evidenced by an accurate taxpayer base, taxpayer services supporting voluntary compliance, improvements in filing, payment and audit activities	Palau	voluntary compliance strengthened	Strengthen the taxpayer services function. BTB with Organization Mission 1.2	-	15	15	-	-	10	10	-	100%	May 8 - 19	Taxpayer services strategy designed by 07/31/2017 and implemented by 12/31/2017 and aligned to TADAT dimensions.	Palau has accepted PFTAC recommendations to introduce a new function based structure and will need additional TA to build an effective taxpayer services program.	
				Original Plan Total Days:	18	53	71	4									
					Update	d Plan	Total D	ays:	30	46	76	4					
							ered by					1					
					Percen	tage of	Revise	d Plan	13%	35%	26%	25%	1				

						Planned Inp in person-d				ed Inputs at N ays - change:			% of updated				
TA Area	Objective	Country	Outcome Targeted	Activity	LTX	STX	Total	#	PFTAC resident advisors	STexperts	Total	#	plan delivered at end-Oct	Delivery Status	Milestones	Comments	Experts
Financial Sector Supervision	To implement a risk-based supervision (RBS) system and upgrade other supervisory processes	PNG	2.4 Strengthened institutional structure and operational and procedures for RBS implementation	RBS framework enhancement program. Diagnostic to assess effectiveness and efficiency of RBS framework and develop TA strategy and plan	7	16	23	1	7	16	23	1	100%	June 2017	i) RBS Framework Enhancement Strategy and TA Plan developed and initiated. April 2018	Initial mission to determine current RBS implementation status and identify priority TA	Stefanou/ Expert
			2.4 Strengthened institutional structure and operational and procedures for RBS implementation	RBS framework enhancement program. First follow-up mission from diagnostic. Focus to be on a key RBS component: Risk Rating and Supervisory Action Planning	7	16	23	1	10	16	26	1	0%	November 2017	i) Risk rating model, including impact index, is developed and implemented. October 2018 ii) Risk-based supervisory action planning process developed and implemented. October 2018 iii) Supervisory attention framework developed and implemented. April 2019	Continuation of RBS framework enhancement program. Risk rating and supervisory action planning.	Stefanou/ Expert
			2.4 Strengthened institutional structure and operational and procedures for RBS implementation	RBS framework enhancement program. Second follow-up mission from diagnostic. MCMFR led. LTX manage. Focus to be on a key RBS component: Risk Identification and Assessment - on- site examination.	-	-	-	-	5	-	5	1	0%	February 2018	I) Risk based supervisory action planning process developed and implemented. October 2018 II) Supervisory attention framework developed and implemented. April 2019	Mission from HQ-LTX managing as part of PFTAC / Bank PNG supervision framework enhancement program	Stefanou/ MCM / Expert
Macroeconomic Management	Improved macroeconomic policy advice to government and central bank management	PNG	1.2 Sound medium-term macroeconomic framework	Continue developing a macroeconomic and fiscal framework.	15		15	2	22		22	2	100%	May 5 - Jun 13; July 21 - Aug 4	(I) Consistent economic and fiscal forecasts are produced (Dec. 17). [2) The Sical sector in the macroeconomic and fiscal framework produces internationally comparable data, i.e. it adopts government finance statistics (OFS) reporting (Dec. 17). [3) The macroeconomic and fiscal framework is used in budget preparations (Dec. 18). [4) The macroeconomic and fiscal framework is used in monetary policy settings (Oct. 18).		Claus
Public Financial Management	3. Improve budget execution and control.	PNG	3.1 Budget execution and controls are strengthened	Training Needs Assessment and Internal Auditor Training	0	21	21	1	0	21	21	1	100%	Oct 2 - 13, 2017	Training completed on PFM Systems Audit of at least large departments	Low PEFA Internal Audit scores due to lack of systems-based audits.	Morrison
Public Financial Management	4. Improve coverage and quality of fiscal reporting	PNG	4.2 Comprehensiveness, frequency, and quality of fiscal reports is enhanced	Implement IPSAS Cash Accounting	0	19	19	1	0	19	19	1	0%	Late Feb 2018	Gap analysis, action plan developed by PFTAC and adopted by authorities by March 2017 2. Staff trained on IPSAS Cash by November 2017	Part of PFM Roadmap	Mayes
Real Sector Statistics	Strengthen compilation and dissemination of data on macroeconomic and financial statistics for decision making according to the relevant internationally accepted statistical	PNG	1.3 Staff capacity increased through training, especially on developing source data, compilation methods, and dissemination	Train local staff to produce independent estimates of GDP	13	-	13	1	11	-	11	1	0%	November 2017	Relative to the baseline, the number of staff trained to compile and/or disseminate these statistics is a dequate [RBM NA 3.1] by February 2018	(Joint work with ABS) • Existing 5 staff trained on methodology, data collection, compilation and dissemination (by February 2018)	Wild
	standard, including developing/improving statistical infrastructure, source data, serviceability and/or metadata.		1.4 Data are compiled and disseminated using the concepts and definitions of the latest manual/guide	Further review of the GDP by production system; update road map	9	-	9	1	9	-	9	1	0%	February 2018	Relative to the baseline, deviations from 2008 SNA are reduced and/or eliminated [RBM NA 4.1] by February 2018	(Joint work with ABS) Review of methods and identification/implementation on of improvements towards closer consistency with the 2008 SNA (February 2017)	Wild i s

						lanned Inp				ed Inputs at N			% of				
					(i	n person-d	ays)	4	(person-c	ays - changes	in red)		updated				
TA Area	Objective	Country	Outcome Targeted	Activity	LTX	STX	Total	_	PFTAC resident advisors	ST experts	Total		plan delivered at end-Oct	Delivery Status	Milestones	Comments	Expe
IA ALES	Superme	Country	1.18 A new data set has been compiled and disseminated internally and/or to the public.	Assist in the verification and revisions of data compiled for GFS.				,					end-occ	Delivery Status	• GFS are compiled and disseminated for the budgetary central government by April 2018. • GFS are compiled and disseminated for the general government by April 2019. [RBM – GO – 18.1]	A new set of GFS are compiled and disseminated for the general government as recommended by the GFSM 2014 guidelines. The institutional table need to be updated to cover all statutory bodies by December 2017.	DeLaBe
vernment Jance Statistics	Strengthened macroeconomic and financial statistics compilation and dissemination for decision making: compilation methodologies in line with international standards for GFS	PNG	1.12 Higher frequency data has been compiled and disseminated internally and/or to the public.	Assist in the verification and revisions of the COA mapping and associated compilation procedures for quarterly reporting.	12	-	12	1	12		12	1	100%	Oct 16 - 27	-COA mapping in the Integrated Financial Management System (FMS) completed by May 2017. Verification and revisions completed by end of December 2017. -Compilation process for completing quarterly 6FS reports and provisions for regular revisions completed by April 2018. - 6FS for budgetary central government operations are compiled and disseminated on a quarterly basis by January 2019. (BMF –CO – 12.1)	GFS for budgetary central government operations are compiled and disseminated on a monthly (or quarterly) basis.	
			1.15 Macroeconomic data sets used by policy-makers have been made more intersectorally consistent (reduced discrepancies).	Prepare a reconciliation and include data for the financial balance sheet and public sector data to the monetary statistics and balance of payments.											Consistent reporting of financial assets and liabilities data for consolidation with 6FS on a quarterly basis for general government by April 2019. Initiate a work plan for collecting glob and foreign aid data by June 2014. *Establish a specialized interdepartmental taskforce to coordinate the collection of 6FS sources including financing and debt data by December, 2017. [RBM – 60–15.3 and 15.41].	GFS and debt are consistent or reconcilable with monetary and financial statistics and external sector debt statistics.	
			1.1 Reform strategy and implementation governance framework adopted and institutionalized	Strategy and governance arrangements in place to support reform initiatives	-	15	15	1	-	17	17	1	100%	July 12 - 25	Strategic and modernization plan in place and supported by a governance structure by 12/31/2017	PNG has requested PFTAC assistance in renewing the strategic plan.	McNei
venue	Strengthened revenue administration management and	PNG	1.1 Reform strategy and implementation governance framework adopted and institutionalized	Strategy and governance arrangements in place to support reform initiatives	-		-	-	10	-	10	1	100%	Aug 15 - 25	Member of FAD Medium Term Revenue Strategy (MTRS) Mission	PNG is considering undertaking a tax refrom with IMF assistance. The MTRS was developed as a starting point.	Shrosb
ministration	governance arrangements		1.1&1.2 Clear reform strategy adopted and organizational arrangements enable the more effective delivery of reforms	Finalize corporate strategy and develop structure to support delivery of reforms		-	-	-		19	19	1	0%	Nov 20 - Dec 8	Corporate Strategy finalized by 6/30/2018 and the new structure incorporates a LTO, design unit and taxpayer services unit	These activities will take place in line with the implemenation of an MTRS	McNe
			1.3 Support functions enable more effective delivery of strategy and reforms	Develop an IT strategy		-	-	-		14	14	1	0%	Dec 6-19	IT strategy developed by 12/31/2018	PNG will introduce a new IT system to support implementation of the MTRS	Dark
	Strengthened core functions evidenced by an accurate taxpayer base, taxpayer services supporting voluntary compliance,	PNG	2.1 Integrity of the registered taxpayer base strengthened	Integrity of the registered taxpayer base strengthened.					-	-	-	1			A reliable and accurate taxpayer base aligned to TADAT dimensions by 07/31/2018.	The current data base is corrupt - the authorities have requested PFTAC advise to rectify.	Lawre
	improvements in filing, payment and audit activities	2.3 Larger proportion of taxpayers meet their filing obligations as required by law	Improve on-time filing rates over time.	-	15	15	1					0%	Cancelled	On-time filing operations based on TADAT dimensions with improvements by 6/30/2018.	The authorities have requested PFTAC TA to assist in improving on-time filing ratios.		
			2.4 Larger proportion of taxpayers meet their payment obligations as required by the law	oportion of On-time payment compliance and eet their payment management of arrears improves over										On-time payment operations based on TADAT dimensions with improvements by 6/30/2018.	The authorities have requested PFTAC assistance to improve poor on-time payment levels.		
				Original Plan Total Days:	63	102	165	11									
					Update	ed Plan T	otal Day	rs:	86	122	208	14					
						D-1	uouad L	y Oct 31	51	54	105	7					-
						Del	vered D	y Oct 31	59%	54	102	,					

						Planned Inpu	ts		Upd	ated Inputs at N	ov 1		% of				
						(in person-day	s)		PFTAC resident	-days - changes	in red)		updated plan delivered at	Delivery			
TA Area	Objective	Country	Outcome Targeted	Activity	LTX	STX	Total	#	advisors	STexperts	Total	#	end-Oct	Status	Milestones	Comments	Expert
		Regional	Supervisors and regulations require banks to apply sound policies and processes to identify, measure, monitor and control their financial risks on a timely basis and assess their capital adequacy in relation to their risk profile Supervisors and regulations require banks	Workshop on Banking Legislation and Prudential Standards - sub-regional for Northern Pacific members (FSM, Palau, RMI, Kiribati)	5	12	17	1	5	12	17	1	100%	July 2017	i) Applicable guidelines and regulations are drafted. April 2018 ii) Applicable guidelines and regulations are	Workshop to review and establish revision plan for behaling legislation and prudential standards. Workshop will be followed up with bilateral missions to each country to follow-up on and progress reform.	Stefanou/ LEG / Expe
nancial Sector	Develop and strengthen banking		to have robust governance policies and processes covering among others effective board and senior management oversight and sound control environment.												drafted. April 2018		
upervision	regulations in line with international standards	Regional	1.1 Supervisors and regulations require banks to apply sound policies and processes to identify, measure, monitor and control their financial risks on a timely basis and assess their capital adequacy in relation to their risk profile	Workshop on Insurance Legislation and Prudential Standards - sub-regional for Southern Pacific members	5	12	17	1	5	9	14	1	0%	April 2018	i) Applicable guidelines and regulations are drafted. April 2019	Workshop to review and establish revision plan for insurance legislation and prudential standards. Workshop will be followed up with bilateral missions to each country to follow-up on and progress reform.	Stefanou/ MCM/ II Expert
			1.2 Supervisors and regulations require banks to have robust governance policies and processes covering among others effective board and senior management oversight and sound control environment.												i) Applicable guidelines and regulations are drafted. April 2019		
inancial Sector	To implement a risk-based supervision (RBS) system and	Regional	2.6 Supervisors have sufficient capacity to effectively implement risk-based supervision and other supervisory processes.	AFSPC Annual Meeting. Introduction to: Resolution Frameworks; and Fintech and Supervision	5	12	17	1	5	7	12	1	100%	August 2017	i) Workshop on Resolution Framework delivered ii) Workshop on Fintech and Supervision delivered		Stefanou/ MCMFC
upervision	upgrade other supervisory processes		 Supervisors have sufficient capacity to effectively implement risk-based supervision and other supervisory processes. 	SEACEN: Provide training to supervisors on supervision and assessment of banking key risk areas	5		5	1	3	,	3	1	0%	April 2018	i) SEACEN supervision training delivered.	SEACEN is developing a foundation supervision training course. PFTAC will assist SEACEN in delivery of course for PFTAC members.	Stefanou
		Regional		Workshop on compiling and forecasting GDP.	5	9	14	1	5	-	5	0.5	100%	October 2 - 6, 2017	(1) Participants identify priority areas for improving GDP compilation and forecasting (Oct. 17).	The workshop was organized in collaboration with PFTAC's Real Sector Statistics Advisor.	Claus
		Sub-regional		Workshop on compiling and forecasting GDP.					5	-	5	-	0%	April 2018	(1) Participants identify priority areas for improving GDP compilation and forecasting (Apr. 18). One out of three countries produces nominal and real GDP forecasts (Apr. 19).	The workshop replaces a planned workshop on macroeconomic policy analysis. It will be organized in collaboration with PFTAC's Real Sector and Government Finance Statistics Advisors.	Claus
facroeconomic fanagement	Improved macroeconomic policy advice to government and central bank management	Sub-regional	1.1 Improved quality and frequency of macroeconomic surveillance and policy/research available for policymaking	Workshop on forecasting fishing revenues.	5	14	19	1	5	14	19	1	0%	Feb 2018	(1) Participants identify priority areas for improving fishing revenue forecasting and management (Feb. 18). (2) Medium-term fishing revenue projections are produced jointly by ministries of finance and marine authorities in 2 out of 9 countries (Feb. 19).	The workshop will be organized in collaboration with PFTAC's PFM Advisor.	Claus/???
		Regional		Workshop on expenditure planning for sustainable development.	5		5	1	5	-	5	0.5	0%	Nov 4 - 10, 2017	(1) Participants identify priority areas for improving medium-term expenditure planning (Nov. 17). (2) Economic and fiscal projections include demographic changes in 2 out of 8 countries (Nov. 18).	The workshop will be organized in collaboration with PFTAC's PFM Advisor and UNESCAP.	Claus
		Regional		Support and advise on econometric estimations, including of a measure of the output gap, and empirical analysis.	5	5	10	1	5	-	5	1	0%	April 2018	(1) Research papers are peer reviewed (Apr. 18). (2) At least two working papers are published by Pacific central banks and/or ministries of finance (Apr. 18).	offsite.	Claus
Macroeconomic Management	Improved macroeconomic policy advice to government and central bank management	Regional	1.2 Sound medium-term macroeconomic framework	Workshop on macroeconomic policy analysis.	5	14	19	1	-	-	-	-	0%	Moved to FY19		The workshop has been shifted to FY2019 and will be delivered with the IMF Institute for Capacity Development (ICD).	
ublic Financial fanagement	Improved laws and effective PFM institutions	Regional	1.2 MoF capacity can meet enacted PFM responsibilities	Participation in development partners' forum	28	0	28		28	0	28		0%	between May 2017 to April 2018	Technical inputs provided as required	Includes participation in development partners forum	Neves/ Marzan
ublic Financial lanagement	Strengthen budget preparation towards more comprehensive, credible, and policy oriented	Regional	2.3 More credible medium-term budget framework is integrated in annual budget process	Workshop on Managing Fisheries Revenue	0	0	0	0	5	0	5	1	0%	Feb 2018	Workshop Delivered as planned.	Collaboratively with Macro advisor, ADB and PNA	Neves
	budget.	Regional	2.3 More credible medium-term budget framework is integrated in annual budget process	Workshop on Expenditure Planning & Budget Documentation	5	0	5	1	5	0	5	0.5	0%	Nov 6 - 10	Workshop Delivered as planned.	Collaboratively with Macro advisor, ADB, PIFS, UNESCAP	Neves .
ublic Financial Nanagement	Improve budget execution and control.	Regional	3.1 Budget execution and controls are strengthened	Workshop on strengthening budget execution controls	7	12	19	1	7	12	19	1	100%	Aug 28 - Sept 1	Workshop Delivered as planned.	Targets Heads of Treasury and Internal Audit	Marzan /Silins
ublic Financial Management	6. Strengthen identification, monitoring, and management of	Regional	6.2 Central fiscal oversight and analysis of public corporation risks are strengthened	Identification, monitoring, and management of SOE fiscal risks	0	0	0	0	0	0	0	1	0%	April 2018	Fiscal risk assessment and reporting framework developed by PFTAC by April 2018.	Work by Headquarters from PFTAC budget; changed to PIMA in Kiribati, subject to confirmation from authorities	
nanagement	fiscal risks	Regional	6.2 Central fiscal oversight and analysis of public corporation risks are strengthened	Workshop of Fiscal Oversight of SOEs	7	12	19	1	7	12	19	1	0%	February 2018	Workshop delivered. 2. Participant countries identify gaps, next steps and TA	Priority for countries with a C or D PEFA score in PEFA category 9 and 10	Marzan/

						Planned Input	,		II-d-	ated Inputs at No	1						
						(in person-day				-days - changes ir			% of updated				
TA Area	Objective	Country	Outcome Targeted	Activity	LTX	STX	Total	#	PFTAC resident advisors	ST experts	Total	#	plan delivered at end-Oct	Delivery Status	Milestones	Comments	Expe
	Strengthen compilation and dissemination of data on macroeconomic and financial	Regional	Staff capacity increased through training, especially on developing source data, compilation methods, and dissemination	Delivery of training to compilers from FSM, Palau and RMI	7	-	7	1	5	-	5	1	0%	April 2018	Relative to the baseline, the number of staff trained to compile and/or disseminate these statistics is adequate [RBM NA 3.1] by April 2019	Northern Pacific building on April 2017	Wild
l Sector	statistics for decision making according to the relevant internationally accepted	Regional	Staff capacity increased through training, especially on developing source data, compilation methods, and dissemination	Delivery of training to compilers from Cook Islands, Kiribati, Nauru, Niue, Tokelau and Tuvalu	5	-	5	1	5	-	5	0.5	100%	October 2017	April 2019	Melanesian/Polynesian members not trained in FY17; likely held in Fiji	Wild
usucs	statistical standard, including developing/improving statistical infrastructure, source data, serviceability and/or metadata.	Regional	1.20 Metadata released internally and to the public have been strengthened consistent with the dataset to enhance interpretation and analysis.	Participation in the Heads of Planning and Statistics Meeting (subsuming the Pacific Statistics Steering Committee every other year) which coordinates TA in the region	3		3	1	3	-	3	1	0%	November 2017	More metadata have been compiled and/or made available to users to support data analysis [RBM NA 20.1] by January 2019	To be held in Noumea, New Caledonia, Nov 14-16 PFTAC round table update from de la Beer (GFS) / Wild	Wild
ernment Finance istics	Strengthened macroeconomic and financial statistics compilation and dissemination for decision making: compilation methodologies in line with	Regional	Capacity Development in GFS.	GFS methodological training, practical workgroup exercises and country data compilation.	7	17	24	1	7	13	20	1	100%	Aug 21 - 25	Workshop delivered and staff trained.	Workshop for selected PFTAC member countries to be held in Fiji. This activity will include a segment of country specific technical assistance to Kiribati.	DeLaB Expert c
	international standards for GFS	Regional	Capacity Development in GFS.	GFS methodological training, practical workgroup exercises and country data compilation.	9	11	20	1	9	-	9	1	0%	April 2018	Workshop delivered and staff trained.	Sub-regional Workshop for Micronesian members. Venue TBC.	DeLa Exper
enue	1. Strengthened revenue		1.5 OCO Annual Conference	Developing an alliance with the OCO to improve revenue administration risk management.	5		5	1	5	-	5	1	100%	May 1 - 5	Attend OCO Conference in Guamand deliver a presentation on integrated risk management.	To support DRM, PFTAC and the OCO have entered into strategic partnership to improve risk management between tax and customs departments.	e Shros
ninistration	administration management and governance arrangements	Regional	1.1 - 1.7 Senior Management Team Workshop on modern revenue administration (to follow PITAA Heads Meeting)	Management of tax administration strategies and operations improve over time.	3	3	6	1	3	7	10	1	100%	Sept 18 - 20	Workshop will reemphasize the important of a reform strategy, governance, support functions and risk management in modern tax administration.	To support management development PFTAC will reemphasize the importance of reform, governance and risk management in modern tax administration	Shros
			core tax functions	Reviewing regional progress during 2016/17 and planning ahead.	5		5	1	5	-	5	1	100%	Sept 13 - 15	Annual PITAA Heads Meeting (Samoa)	PFTAC supporting the development of PITAA	Shros
	Strengthened core functions evidenced by an accurate taxpayer		2.5 Audit and other verification programs more effectively ensure completeness and accuracy of reporting	VAT Fraud Workshop with PITAA	-	8	8	1	5	7	12	1	100%	Aug 7 - 11	PICs have little awareness of VAT fraud schemes and need to understand and build capability to address tax leakage in this area.	To support VAT risk management PFTAC will facilitate a VAT fraud workshop to highlight area of risk.	Ettrid
enue ninistration	base, taxpayer services supporting voluntary compliance, improvements in filing, payment and audit activities	Regional		Management training for senior auditors and managers.	5	-	5	1	5		5	1	0%	March 2018	PICs need to develop management skills to improve the management of the audit functions.	Upon the request of PICs PFTAC will facilitate a workshop geared towards improving audit management capability.	Shros
			2.5 Audit and other verification programs more effectively ensure completeness and accuracy of reporting	Senior auditor training in the interpretation and analysis of financial statements -		12	12	1	4	9	9	1	100%	July 27 - Aug 4	PICs need to develop audit skills to interpret and analyze corporate financial statements to detect compliance anomalies.	The larger PICs have requested PFTAC training to develop skills that provide a better understanding of corporate financial statements and tax implications.	Teed
				Original Plan Total Days:	141	153	294	21									
					Updated	Plan Total	Days:		147	102	249	22					
							Delivered	by Oct 31:	52	67	119	10					+
						Percen	tage of Rev		35%								

						lanned Inni	ıte		Hoda	ted Innuts at No	w 1						
						n person-da			(person-	days - changes i			% of updated				
					LTX	STX	Total		PFTAC resident advisors	ST experts	Total		plan delivered at	Delivery			
TA Area	Objective	Country	Outcome Targeted 1.1 Supervisors and regulations require banks	Activity Follow-up mission from the	LIX	SIA	Iotai	#	advisors	31 experts	Iotai	#	end-Oct	Status	Milestones i) Applicable guidelines and regulations are	Comments Workshop to review and	Expert Stefanou/Li
nancial Sector pervision	Develop and strengthen banking regulations in line with international standards	RMI	to apply sound policies and processes to identify, measure, monitor and control their financial risks on a timely basis and assess their capital adequacy in relation to their risk profile 1.2 Supervisors and regulations require banks to have robust governance policies and processes covering among others effective	Regional Workshop on Banking Legislation and Prudential Standards	5	12	17	1		12	12	. 1	0%	March 2018	i)Applicable guidelines and regulations are drafted. April 2018	establish revision plan for banking legislation and prudential standards, held in July 2017. Follow up with bilateral missions to each country to follow-up on and progress reform. First follow-up.	Expert
			board and senior management oversight and														
nancial Sector pervision	To implement a risk-based supervision (RBS) system and upgrade other supervisory processes	RMI	2.4 Strengthened institutional structure and operational and procedures for RBS implementation	Provide guidance and training for on-site examination, using an actual on-site examination as a working case.	-	19	19	1		19	19	1	100%	July 2017	i) Use of CAMELS assessment framework embedded in organization. April 2018	Follow-up TA mission to the on- site examination mission undertaken in February 2017	Expert
acroeconomic anagement	Inmproved macroeconomic policy advice to government and central bank management	RMI	1.2 Sound medium-term macroeconomic framework		15	-	15	2	10		10	2	50%	May 2017; Feb 2018	(1) The MI-FM is used in budget preparations (Oct. 17). (2) The MI-FM is used for policy analysis including to develop a medium-term fiscal framework (Apr. 18). (3) Quarterly Government Finance Statistics (GFS) and outturns compared to forecasts are reported on (Apr. 18).		Claus
blic Financial anagement	Strengthen budget preparation towards more comprehensive, credible, and policy oriented budget.	RMI	2.2 More comprehensive and unified annual budget is published	Refinement of budget documents and process	0	0	0	0	4	0	4	1	0%	Feb 2018	To complete a template budget document building the 2018/19 RMI Budget on the previous year document	Building on work done earlier in the year from the desk on improving the budget documentation in RMI. Mission will be alonside the fishing revenue workshop	Neves
al Sector Statistics	1. Strengthen compilation and dissemination of data on macroeconomic and financial statistics for decision making according to the relevant international excepted statistical standard, including developing/improving statistical infastructure, source data, serviceability and/or metadata.	RMI	1.21 Business processes documentation for compilation and/or dissemination of macroeconomic and financial statistics is stored, accessed and regularly updated	Review and update previous BPD in line with latest system's operation	-	21	21	1		21	21	1 1	100%	October 2017	Relative to the baseline, business processes documentation has been improved by becoming adequate, stored, accessible, and/or regularly updated by October 2017	Existing documentation is reviewed by PFTAC, explained further to staff (October 2017)	Freeman
vernment Finance tistics	Strengthened macroeconomic and financial statistics compilation and dissemination for decision making: compilation methodologies in line with international standards for GFS	RMI	1.12 Higher frequency data has been compiled and disseminated internally and/or to the public.	Compile, review and disseminate data to the IMF Statistics Department.	5	-	5	1	5	-	5		100%	Remote	Compile and disseminate annual data for budgetary central government FY16 by November 2017. Investigate general government elimination entries in preparation for consolidation by April 2018. [RBM—60—12.3]	GFS for general government operations are compiled and disseminated on a annual basis.	DeLaBeer
venue Iministration	Strengthened revenue administration management and governance arrangements	RMI	1.1 Reform strategy and implementation governance framework adopted and institutionalized	Strategy and governance arrangements in place to support reform initiatives.	3	-	3	1	2	-	2	1	100%	May 9 - 10	A commitment by Government to kick start reforms by 30 June, 2017.	Review overall reform progress and support the development of a more structured approach to reforms	Shrosbree
			2.1 Integrity of the registered taxpayer base strengthened	Strengthen the integrity of the registered taxpayer base.	-	9	9		-	5	5				A reliable and accurate taxpayer base aligned to TADAT dimensions by 12/31/2017.	The current data base is corrupt the authorities have requested PFTAC advise to rectify.	Lawrence
	2. Strengthened core functions evidenced		2.2 Taxpayer Services initiatives to support voluntary compliance strengthened	Strengthen the taxpayer services function.	-	7	7	1	÷	5	5	1	100%	Aug 28 - Sept	Taxpayer services strategy in place by 12/31/2017 and aligned to TADAT dimensions.	Additional TA required in setting up a sustainable taxpayer services program.	
venue ministration	by an accurate taxpayer base, taxpayer services supporting voluntary compliance, improvements in filing, payment and	RMI	2.3 Larger proportion of taxpayers meet their filing obligations as required by law	Improve on-time filing ratios over time.	-	9	9		-	5	5			J	On-time filing improvements based on TADAT dimensions in place and reflected in improvements achieved by 12/31/2017.	An environmental scan shows potential to improve on-time filing.	
	auditactivities		2.4 Larger proportion of taxpayers meet their payment obligations as required by the law	On-time payment compliance and management of arrears improves over time.	-	7	7		-	4	4				On-time payment improvements demonstrated and in line with TADAT dimensions by 12/31/2017.	potential to improve on-time payment of taxes	
			 Audit and other verification programs more effectively ensure completeness and accuracy of reporting 	programs to ensure completeness and accuracy of reporting.	-	15		1	-	15	15	1	0%	Feb 2018	The audit function operating at improved efficiency levels in line with TADAT dimensions by 12/31/2018.	RMI has a low audit skills base and requested TA to build capability.	Leano
				Original Plan Total Days:	28			9	-	1							
					Update	d Plan To	tal Days:		21	86	107	9					
						Deli	vered by	Oct 31:	12	59	71	4					
					_	centage				69%		_	1				

						Planned Inpi				ted Inputs at N			% of				
74.4	Objective	Ct	04	A sale-ile.	LTX	in person-da	Total	_	PFTAC resident advisors	days - changes	in red) Total		updated plan delivered at	Delivery	Adlicators	Comments	5
TA Area acroeconomic anagement	Objective 1. Improved macroeconomic policy advice to government and central bank management	Country Samoa	Outcome Targeted 1.1 Improved quality and frequency of macroeconomic surveillance and policy/research available for policymaking	Activity Develop GDP forecasting methodology.	-	21	21	1	-	-	-	-	end-Oct	Status April 2018	Milestones (I) GOP forecasting methodology is enhanced (Oct. 18). (2) Mree-year forecasts of real GOP by industries and the GOP deflator are produced by the Central Bank of Samoa and the Ministry of Finance (Dec. 18). (3) A forecasting committee is established and forecasts are shared with other institutions, e.g. Ministry for Revane (Jun. 18). (4) The Forecasting committee produces and publishes official forecasts fun. 19).	Staff from the Central Bank of Samoa, the Ministry of Finance, the Ministry for Revenue and the Samoa Bureau of Statistics are attached for two weeks to the Reserve Bank of Fijit to observe macroeconomic forecasting.	Expe
croeconomic nagement	Improved macroeconomic policy advice to government and central bank management	Samoa	1.2 Sound medium-term macroeconomic framework	Develop the Samoa Economic and Revenue Forecasting (SERF) Model to undertake debt sustainability analysis and monitor cash and foreign reserves.	5	-	5	1	5	-	5	1	100%	Aug 3 - 7, 2017	(1) The SERF Model continues to be used in budget preparations (Jun. 17). (2) The SERF model is used to undertake sustainability analysis of policy scenarios (Apr. 18).		Claus
croeconomic nagement	Improved macroeconomic policy advice to government and central bank management	Samoa	1.3 Strong institutional structures for macroeconomic policy making	Facilitate a cross institution (Ministry of Finance, Ministry for Revenue, Central Bank of Samoa, Samoa Bureau of Statistics) workshop on forecasting and sharing data.	5	-	5	1	5	-	5	1	0%	Nov 2017	(1) Macroeconomic policymaking is facilitated by interagency collaboration (Apr. 18). (2) Official forecasts are produced and published (Jun. 19).		Claus
blic Financial inagement	4. Improve coverage and quality of fiscal reporting	Samoa	4.2 Comprehensiveness, frequency, and quality of fiscal reports is enhanced	Improve accounting frameworks on financial assets and liabilities	7	0	7	1	5	0	5	1	100%	Sep 25 - 29	PFTAC advice adopted and full IPSAS-cash compliance by authorities by November 2018; 2. Regs on Fin assets/liabilities implemented by July 2018.	Builds on FY17 TA that improved accounting framework; on and off-site work	Marzan
	5. Improve integration of asset and liability management framework	Samoa	5.2 Cashflow forecasts for all central government are more accurate and timely	Strengthening Cash Management	0	17	17	1	0	17	17	1	0%	February 2018	New Cash Management Regs finalized & approved by authorities by June 2018. 2. Staff trained in new Cash Mgmt Regs to prepare cashflow forecast by July 2017.	Builds on initial training provided in 2016. Postponed due to conflict in schedule of STX	Silins
blic Financial anagement	6. Strengthen identification, monitoring, and management of fiscal risks	Samoa	6.2 Central fiscal oversight and analysis of public corporation risks are strengthened	Improve fiscal oversight of the financial sector and non- commercial SOEs	0	18	18	1	0	15	15	1	100%	July 10 - 17	Performance and fiscal risk indicators to monitor SOEs developed by PFTAC and adopted by authorities by October 2017.	Builds on TA on general fiscal oversight of SOEs. To be coordinated with MCM and FSS advisor	Savena
	1. Strengthen compilation and		1.4 Data are compiled and disseminated using the concepts and definitions of the latest manual/guide. 1.20 Metadata released	Further assist staff in rebasing GDP by production Assist in production of external	14		14	1	12	-	12	1	100%	June 2017	Relative to the baseline, deviations from 2008 SNA are reduced and/or eliminated [RBM NA 4.1] by December 2017 Relative to the baseline, more metadata have been	Remaining methods and/or source updates by industry are completed (December 2017) Draft results are quality assured and refined ready for discussion with key stakeholders (April 2018) Concepts, sources and methods used for the	Wild
al Sector Statistics	dissemination of data on macroeconomic and financial statistics for decision making according to the relevant	Samoa	internally and to the public have been strengthened consistent with the dataset to enhance interpretation and analysis.	supporting documentation for users of GDP by production											compiled and/or made available to users to support data analysis [RBM NA 20.1] by July 2018	compilation of the QNA should be published (July 2018)	
	internationally accepted statistical standard, including developing/improving statistical infrastructure, source data, serviceability and/or metadata.		1.5 Data are compiled using the coverage and scope of the latest manual/guide	Develop GDP by expenditure estimates											Relative to the baseline, deviations from 2008 SNA are reduced and/or eliminated [RBM NA 4.1] by December 2017	Remaining methods and/or source updates by industry are completed (December 2017) Draft results are quality assured and refined ready for discussion with key stakeholders (April 2018)	Wild
	serviceability and/or metadata.		1.20 Metadata released internally and to the public have been strengthened consistent with the dataset to enhance interpretation and analysis	Assist in production of external supporting documentation for users of GDP by production	14	-	14	1	11	-	11	1	100%	October 2017	Relative to the baseline, more metadata have been compiled and/or made available to users to support data analysis [RBM NA 20.1] by July 2018	Concepts, sources and methods used for the compilation of the QNA should be published (July 2018)	
vernment Finance tistics	Strengthened macroeconomic and financial statistics compilation and dissemination for decision making: compilation methodologies in line with international standards for GFS	Samoa	1.12 Higher frequency data has been compiled and disseminated internally and/or to the public.	Compile, review and disseminate data to the IMF Statistics Department.	12	-	12	1	12		12	1	100%	Sept 4 - 15	Compile and disseminate annual data for budgetary central government for PTD by November 2017. Hivestigate general government elimination entries and statistical discrepancies in preparation for consolidation by November 2017. [RBM—GO—12.3]	GFS for general government operations are compiled and disseminated on a annual basis.	DeLaB
venue ministration	Strengthened revenue administration management and	Samoa	1.5 Corporate priorities and compliance better managed through risk management	Further strengthen compliance risk management.	-	18	18	1	-	18	18	1	0%	Nov 2018	Compliance risks identified and addressed through an evidenced based implemented compliance improvement strategy by 12/31/2017. Compliance risks identified and addressed through	Samoa introduced a compliance improvement strategy but implementation support is required	Aslett
ministration	governance arrangements		1.5 Corporate priorities and compliance better managed through risk management 2.3 Larger proportion of	Further strengthen compliance risk management. Improve on-time filing ratios over	12		12	1	7	-	7	1	100%	Sept 21 - 29	an evidenced based implemented compliance improvement strategy by 12/31/2017. On-time filing operating at improved efficiency levels		Shrost
renue	Strengthened core functions evidenced by an accurate taxpayer base, taxpayer services supporting	Samoa	taxpayers meet their filing obligations as required by law 2.4 Larger proportion of taxpayers meet their payment obligations as required by the	On-time payment compliance and management of arrears improves		15	15	1	-	15	15	1	0%	Nov 27 - Dec 8	in line with TADAT dimensions and showing improvements by 6/30/2018. On-time payment improvements demonstrated and in line with TADAT dimensions by 12/31/2017.	on-time filing rates. Opportunity exists to further strengthen on-time payment of taxes.	_
ninistration	voluntary compliance, improvements in filing, payment and audit activities	Salliua	law 2.5 Audit and other verification programs more effectively ensure completeness and accuracy of reporting	Building audit capability and programs to ensure completeness and accuracy of reporting	-	18	18	1	-	16	16	1	0%	Nov 13-24	The audit function operating at improved efficiency levels in line with TADAT dimensions by 12/31/2018.	Building audit capability is a long term effort which will require TA moving forward.	Teed
			accuracy or reporting	Original Plan Total Days:	69	122	191	13									
					Update	d Plan To	otal Days	:	57	96	153	13					
						Del	ivered b	y Oct 31:	52	15	67	7					
					Pe	rcentage	of Revis	ed Plan:	91%	16%	44%	54%					

EV18 Work Plan	- May 2017 to April 2018	· Solomon Is	slands - MID-VEAR II	DDATE													
1110 WOIK Flair	- Way 2017 to April 2010	. Joiomon is	Sidilus - WID-TEAR O	PDATE		anned Inpu				d Inputs at Nov							
TA Area	Objective	Country	Outcome Targeted	Activity	LTX	person-da STX	Total	#	PFTAC resident advisors	ays - changes in	Total	#	% of updated plan delivered at end-Oct	Delivery Status	Milestones	Comments	Experts
Financial Sector	To implement a risk-based supervision (RBS) system and		2.4 Strengthened institutional structure and operational and procedures for RBS implementation	RBS framework enhancement program. Diagnostic to assess effectiveness and efficiency of RBS framework and develop TA strategy and plan	5	12	17	1	7	12	19	1	100%	September 2017	i) RBS Framework Enhancement Strategy and TA Plan developed and initiated. April 2018	Initial mission to determine current RBS implementation status and identify priority TA	S Stefanou/ Expert
Supervision	upgrade other supervisory processes	Solomon Islands	2.4 Strengthened institutional structure and operational and procedures for RBS implementation	RBS framework enhancement program. First follow-up mission from diagnostic. Focus to be on a key RBS component: Regulation; Risk Identification and Assessment; Risk Rating; or Supervisory Action Planning	5	12	17	1	10	12	22	1	0%	April 2018	i) Milestones for follow-up missions to be based on RBS Framework Enhancement Strategy and TA Plan	Continuation of RBS framework enhancement program. Mission scope determined by diagnostic mission.	Stefanou/ Expert
Macroeconomic Management	Improved macroeconomic policy advice to government and central bank management	Solomon Islands	1.2 Sound medium-term macroeconomic framework	Develop the Solomon Islands financial programming frameworks to undertake debt sustainability and external vulnerability assessments.	10	-	10	2	5	-	5	1	0%	Jan 2018	[1] The Ministry of Finance's financial programming framework continues to be used in budget preparations (Dec. 17). [2] The Central Bank of Solomon Islands' financial programming framework continues to be used in monetary policy settings (Apr. 18). [3] The frameworks are used to undertake sustainability analysis of policy scenarios (Apr. 18).		Claus
Public Financial Management	1. Improved laws and effective PFM institutions	Solomon Islands	1.2 MoF capacity can meet enacted PFM responsibilities	Review TA progress and priorities with Article IV mission	0	0	0	0	6	0	6	1	100%	Sept 19 - 26	Familiarisation visit with stakeholders in the Solomon Islands.		Neves
Public Financial Management	4. Improve coverage and quality of fiscal reporting	Solomon Islands	4.2 Comprehensiveness, frequency, and quality of fiscal reports is enhanced	Implement IPSAS Cash Accounting	0	15	15	2	0	15	15	2	100%	June 5 - 16	MoFT staff trained on IPSAS-Cash implementation by May 2017; 2. 2016 financial report partially meets IPSAS-Cash requirements	Part of PFM Roadmap; on and off-site work	Silins
Public Financial Management	5. Improve integration of asset and liability management framework	Solomon Islands	5.2 Cashflow forecasts for all central government are more accurate and timely	Strengthening Cash Management	0	13	13	2	0	33	33	4	60%	Completed May 1 -12; August 2017	Cash Mgmt Guidelines finalized, approved and implemented by authorities by January 2018. 2. Staff trained by August 2017 and apply cashflow model. 3. Additional training in October-November 2017 (offsite); and 4. Onsite training and treasury reform planning.	Builds on initial training provided in 2016; Involves on and off-site work.	Silins
Real Sector Statistics	Strengthen compilation and dissemination of data on macroeconomic and financial statistics for decision making according to the relevant internationally accepted statistical standard, including developing/improving statistical	Solomon Islands	1.3 Staff capacity increased through training, especially on developing source data, compilation methods, and dissemination. 1.9 Data are compiled and disseminated using appropriate statistical techniques, including dealing with data sources, and/or assessment an wildiation of intermediate data	Staff trained further in analyzing and adjusting results Business survey processing and imputation reviewed/updated	15	-	15	1	15		15	1	0%	January 2018	Relative to the baseline, the number of staff trained to compile and/or disseminate these statistics is adequate (RBM NA 3.1) by February 2018 Relative to baseline, improvements are made to the way in which adjustments to source data are made (RBM NA 9.2) by February 2018	Two staff trained further on analysis and dissemination (February 2018) Review and documentation of annual business survey/imputation methods (February 2018)	wild
	infrastructure, source data, serviceability and/or metadata.		and statistical outputs 1.15 Improved Timeliness of data made available internally and/or to the public	Improvements to BOP current account	-	21	21	1	-	21	21	1	0%	December 2017	The BOP and/or IIP are consistent or reconcilable with the national accounts [RBM BP 15.1] by December 2017		STX (tbc)
Government Finance Statistics	Strengthened macroeconomic and financial statistics compilation and dissemination for decision making: compilation methodologies in line with international standards for GFS	Solomon Islands	1.12 Higher frequency data has been compiled and disseminated internally and/or to the public.		12	-	12	1	12	-	12	1	0%	Feb 2018	Compile and disseminate annual data for budgetary central government for P16 by November 2017. Investigate general government elimination entries and statistical discrepancies in preparation for consolidation by April 2018. [RBM—GO—12.3]	GFS for general government operations are compiled and disseminated on a annual basis.	DeLaBeer
				Original Plan Total Days:	47		120	11									
					Update	d Plan 1	otal Da	ıys:	55	93	148	13					
						Deliver	ed by C	Oct 31:	13	47	60	6					
					Percen	tage of F	Revised	l Plan:	24%	50%	40%	49%					

						anned II			(person	ted Inputs at -days - change			١.	% of updated				
TA Area	Objective	Country	Outcome Targeted	Activity	LTX	STX	Total		PFTAC resident advisors	ST experts	s Tot	al #		plan elivered at end-Oct	Delivery Status	Milestones	Comments	Experts
Financial Sector Supervision	Develop and strengthen banking regulations in line with international standards	Timor-Leste	2.6 Supervisors have sufficient capacity to effectively implement risk-based supervision and other supervisory processes.	Provide training to supervisors on supervision and assessment of banking key risk areas - postponed until FY19	5			5 1			-			0%	Postponed until FY19	A training program is designed and delivered to supervisors	Training is the assessment of credit risk, operational risk, liquidity risk, market risk and investment risk. Training mission to be followed up in 2019 with on-site examination on-the-job training.	Expert
Public Financial Management	Improved laws and effective PFM institutions	Timor Leste	1.2 MoF capacity can meet enacted PFM responsibilities	Expenditure Review Seminar	7	0	7	1	7	0	7	1		100%	Sep 28 - Oct 5	Familiarisation visit with stakeholders in Timor Leste in lieu of participation in the previous Expenditure Review Seminar	PFTAC participation was requested by the authorities, but later cancelled, accompanying Art IV team fulfilled similar effort.	Neves
Real Sector Statistics	Strengthen compilation and dissemination of data on macroeconomic and financial statistics for decision making according to the relevant internationally accepted statistical standard, including developing/improving statistical infrastructure, source data, serviceability and/or metadata.	Timor-Leste		Review sources and methods for GDP by production and expenditure and identify updates	-	2	1 2	1 :	1 -		-		-	0%	Canceled	Relative to the baseline, deviations from 2003 SNA are reduced and/or eliminated [RBM NA 4.1] by October 2017	 Concepts, sources and methods used for the compilation annual GDP reviewed (Cothere 2017) Updates to sources and methods identified and agreed with local consultant (October 2017) Dissemination practices reviewed, improvements identified (October 2017) 	
Government Finance Statistics	Strengthened macroeconomic and financial statistics compilation and dissemination for decision making; compilation methodologies in line with international standards for GFS	Timor-Leste	1.9 Data are compiled and disseminated using appropriate statistical techniques, including to deal with data sources, and/or assessment and validation of intermediate data and statistical outputs.	imbalances using various data sources to compile GFS are investigated and resolved.	-	1	4 1	4 :		1	2	12	1	0%	April 2018	**Review and complete updates between various source systems to resolved discrepancies, e.g. balance sheet transactions by December 2017. **Updates to the COAIn ProClarity transparency porral to facilitate GFS compilation completed by December 2017. **Reconciliation of currency and deposits in ProClarity with the monetary statistics released by Central Bank of Timor-Leste be included in GFS quarterly report 1,49 2017. [RBM-0-0-98]	Statistical discrepancies and other potential indicators of problems in statistical outputs are indicators of problems in statistical outputs are investigated. With support of the Information Technology Free balance International team.	Expert
				Original Plan Total Days:	12	35	47	4	ı									
					Update	d Plar	Total D	ays:	7	12	2	19	2					-
						Deliv	ered by	Oct 31	. 7		+	7	1					-
					Percen		of Revise			5 09	% 3	37% 50)%					

FY18 Worl	Plan - May 2017 to April	2018: Toke	lau - MID-YEAR UPI	DATE					-								
						lanned In	•			ed Inputs at Nov days - changes in			% of updated				
TA Area	Objective	Country	Outcome Targeted	Activity	LTX	STX	Total	#	PFTAC resident advisors	STexperts	Total	#	plan delivered at end-Oct		Milestones	Comments	Experts
Public Financial Management	Improved laws and effective PFM institutions	Tokelau	1.2 MoF capacity can meet enacted PFM responsibilities	PEFA Self-Assessment and update of PFM Roadmap	13	19	32	1	10	12	22	1	100%	Aug 21 - 31	PEFA Self-Assessment completed by September 2017 and PFM Roadmap updated by January 2018	Developed by authorities and reviewed by PFTAC	Neves/ Uluinaceva
				Original Plan Total Days:	13	19	32	1									
					Update	d Plan	Total D	ays:	10	12	22	1					
						Delive	ered by	Oct 31:	10	12	22	1					
					Percen	tage of	f Revise	d Plan:	100%	100%	100%	100%					

	1 - May 2017 to April 2018																_
						nned Inpu				ated Inputs at No a-days - changes in			% of				
TA Area	Objective	Country	Outcome Targeted	Activity	LTX	person-da STX	Total	,	PFTAC resident advisors	ST experts	Total	,	updated plan delivered at end-Oct	Delivery Status	Milestones	Comments	Exp
acroeconomic anagement	Improved macroeconomic policy advice to government and central bank management	Tonga	1.2 Sound medium-term macroeconomic framework	Support the use of the Tonga macroeconomic programming framework.	5	,	5	1	. 5	-	5	1	0%		(1) The gross domestic product (GDP) forecasting framework continues to be used in budget preparations (Jun. 17). (2) The Tonga projection model continues to be used in budget preparations (Jun. 17).	-	Claus
blic Financial	Improved laws and effective PFM institutions	Tonga	1.2 MoF capacity can meet enacted PFM responsibilities	Participation in PFM Symposium	0	0	0	0	5	0	5	1	0%	Nov 20-24, 2017	Participation in PFM Symposium	PFTAC requested to participate. PASAI and Govt of Tonga are hosting the symposium.	Marza
			4.1 Chart of Accounts is aligned with International Standards	Phase 2 of improving the Chart of Accounts	0	12	12	1	0	12	12	1	0%	March 2018	All required classifications are developed and integrated into new CoA and adopted by authorities by March 2018.	Phase 1 completed March 2017. Follow-up mission postponed due to reorganization in the MOF.	Silins
blic Financial Inagement	4. Improve coverage and quality of fiscal reporting	Tonga	4.2 Comprehensiveness, frequency, and quality of fiscal reports is enhanced	Improve accounting and reporting frameworks	7	0	7	1	5	0	5	1	100%	Aug 1 - 4	 Staff trained on IPSAS-Cash implementation by July 2017; 2. 16/17 fin statements reviewed by PFTAC and advice partially adopted by authorities by November 2017. 	Continuation of 2016 TA for accounting reform	Marza
	Strengthen compilation and dissemination of data on macroeconomic and financial statistics for decision making		1.3 Staff capacity increased through training, especially on developing source data, compilation methods, and dissemination													(To precede/follow the annual PFTAC Steering Committee meeting in Tongatapu) • Staff trained on revised tax-based GDP(P) methodology, data collection and dissemination (March 2018)	Wild
al Sector Statistics	according to the relevant internationally accepted statistical standard, including	Tonga	1.4 Data are compiled and disseminated using the concepts and definitions of the latest manual/guide	Begin work to set new annual benchmarks for rebasing in 2018	12	-	12	1	12	-	12	1	0%	March 2018	Relative to the baseline, deviations from 2008 SNA are reduced and/or eliminated [RBM NA 4.1] by March 2018	 Analyze and appropriately utilize latest HIES and census data to form new benchmarks for 2016 (March 2018) 	
	developing/improving statistical infrastructure, source data, serviceability and/or metadata.		1.10 Source data are adequate for the compilation of the national accounts	Assist in obtaining new tax data and reviewing business survey											Relative to the baseline, improvements to source data used for annual estimates are made [RBM NA 10.2] by March 2018	Refine tax-based industry estimates (August 2017) Review business survey questionnaire and results and make formal recommendation regarding its future (March 2018)	
vernment Finance	Strengthened macroeconomic and financial statistics compilation and dissemination for		1.5 Data are compiled and disseminated using the coverage and scope of the latest manual/guide.	Complete the institutional unit table for the public sector and investigate source data for GFS compilation purposes.											 Investigate and complete a list of all institutional units covered for GFS by September 2017. Investigate all possible data sources for the compilation of GFS by September 2017. [RBM—GO –5.13, 5.14 and 10.3] 	The institutional scope includes all significant general government institutional units and its associated transactions.	
tistics	decision making: compilation methodologies in line with international standards for GF	Tonga	1.9 Data are compiled and disseminated using appropriate statistical techniques, including to deal with data sources, and/or assessment and validation of intermediate data and statistical outputs.	Mapping the national chart of accounts (COA) to GFS.	12	-	12	1	. 11	-	11	1	100%	June 6-16	Obtain the National COA for budgetary central government from the Finance Ministry and start the mapping to the <i>GFSM 2014</i> by January 2018. [RBM—GO—9.6]	Bridge tables from national source data to GFS classifications have been constructed and are used to compile GFS.	
	2. Strengthened core functions		2.3 Larger proportion of taxpayers meet their filing obligations as required by law	Improve on-time filing rates over time.	-	7	7	1	-	7	7	1	0%	March 2018	On-time filing operating at improved efficiency levels in line with TADAT dimensions and showing improvements by 6/30/2018.	The authorities have requested TA to improve on-time filing rates.	Lawr
enue ninistration	evidenced by an accurate taxpayer base, taxpayer services supporting voluntary compliance,	Tonga	2.4 Larger proportion of taxpayers meet their payment obligations as required by the law	On-time payment compliance and management of arrears improves over time.	-	9	9	1	-	9	9		0%	Warch 2018	The audit function operating at improved efficiency levels in line with TADAT dimensions by 12/31/2018.	Opportunity exists to further strengthen on- time payment of taxes.	ĺ
	improvements in filing, payment and audit activities		2.5 Audit and other verification programs more effectively ensure completeness and accuracy of reporting	Strengthen audit capability and programs to ensure completeness and accuracy of reporting.	-	-	-	-	-	12	12	1	100%	Aug 8 - 18	The audit function operating at improved efficiency levels in line with TADAT dimensions by 12/31/2018.	Building audit capability is a long term effort which will require TA moving forward.	Teed
				Original Plan Total Days:	36	28	64	7									
					Update	Plan T	otal Da	ys:	38	40	78	8					
																	1
					_			Oct 31:					1				1
					Perce	ntage o	T Revis	ed Plan:	42%	30%	36%	38%	4				-

			EAR UPDATE		Planned Inputs			[]ndat	ted Inputs at N	nv 1							
					(in person-days)			(person-days - changes in red)				% of updated					
									PFTAC resident			plan delivered at	Delivery				
TA Area	Objective	Country	Outcome Targeted	Activity	LTX	STX	Total	#	advisors	ST experts	Total	#	end-Oct	Status	Milestones	Comments	Experts
Financial Sector	2. To implement a risk-based supervision (RBS) system and upgrade other supervisory processes	Tuvalu	2.3 Bank risk assessment frameworks strengthened: a) Quality and timeliness of regulatory data enhanced; and b) Flexibility of reporting system improved.	Development of basic prudential reporting framework	5	-	5	1	3	-	3	1	0%	November 2017	i) Revised Reporting templates are developed. April 2019	This work will be in addition to the Banking Supervision Program, initiated by PFTAC in FY2017.	Stefanou
Macroeconomic Management	Improved macroeconomic policy advice to government and central bank management	Tuvalu	1.1 Improved quality and frequency of macroeconomic surveillance and policy/research available for policymaking	Develop GDP forecasting methodology.	5	-	5	1	8	-	8	1	100%	September 19 - 27, 2017	(1) GDP forecasts are independently produced (Sept. 17). (2) Three-year forecasts of real GDP and the GDP deflator are published (Jun. 18).		Claus
Management	Improved macroeconomic policy advice to government and central bank management	Tuvalu	1.2 Sound medium-term macroeconomic framework	Enhance the Medium-term fiscal framework	-		-	-	8		8	1	0%	Feb 2018	(1) Economic and fiscal forecasts are consistent (Jun. 18). (2) The medium-term fiscal framework produces internationally comparable data, i.e. it adopts government finance statistics (GFS) reporting (Dec. 18).		
Real Sector Statistics	1. Strengthen compilation and dissemination of data on macroeconomic and financial statistics for decision making according to the relevant internationally accepted statistical standard, including developing/improving statistical infrastructure, source data, serviceability and/or metadata.	Tuvalu	Staff capacity increased through training, especially on developing source data, compilation methods, and dissemination	Build independent compilation capacity		21					21			January 2018	Relative to the baseline, the number of staff trained to compile and/or disseminate these statistics is adequate [RBM NA 3.1] by January 2018	 New compiler given further training to foster independent GDP compilation within the NSO (January 2018) 	Andrews
			 1.4 Data are compiled and disseminated using the concepts and definitions of the latest manual/guide 	Refine sources/methods; plan for a rebase	-		1 2:	1	-	21		. 1	0%		Relative to the baseline, deviations from 2008 SNA are reduced and/or eliminated [RBM NA 4.1] by January 2018	Draft annual benchmarks set for new base year (January 2018) GDP system updated to reflect new benchmark year (January 2018)	,
			1.18 A new data set has been compiled and disseminated internally and/or to the public												New national accounts statistics, as set out in the latest System of National Accounts (2008) manual, are available by January 2018	Assist with the compilation of GDP(P) estimates for 2015-16 and historical revisions (January 2018)	
Government Finance	Strengthened macroeconomic and financial statistics compilation and dissemination for decision making: compilation methodologies in line with international standards for GFS	Tuvalu	1.9 Data are compiled and disseminated using appropriate statistical techniques, including to deal with data sources, and/or assessment and validation of intermediate data and statistical outputs.		- 12			1			10	0 1		Dec 5 -14	Review and update the COA for budgetary central government from the Finance Ministry with mapping it to GFSM 2014 by January 2018. Investigate the options of automating the annual and quarterly reporting through the COA. [R8M—Go. 9-a.6]	Bridge tables from national source data to GFS classifications have been constructed and are used to compile GFS.	DeLaBeer
Statistics			1.12 Higher frequency data has been compiled and disseminated internally and/or to the public.			-	12		10				0%		Compile and disseminate annual data for BCG and a time series of at least three years (FY14-FY16) by January 2018. Compile and disseminate consolidated general government annual data by December 2018. [RBM-GO-12.3]	GFS for general government operations are compiled and disseminated on a annual basis.	
Revenue Administration	Strengthened revenue administration management and governance arrangements	Tuvalu	1.2 Organizational arrangements enable more effective delivery of strategy and reforms	Strengthen organizational design.	12		12	1	10	-	10	1	0%	Dec 2017	Organizational structure in place and suitably staffed by 6/30/2018.	Tuvalu has accepted PFTAC recommendations to improve its current structure and adopt a more functional approach	Shrosbree
				Original Plan Total Days:	34			5					1				
					Updated	Plan To	otal Days	:	39	21	60	6					
							L										
							ivered b		8		8	_					
					Per	entage	of Revis	ed Plan:	21%	0%	13%	17%	•				

FY18 Work Pla	an - May 2017 to April 201	L8: Vanuatu	- MID-YEAR UPDATE														
						lanned Input	% of										
TA Area	Objective	Country	Outcome Targeted	Activity	LTX	n person-day	Total	,,	PFTAC resident advisors	ST experts	Total	,	updated plan delivered at end-Oct	Delivery Status	Milestones	Comments	Experts
Financial Sector Supervision	2. To implement a risk-based supervision (RBS) system and upgrade other supervisory processes	Vanuatu	2.4 Strengthened institutional structure and operational and procedures for RBS implementation	RBS framework enhancement program. Diagnostic to assess effectiveness and efficiency of RBS framework and develop TA strategy and plan	7	16	23	1	7	16	23	1	100%	May 2017	i) RBS Framework Enhancement Strategy and TA Plan developed and initiated. October 2017	Initial mission to determine current RBS implementation status and identify priority TA. Mission on-site undertaken. Finalization of mission work in progress.	Stefanou/ Expert
			2.4 Strengthened institutional structure and operational and procedures for RBS implementation	RBS framework enhancement program. First follow-up mission from diagnostic. Focus to be on a key RBS component: Regulation; Risk Identification and Assessment; Risk Rating; or Supervisory Action Planning	5	19	24	1	8	13	21	1	0%	April 2018		Continuation of RBS framework enhancement program. Mission scope determined by diagnostic mission.	Stefanou/ Expert
Macroeconomic a	Inproved macroeconomic policy advice to government and central bank management	Vanuatu	1.2 Sound medium-term macroeconomic framework	Support the use of the national framework for revenue forecasting in budget preparations and the Model of the Vanuatu Economy (MOVE) to produce economic projections.	5		5	1	10	-	10	1	100%	Aug 21 - Sep 1	[1] The Model Of the Vanuatu Economy is used in monetary policy settings and policy analysis (Apr. 18). (2) The national framework for revenue forecasting is used in budget preparations (Dec. 17). (3) Documentation on the MOVE is publically available (Apr. 18).		Claus
				Quantify the price and inflation effects of import duty reductions.	5		5	1	5	-	5	1	0%	Apr 2018	(1) Advice on revenue reform is empirically based (Apr. 18).	The element of the mission is part of the TAPFTAC has been providing to support the implementation of income tax in Vanuatu.	Claus
Public Financial Management	Improve budget execution and control.	Vanuatu	3.1 Budget execution and controls are strengthened	Strengthening Internal Audit	0	20	20	2	2	20	22	2	0%	November 2017	Payroll and procurement manual developed by PFTAC by mid November, 2017 Auditors trained by PFTAC and using manual by end of November 2017.	Builds on 2016 TA, involves on and off-site work; LTX will participate in the discussion of next year's work plans of auditors, back to back with another mission.	Prcevich/ Marzan
Public Financial 4	4. Improve coverage and quality of fiscal reporting	Vanuatu	4.2 Comprehensiveness, frequency, and quality of fiscal reports is enhanced	Scoping mission for capacity development on accounting and reporting	12	19	31	1	12	19	31	1	100%	July 3 - 12	Gap analysis, action plan developed by PFTAC and adopted by authorities by October 2017; 2. Staff trained on IPSAS application on July 2017.	Part of PFM Roadmap.	Marzan/ Uluinaceva
Management			4.2 Comprehensiveness, frequency, and quality of fiscal reports is enhanced	Development of Accounting Manual	0	21	21	2	5	21	26	2	50%	From October to November 2017	Accounting Manual drafted and adopted by authorities by January 2018. 2. Staff trained on the manual by October 2017.	Involves on and off-site work. LTX will join the onsite mission.	Uluinaceva/
	1. Strengthen compilation and dissemination of data on macroeconomic and financial stutistics for decision making according to the relevant internationally a ceepted statistical standard, including developing/improving statistical infrastructure, source data, serviceability and/or metadata.	Vanuatu	1.3 Staff capacity increased through training, especially on developing source data, compilation methods, and dissemination	Build independent compilation capacity										2017	Relative to the baseline, the number of staff trained to compile and/or disseminate these statistics is adequate [RBM NA 3.1] by August 2017	- Two new compilers trained on revised methodology, data collection, compiling rebased GDP estimates and dissemination of rebased GDP estimates (August 2017) estermates (August 2017)	Wild
Real Sector Statistics			1.4 Data are compiled and disseminated using the concepts and definitions of the latest manual/guide	Refine sources/methods; revive CP/GDP rebasing plans	14		14	1	12	-	12	1	100%	August 2017	Relative to the baseline, deviations from 2008 9M are reduced and/or eliminated (RBMMA-1.) by February 2018	Florence of VMT data to estimate output and IC for various industries (August 2017) Update estimate of GFC from GFS data (August 2017) Florence of GFS data (August	

		18: Vanuatı İ	Outcome Targeted			lanned Input	ts		Updated Inputs at Nov 1								
TA Area				Activity		(in person-days)			(person-days - changes in red)				% of updated				
	Objective	Country			LTX	STX	Total	,	PFTAC resident	ST experts	Total	,,	plan delivered at end-Oct	: Delivery Status	Milestones	Comments	Experi
Government confirmance Statistics d	Strengthened macroeconomic and financial statistics compilation and dissemination for decision making: compilation methodologies in line with international standards for GF	Vanuatu	1.9 Data are compiled and disseminated using appropriate statistical techniques, including to deal with data sources, and/or assessment and validation of intermediate data and statistical outputs. 1.12 Higher frequency data has been		-	- 21				- 21				Nov 6 - 17	Approcess be initiated to reconcile currency and deposits and other financial shahares sheet transactions causing data imbalances by December 2017. A reconciliation of transactions in the net investment of nonfinancial assess between various source data causing statistical discrepancies be initiated by December 2017. IBBM—60—9.8 Hefine and update the annual and quarterfy GF5 compilation process in line with GF54/2014 judiciliens and disseminate an annual data for BCG with completing the time series of the last five years [F112-F161] by December 2017. - Compile and disseminate a nanual data for BCG with completing the time series of the last five years [F112-F161] by December 2017. - Compile and disseminate consolidated general government annual data by December 2018. [RBM—60—12.1 and 12.3]	Statistical discrepancies and other potential indicators of problems in statistical outputs are investigated.	Expert
							21	. 1			21	1	. 0%			GFS for general government operations are compiled and disseminated on a annual / quarterly basis.	
	Strengthened revenue administration management and governance arrangements	Vanuatu	1.1 Reform strategy and implementation governance framework adopted and institutionalized	Review overall reforms and governance framework.	5	-	5	1	5	-	5	1	0%	Apr 2018	Successful implementation of a reform strategy and governance framework to manage reforms.	Review overall reform progress and reform governance framework.	Shrosbre
			1.2 Multi year reform implementation plan in place	Modernization project plan in place		-	-			6	6	1	100%	Aug 14-19	Modernization plan leading reforms with good project management principles in place	Modernization project established and governance framework in place	McNeill
venue ministration			1.2 Organizational arrangements enable more effective delivery of strategy and reforms	Strengthen organizational design (functional structure)	1	18	18	1	-	6	6		100%	Aug 20-25	Organizational structure in place and suitably staffed by 12/31/2017.	Vanuatu recently introduced a new function based structure under PFTAC guidance – additional TA is to refine the model	McNeill
			1.1, 1.5 Reform implementation plan adopted/mitigation of risks through a CIS	Further strengthen compliance risk management.	12	-	12	1	10	-	10	1	100%	July 10-19	Refrom Strategy in place/Risk based compliance improvement strategy institutionalized and supported by a governance framework in line with TADAT dimensions by 12/31/2017.	A reform plan has been implemented and reviewed with progress/a compliance improvement strategy and has made some progress—TA will help institutionalize the approach.	Shrosbre
Revenue Administration	Strengthened core functions evidenced by an accurate taxpayer base, taxpayer services supporting	Vanuatu	2.3 Larger proportion of taxpayers meet their filing obligations as required by law	Improve on-time filing rates over time.	1	15			-	4	4	-	100%	Aug 26 - Sept 1	On-time filing operating at improved efficiency levels in line with TADAT dimensions and showing improvements by 12/31/2017.	Progress has been made to improve on-time filing with more work required to improve internal business processes.	McNeill
	voluntary compliance, improvements in filing, payment and audit activities			On-time payment compliance and management of arrears improves over time.		15	15		-	3	3				On-time payment improvements demonstrated and in line with TADAT dimensions by 12/31/2017.	Vanuatu requested additional TA after an environmental scan showed opportunity to improve on-time payment ratios.	
				Original Plan Total Days:	65	164	229	14									
					Update	d Plan To	tal Days	:	76	129	205	14					
						Delive	ered by	Oct 31:			118	6					
					Perc	entage of	f Revise	d Plan	70%	50%	58%	43%	-1				